# NANDHA ENGINEERING COLLEGE

(An Autonomous Institution affiliated to Anna University Chennai and approved by AICTE, New Delhi) Erode - 638 052, Tamilnadu, India, Phone: 04294 – 225585



Curriculum and Syllabi

for

**B.E – Biomedical Engineering [R22]** 

### [CHOICE BASED CREDIT SYSTEM]

(This Curriculum and Syllabi are applicable to Students admitted of (2022-2026) and (2023-2027) Batches only)

**JULY 2024** 

	INSTITUTE VISION AND MISSION
VISION	• To be an Institute of excellence providing quality Engineering, Technology and Management education to meet the ever changing needs of the society
	• To provide quality education to produce ethical and competent professionals with social Responsibility
MISSION	• To excel in the thrust areas of Engineering, Technology and Entrepreneurship by solving real- world problems
	• To create a learner centric environment and improve continually to meet the changing global needs

	B.E – BIOMEDICAL ENGINEERING
VISION	• To foster academic excellence imparting knowledge in Biomedical and allied disciplines to meet the ever growing needs of the society
	• To impart quality education and develop an aptitude for professional career and continuous learning with ethics and social responsibility
MISSION	• To provide a framework for research and innovation to meet the emerging challenges through regular interaction with healthcare industry
	• To create a learner centric environment by upgrading knowledge and skills to cater the needs and challenges of the society
	The graduates of Biomedical Engineering will be
PROGRAMME	<b>PEOI: Core Competency:</b> Successful professionals with core competency and inter- disciplinary skills to satisfy the Industrial needs
EDUCATIONAL OBJECTIVES (PEO)	<b>PEO2: Research, Innovation and Entrepreneurship:</b> Capable of identifying technological requirements for the society and providing innovative ideas for real time problems
	<b>PEO3: Ethics, Human values and Life-long learning:</b> Able to demonstrate ethical practices and managerial skills through continuous learning
	The students of Biomedical Engineering will be able to
PROGRAMME SPECIFIC OUTCOMES	• Design and develop the electronic systems to offer healthcare solutions by applying the knowledge of Mathematics, Life Sciences, Engineering and Technology
(PSO)	• Apply software skills, Information and Communication Technologies (ICT) for solving the clinical problems

### PROGRAM OUTCOMES:

At the end of this programme the students will be able to

a-l	GRADUATE ATTRIBUTES	PO No.	PROGRAMME OUTCOMES
a	Engineering Knowledge	POI	Apply the knowledge of mathematics, science, engineering fundamentals, and an engineering specialization to the solution of complex engineering problems
b	Problem Analysis	PO2	Identify, formulate, review research literature, and analyze complex engineering problems reaching substantiated conclusions using first principles of mathematics, natural sciences, and engineering sciences
с	Design and Development of Solutions	PO3	Design solutions for complex engineering problems and design system components or processes that meet the specified needs with appropriate consideration for the public health and safety, and the cultural, societal, and environmental considerations
d	Investigation of Complex Problems	PO4	Use research-based knowledge and research methods including design of experiments, analysis and interpretation of data, and synthesis of the information to provide valid conclusions
e	Modern Tool Usage	PO5	Create, select, and apply appropriate techniques, resources, and modern engineering and IT tools including prediction and modeling to complex engineering activities with an understanding of the limitations
f	The Engineer and Society	PO6	Apply reasoning informed by the contextual knowledge to assess societal, health, safety, legal and cultural issues and the consequent responsibilities relevant to the professional engineering practice
g	Environment and Sustainability	PO7	Understand the impact of the professional engineering solutions in societal and environmental contexts, and demonstrate the knowledge of, and need for sustainable development
h	Ethics	PO8	Apply ethical principles and commit to professional ethics and responsibilities and norms of the engineering practice
i	Individual and Team Work	PO9	Function effectively as an individual, and as a member or leader in diverse teams, and in multidisciplinary settings
j	Communication	PO10	Communication effectively on complex engineering activities with the engineering community and with society at large, such as, being able to comprehend and write effective reports and design documentation, make effective presentations, and give and receive clear instructions
k	Project Management and Finance	POII	Demonstrate knowledge and understanding of the engineering and management principles and apply these to one's own work, as a member and leader in a team, to manage projects and in multidisciplinary environments
I	Lifelong Learning	PO12	Recognize the need for, and have the preparation and ability to engage in independent and life-long learning in the broadest context of technological change

### MAPPING OF PROGRAMME EDUCATIONAL OBJECTIVES WITH PROGRAMME OUTCOMES

A broad relation between the Programme Educational Objectives and the Outcomes is given in the following table

PROGRAMME		PROGRAMME OUTCOMES										
EDUCATIONAL OBJECTIVES	A	В	с	D	Е	F	G	н	I	J	к	L
I	3	3	2	3	2	I	I	2	I	I	3	I
2	3	3	3	3	3	I	I	I	I	I	I	2
3	3	3	3	3	3	2	2	3	I	2	2	2

### MAPPING OF PROGRAM SPECIFIC OUTCOMES WITH PROGRAMME OUTCOMES

A broad relation between the Program Specific Objectives and the outcomes is given in the following table

PROGRAM		PROGRAMME OUTCOMES										
SPECIFIC OUTCOMES	A	В	с	D	E	F	G	н	I	J	к	L
I	3	3	3	3	2	2	I	I	2	I	I	2
2	I	3	2	3	3	2	2	I	2	I	I	3

Contribution

I: Reasonable

2: Significant

3: Strong

			SEMESTER:	I					
S. No.	COURSE CODE	COURSE TITLE	CATEGORY	PRE- REQUISITE	CONTACT PERIODS	L	т	Ρ	С
١.	22MAN01	Induction Programme	MC	-	-	-	-	-	-
THEOF	RY		I						
2.	22EYA01	Professional Communication – I	HSMC	-	4	2	0	2	3
3.	22MYB01	Calculus and Linear Algebra*	BSC	-	4	3	I	0	4
4.	22CYB01	Introduction to Biochemistry	BSC	-	3	3	0	0	3
5.	22CSC01	Problem Solving and C Programming	ESC	-	3	3	0	0	3
6.	22ECC02	Basics of Electrical and Instrumentation Engineering	ESC	-	3	3	0	0	3
7.	22GYA01	தமிழர் மரபு / Heritage of Tamils *	HSMC	-	I	I	0	0	I
PRACI	TICAL								
8.	22GEP01	Engineering Practices Laboratory	ESC	-	4	0	0	4	2
9.	22CSP01	Problem Solving and C Programming Laboratory	ESC	-	4	0	0	4	2
10.	22CYP01	Chemistry Laboratory*	BSC	-	2	0	0	2	I
MAND		ON CREDIT COURSE	S						
11.	22MAN02	Soft/Analytical Skills – I	MC	-	3	I	0	2	0
12.	22MAN03	Yoga – I*	MC	-	I	0	0	Ι	0
			1	TOTAL	32	16	I	15	22

Mol

\*Ratified by Eleventh Academic Council

			SEMESTER:	I						
S. No.	COURSE CODE	COURSE TITLE	CATEGORY	PRE- REQUISITE	CONTACT PERIODS	L	т	P	с	
THEC	ORY					<u> </u>		I		
١.	22EYA02	Professional Communication- II	HSMC	22EYA01	4	2	0	2	3	
2.	22MYB04	Transforms and Partial Differential Equations*	BSC	-	4	3	I	0	4	
3.	22PYB03	Solid State Physics	BSC	-	3	3	0	0	3	
4.	22CSC02	Data Structures using C*	ESC	22CSC01	3	3	0	0	3	
5.	22ECC04	Electronic Devices and Circuits (Theory + Lab)	ESC	-	5	3	0	2	4	
6.	22GYA02	தமிழரும் தொழில்நுட்பமும் / Tamils and Technology *	HSMC	-	I	I	0	0	I	
PRAC	CTICAL	1	1				L		<u> </u>	
7.	22CSP02	Data Structures Laboratory*	ESC	22CSP01	4	0	0	4	2	
8.	22PYP01	Physics Laboratory*	BSC	-	2	0	0	2	I	
9.	22MEP01	Engineering Graphics Laboratory	ESC	-	4	0	0	4	2	
MANDATORY NON CREDIT COURSES										
10.	22MAN04	Soft/Analytical Skills – II	MC	22MAN02	3	Ι	0	2	0	
11.	22MAN05	Yoga – II*	MC	-	I	0	0	I	0	
	1		1	TOTAL	34	16	I	17	23	

Moli

\*Ratified by Eleventh Academic Council

		5	SEMESTER: III						
S. No.	COURSE CODE	COURSE TITLE	CATEGORY	PRE- REQUISITE	CONTACT PERIODS	L	т	Ρ	с
THE	ORY		1			1			
١.	22MYB06	Probability and Random Processes	BSC	-	4	3	I	0	4
2.	22BMC01	Analog and Digital Electronics	PCC	22ECC04	3	3	0	0	3
3.	22BMC02	Anatomy and Human Physiology (Theory + Lab)	PCC	-	5	3	0	2	4
4.	22BMC03	Sensors and Measurements	PCC	22ECC02	3	3	0	0	3
5.	22ECC06	Signals and Systems	PCC	22MYB01, 22MYB04	3	3	0	0	3
6.	22CYB06	Environmental Science and Sustainability	BSC	-	3	3	0	0	3
PRA	CTICAL								
7.	22BMP01	Analog and Digital Electronics Laboratory	PCC	-	4	0	0	4	2
8.	22BMP02	Sensors and Measurements Laboratory	PCC	-	4	0	0	4	2
Man	datory Non Cr	edit Courses							
9.	22MAN07#/ 22MAN07R##	Soft / Analytical Skills – III	MC	-	3	I	0	2	0
10.	22MAN09	Indian Constitution	MC	-	I	I	0	0	0
	·	·	·	TOTAL	33	20	Ι	12	24

U.O.

# Applicable for (2022-2026)Batch only ## Applicable for (2023-2027)Batch only

			SEMESTER: IN	/							
S. NO.	COURSE CODE	COURSE TITLE	CATEGORY	PRE- REQUISITE	CONTACT PERIODS	L	т	Р	с		
THE	ORY		I	L	I						
١.	22ITC06	Java Programming	ESC	-	3	3	0	0	3		
2.	22MEC13	Engineering Mechanics for Biomedical Engineers	PCC	-	3	3	0	0	3		
3.	22BMC04	Biomedical Instrumentation	PCC	22BMC03	3	3	0	0	3		
4.	22BMC05	Biosignal Processing	PCC	22ECC06	3	3	0	0	3		
5.	22BMC06	Biocontrol System	PCC	-	3	3	0	0	3		
6.	22BMC07	Biomaterials and Artificial Organs	PCC	22BMC02	3	3	0	0	3		
PRA	CTICAL										
7.	22ITP04	Java Programming Laboratory	ESC	-	4	0	0	4	2		
8.	22BMP03	Biosignal Processing Laboratory	PCC	-	4	0	0	4	2		
9.	22BMP04	Biomedical Instrumentation Laboratory	PCC	-	4	0	0	4	2		
Man	Mandatory Non Credit Courses										
10.	22MAN08#/ 22MAN08R##	Soft/Analytical Skills – IV	MC	-	3	I	0	2	0		
11.	22GED01	Personality and Character Development	EEC	-	0	0	0	I	0		
				TOTAL	33	19	0	15	24		

MOR

# Applicable for (2022-2026)Batch only ## Applicable for (2023-2027)Batch only

			SEMESTER:	v					
S. NO.	COURSE CODE	COURSE TITLE	CATEGORY	PRE- REQUISITE	CONTACT PERIODS	L	т	Ρ	с
THEO	RY								
١.	22BMC08	Microprocessors and Microcontrollers Interfacing	PCC	22BMC01	3	3	0	0	3
2.	22BMC09	Radiology Equipment	PCC	-	3	3	0	0	3
3.	22BMC10	Diagnostic and Therapeutic Equipment	PCC	22BMC04	3	3	0	0	3
4.	EI	Elective(PEC)	PEC	-	3	3	0	0	3
5.	E2	Elective(OEC/PEC)	OEC/PEC	-	3	3	0	0	3
6.	E3	Elective(PEC)	PEC	-	3	3	0	0	3
PRAC	TICAL								
7.	22BMP05	Microprocessors and Microcontrollers Interfacing Laboratory	PCC	-	4	0	0	4	2
8.	22BMP06	Diagnostic and Therapeutic Equipment Laboratory	PCC	22BMP04	4	0	0	4	2
Mand	atory Non C	redit Courses							
9.	22MAN10R	Communication and Quantitative Reasoning <sup>*</sup>	MC	-	3	I	0	2	0
				TOTAL	30	19	0	11	22

Mol

\*Ratified by Twelfth Academic Council

			SEMESTER:	VI					
S. NO.	COURSE CODE	COURSE TITLE	CATEGORY	PRE- REQUISITE	CONTACT PERIODS	L	т	Ρ	С
THEO	RY								
١.	22BMC11	Fundamentals of Healthcare Analytics	PCC	-	3	3	0	0	3
2.	22BMC12	Medical Image Processing	PCC	-	3	3	0	0	3
3.	E4	Elective(OEC)	OEC	-	3	3	0	0	3
4.	E5	Elective(PEC)	PEC	-	3	3	0	0	3
5.	E6	Elective(PEC)	PEC	-	3	3	0	0	3
6.	E7	Elective(OEC/PEC)	OEC/PEC	-	3	3	0	0	3
PRAC	TICAL						1	1	
7.	22BMP07	Medical Image Processing Laboratory	PCC	-	4	0	0	4	2
				TOTAL	26	19	0	7	20

U. O.

			SEMESTER:	/11					
S. NO.	COURSE CODE	COURSE TITLE	CATEGORY	PRE- REQUISITE	CONTACT PERIODS	L	т	Ρ	С
THEO	RY		I		L				
١.	22GEA01	Universal Human Values	HSMC	-	2	2	0	0	2
2.	EMI	Elective (Management)	HSMC	-	3	3	0	0	3
3.	E8	Elective(PEC)	PEC	-	3	3	0	0	3
4.	E9	Elective(PEC)	PEC	-	3	3	0	0	3
5.	EIO	Elective(OEC)	OEC	-	3	3	0	0	3
PRAC	CTICAL		I				1		1
6.	22GED02	Internship / Industrial Training	EEC	-	2	0	0	0	2
				TOTAL	16	14	0	0	16

	SEMESTER: VIII												
S. NO.	COURSE CODE	COURSE TITLE	CATEGORY	PRE- REQUISITE	CONTACT PERIODS	L	т	Ρ	с				
PRAC	CTICAL							•					
١.	22BMD01	Project Work	EEC	-	20	0	0	20	10				
				TOTAL	20	0	0	20	10				

U.O.

### **B.E. BIOMEDICAL ENGINEERING**

### **REGULATIONS – 2022**

## CHOICE BASED CREDIT SYSTEM

(A)	HSMC, BS	C, ESC and MC Course	S						
a	) Humanitie	s Science including Mar	nagement Cou	rses (HSMC)					
S. No.	COURSE CODE	COURSE TITLE	CATEGORY	PRE- REQUISITE	CONTACT PERIODS	L	Т	Ρ	С
١.	22EYA01	Professional Communication – I	HSMC	-	4	2	0	2	3
2.	22GYA01	தமிழர் மரபு / Heritage of Tamils	HSMC	-	I	Ι	0	0	Ι
3.	22EYA02	Professional Communication- II	HSMC	22EYA01	4	2	0	2	3
4.	22GYA02	தமிழரும் தொழில்நுட்பமும் / Tamils and Technology	HSMC	-	I	I	0	0	I
5.	22GEA01	Universal Human Values	HSMC	-	2	2	0	0	2
6.	EMI	Elective(Management)	HSMC	-	3	3	0	0	3

b)	Basic Scienc	e Courses (BSC)							
S. No.	COURSE CODE	COURSE TITLE	CATEGORY	PRE- REQUISITE	CONTACT PERIODS	L	Т	Р	С
١.	22MYB01	Calculus and Linear Algebra	BSC	-	4	3	I	0	4
2.	22CYB01	Introduction to Biochemistry	BSC	-	3	3	0	0	3
3.	22CYP01	Chemistry Laboratory	BSC	-	2	0	0	2	I
4.	22MYB04	Transforms and Partial Differential Equations	BSC	-	4	3	I	0	4
5.	22PYB03	Solid State Physics	BSC	-	3	3	0	0	3
6.	22PYP01	Physics Laboratory	BSC	-	2	0	0	2	I
7.	22MYB06	Probability and Random Processes	BSC	-	4	3	I	0	4
8.	22CYB06	Environmental Science and Sustainability	BSC	-	3	3	0	0	3

c)	Engineering	Science Courses (ESC)	)						
S. No.	COURSE CODE	COURSE TITLE	CATEGORY	PRE- REQUISITE	CONTACT PERIODS	L	Т	Ρ	С
١.	22CSC01	Problem Solving and C Programming	ESC	-	3	3	0	0	3
2.	22ECC02	Basics of Electrical and Instrumentation Engineering	ESC	-	3	3	0	0	3
3.	22GEP01	Engineering Practices Laboratory	ESC	-	4	0	0	4	2
4.	22CSP01	Problem Solving and C Programming Laboratory	ESC	-	4	0	0	4	2
5.	22CSC02	Data Structures using C	ESC	22CSC01	3	3	0	0	3
6.	22ECC04	Electronic Devices and Circuits (Theory + Lab)	ESC	-	5	3	0	2	4
7.	22CSP02	Data Structures Laboratory	ESC	22CSP01	4	0	0	4	2
8.	22MEP01	Engineering Graphics Laboratory	ESC	-	4	0	0	4	2
9.	22ITC06	Java Programming	ESC	-	3	3	0	0	3
10.	22ITP04	Java Programming Laboratory	ESC	-	4	0	0	4	2

d)	Mandatory	Courses (MC)							
S. No.	COURSE CODE	COURSE TITLE	CATEGORY	PRE- REQUISITE	CONTACT PERIODS	L	Т	Ρ	С
١.	22MAN01	Induction Programme	MC	-	0	0	0	0	0
2.	22MAN02	Soft /Analytical Skills - I	MC	-	3	I	0	2	0
3.	22MAN03	Yoga - I	MC	-	I	0	0	Ι	0
4.	22MAN04	Soft /Analytical Skills - II	MC	-	3	I	0	2	0
5.	22MAN05	Yoga - II	MC	-	Ι	0	0	Ι	0
6.	22MAN07#/ 22MAN07R##	Soft / Analytical Skills - III	MC	-	3	I	0	2	0
7.	22MAN09	Indian Constitution	MC	-	I	I	0	0	0
8.	22MAN08#/ 22MAN08R##	Soft/Analytical Skills - IV	MC	-	3	I	0	2	0
9.	22MANIOR	Communication and Quantitative Reasoning	MC	-	3	I	0	2	0

(B) P	rogramme <b>(</b>	Core Courses (PCC)							
S. No.	COURSE CODE	COURSE TITLE	CATEGORY	PRE-REQUISITE	CONTACT PERIODS	L	Т	Ρ	С
١.	22BMC01	Analog and Digital Electronics	PCC	22ECC04	3	3	0	0	3
2.	22BMC02	Anatomy and Human Physiology (Theory + Lab)	PCC	-	5	3	0	2	4
3.	22BMC03	Sensors and Measurements	PCC	22ECC02	3	3	0	0	3
4.	22ECC06	Signals and Systems	PCC	22MYB01, 22MYB04	3	3	0	0	3
5.	22BMP01	Analog and Digital Electronics Laboratory	PCC	-	4	0	0	4	2
6.	22BMP02	Sensors and Measurements Laboratory	PCC	-	4	0	0	4	2
7.	22MEC13	Engineering Mechanics for Biomedical Engineers	PCC	-	3	3	0	0	3

# Applicable for (2022-2026)Batch only ## Applicable for (2023-2027)Batch only

8.	22BMC04	Biomedical Instrumentation	PCC	22BMC03	3	3	0	0	3
9.	22BMC05	Biosignal Processing	PCC	22ECC06	3	3	0	0	3
10.	22BMC06	Biocontrol System	PCC	-	3	3	0	0	3
11.	22BMC07	Biomaterials and Artificial Organs	PCC	22BMC02	3	3	0	0	3
12.	22BMP03	Biosignal Processing Laboratory	PCC	-	4	0	0	4	2
13.	22BMP04	Biomedical Instrumentation Laboratory	PCC	-	4	0	0	4	2
14.	22BMC08	Microprocessors and Microcontrollers Interfacing	PCC	22BMC01	3	3	0	0	3
15.	22BMC09	Radiology Equipment	PCC	-	3	3	0	0	3
16.	22BMC10	Diagnostic and Therapeutic Equipment	PCC	22BMC04	3	3	0	0	3
17.	22BMP05	Microprocessors and Microcontrollers Interfacing Laboratory	PCC	-	4	0	0	4	2
18.	22BMP06	Diagnostic and Therapeutic Equipment Laboratory	PCC	22BMP04	4	0	0	4	2
19.	22BMC11	Fundamentals of Healthcare Analytics	PCC	-	3	3	0	0	3
20.	22BMC12	Medical Image Processing	PCC	-	3	3	0	0	3
21.	22BMP07	Medical Image Processing Laboratory	PCC	-	4	0	0	4	2

(C) E	(C) Employability Enhancement Courses (EEC)										
S. No.	COURSE CODE	COURSE TITLE	CATEGORY	PREREQUISITE	CONTACT PERIODS	L	Т	Ρ	С		
Ι.	22GED01	Personality and Character Development	EEC	-	0	0	0	Ι	0		

2.	22GED02	Internship / Industrial Training	EEC	-	2	0	0	0	2
3.	22BMD01	Project Work	EEC	-	20	0	0	20	10

. ,		Elective Courses (PEC)	1	1		1	1		1
S. No.	COURSE CODE	COURSE TITLE	CATEGORY	PRE-REQUISITE	CONTACT PERIODS	L	т	Ρ	С
		Vertical 0 - 1	Fechnology ir	n Biomedicine					
١.	22BMX01	Cell Biology	PEC	-	3	3	0	0	3
2.	22BMX02	Genetic Engineering	PEC	-	3	3	0	0	3
3.	22BMX03	Genomics	PEC	-	3	3	0	0	3
4.	22BMX04	Cancer Biology	PEC	-	3	3	0	0	3
5.	22BMX05	Principles of Tissue Engineering	PEC	-	3	3	0	0	3
6.	22BMX06	Neuroscience	PEC	-	3	3	0	0	3
7.	22BMX07	Nuclear Medicine	PEC	-	3	3	0	0	3
8.	22BMX08	Radiotherapy and Its Application	PEC	-	3	3	0	0	3
		Vertical I	- Wearable	Technology					
١.	22BMX11	Communication Systems	PEC	-	3	3	0	0	3
2.	22BMX12	Medical Optics	PEC	-	3	3	0	0	3
3.	22BMX13	Body Area Networks	PEC	-	3	3	0	0	3
4.	22BMX14	Medical Wearable Devices	PEC	-	3	3	0	0	3
5.	22BMX15	Telemedicine and Medical IoT	PEC	-	3	3	0	0	3
6.	22BMX16	Medical Informatics	PEC	-	3	3	0	0	3
7.	22BMX17	Medical Textiles	PEC	-	3	3	0	0	3
8.	22BMX18	Virtual Reality	PEC	-	3	3	0	0	3
		Vertical 2 – Art	ificial Intellig	ence in Medicin	e				
١.	22BMX21	Soft Computing	PEC	-	3	3	0	0	3
2.	22BMX22	Pattern Recognition Techniques and Its Applications	PEC	-	3	3	0	0	3

3.	22BMX23	Machine Learning for Healthcare	PEC	-	3	3	0	0	3
4.	22BMX24	Artificial Intelligence in Healthcare	PEC	-	3	3	0	0	3
5.	22BMX25	Deep Learning Techniques	PEC	-	3	3	0	0	3
6.	22BMX26	Machine Vision	PEC	-	3	3	0	0	3
7.	22BMX27	Biometric System	PEC	-	3	3	0	0	3
8.	22BMX28	Brain Computer Interface and Applications	PEC	-	3	3	0	0	3
		Verti	ical 3 – Mech	anics					
١.	22BMX31	Biomechanics	PEC	-	3	3	0	0	3
2.	22BMX32	Ergonomics	PEC	-	3	3	0	0	3
3.	22BMX33	Finite Element Analysis	PEC	-	3	3	0	0	3
4.	22BMX34	Physiological Modelling	PEC	-	3	3	0	0	3
5.	22BMX35	Cardiovascular Engineering	PEC	-	3	3	0	0	3
6.	22BMX36	Rehabilitation Engineering	PEC	-	3	3	0	0	3
7.	22BMX37	Prosthetic and Orthotic Devices	PEC	-	3	3	0	0	3
8.	22BMX38	Haptics	PEC	-	3	3	0	0	3
		Vertical 4 - M	lanagement	in Healthcare					
Ι.	22BMX41	Hospital Planning, Organization and Management	PEC	-	3	3	0	0	3
2.	22BMX42	Hospital Architecture	PEC	-	3	3	0	0	3
3.	22BMX43	Finance Management in Hospitals	PEC	-	3	3	0	0	3
4.	22BMX44	Human Resources Management in Hospital	PEC	-	3	3	0	0	3
5.	22BMX45	Health Policy and Equipment Management	PEC	-	3	3	0	0	3
6.	22BMX46	Hospital Waste Management	PEC	-	3	3	0	0	3
7.	22BMX47	Patient Safety and Standards	PEC	-	3	3	0	0	3
8.	22BMX48	Medical Device Regulations	PEC	-	3	3	0	0	3

		Vertical 5 - N	1odern Healt	hcare Devices					
١.	22BMX51	Bio-MEMS Technology	PEC	-	3	3	0	0	3
2.	22BMX52	Nanotechnology in Medicine	PEC	-	3	3	0	0	3
3.	22BMX53	Robotics in Healthcare	PEC	-	3	3	0	0	3
4.	22BMX54	Advanced Healthcare System Design	PEC	-	3	3	0	0	3
5.	22BMX55	Critical Care Equipment	PEC	-	3	3	0	0	3
6.	22BMX56	Human Assist Devices	PEC	-	3	3	0	0	3
7.	22BMX57	Ambulatory Services	PEC	-	3	3	0	0	3
8.	22BMX58	Home Medicare Technology	PEC	-	3	3	0	0	3

(E) M	(E) Management Electives												
S. No.	COURSE CODE	COURSE TITLE	CATEGORY	PRE-REQUISITE	CONTACT PERIODS	L	Т	Ρ	С				
١.	22GEA02	Principles of Management	HSMC	-	3	3	0	0	3				
2.	22GEA03	Total Quality Management	HSMC	-	3	3	0	0	3				
3.	22GEA04	Professional Ethics	HSMC	-	3	3	0	0	3				

(F) O	pen Elective	Courses (OEC)							
S. No.	COURSE CODE	COURSE TITLE	CATEGORY	PRE-REQUISITE	CONTACT PERIODS	L	Т	Ρ	С
١.	22BMZ01	Cellular Biology	OEC	-	3	3	0	0	3
2.	22BMZ02	Biomedical Photonics and Laser Applications	OEC	-	3	3	0	0	3
3.	22BMZ03	Wearable Sensor Technologies	OEC	-	3	3	0	0	3
4.	22BMZ04	Home Healthcare Systems	OEC	-	3	3	0	0	3

(G) M	(G) Minor Degree Courses													
S. No.	COURSE CODE	COURSE TITLE	L	Т	Ρ	С								
		Heal	thcare Techr	nology										
١.	22BMM01	Introduction to Biomedical Engineering	OEC	-	3	3	0	0	3					
2.	22BMM02	Bio Physics	OEC	-	3	3	0	0	3					

3.	22BMM03	Biomedical Sensors	OEC	-	3	3	0	0	3
4.	22BMM04	Analytical Instrumentation	OEC	-	3	3	0	0	3
5.	22BMM05	Radiation and Nuclear Medicine	OEC	-	3	3	0	0	3
6.	22BMM06	Radiological Imaging Techniques	OEC	-	3	3	0	0	3
7.	22BMM07	ICU and Operation Theatre Equipment	OEC	-	3	3	0	0	3
8.	22BMM08	Biomaterials and Artificial Organs	OEC	-	3	3	0	0	3

### SUMMARY

			В	.E – BI	OMED	OICAL	ENGI	NEERI	NG		
S.	SUBJECT		CF	REDIT	S AS P	ER SE	MEST	ER		TOTAL	PERCENTAGE
No.	AREA	I	П	111	IV	V	VI	VII	VIII	CREDITS	(%)
١.	НЅМС	4	4	-	-	-	-	5	-	13	8.1
2.	BSC	8	8	7	-	-	-	-	-	23	14.3
3.	ESC	10	11	-	5	-	-	-	-	26	16.1
4.	PCC	-	-	17	19	13	8	-	-	57	35.4
5.	PEC	-	I	-	-	9	9	6	-	24	14.9
6.	OEC	-	-	-	-	-	3	3	-	6	3.7
7.	EEC	-	-	-	-	-	-	2	10	12	7.5
-	REDITS TOTAL	22	23	24	24	22	20	16	10	161	100

Mari

	22EYA01 - PROFESSIONAL COMM (Common to All Branc		I			
			L	Т	Ρ	С
			2	0	2	3
PRE-REQUISITE : N	IL					
Course Objectives:	• To build essential English skills to a	•	ges of (	commu	unicatio	on
•	To enhance communication employ	oying LSRVV skills		• • •		
	<b>0</b>	Cognitive	we	ightag	ge of C	JOs

The Stu	<b>Course Outcomes</b> dent will be able to	Cognitive Level	Weightage of COs in End Semester Examination
СОІ	Communicate effectively in various work environments.	R	20%
CO2	Involve in diverse discourse forms utilizing LSRW Skills.	U	20%
CO3	Participate actively in communication activities that enhance the creative skill.	U	20%
CO4	Associate with the target audience and contexts using varied types of communication.	Ар	20%
CO5	Convey the ideas distinctly both in verbal and non- verbal communication in work culture.	U	20%

### **UNIT I -INTRODUCTORY SKILLS**

**Grammar** – Parts of Speech – Verb (Auxiliaries – Primary & Modal, Main Verb) -**Listening** – Listening to Short Conversations or Monologues - Listening to Experiences – Listening to Descriptions- **Speaking** – Introducing Oneself – Exchanging Personal information - Talking about food and culture – **Reading** – Reading for Interrogation – Reading Newspaper, Advertisements and Interpreting - **Writing** – Seeking Permission for Industrial Visit & In-plant Training

### UNIT II – LANGUAGE ACUMEN

**Grammar** – Word Formation – Tenses (Present Tense) – Synonyms & Antonyms - **Listening** – Listening to Announcements – Listening to Interviews - Listening and Note-taking - **Speaking** – Talking aboutHolidays & Vacations – Narrating Unforgettable Anecdotes - **Reading** – Skimming – Scanning (Short Textsand Longer Passages) – Critical Reading - **Writing** – Instruction – Process Description

### **UNIT III – COMMUNICATION ROOTERS**

**Grammar**– Cause and Effect – Tenses (Past Tense) – Discourse Markers - **Listening** – Listening to Telephonic Conversations – Listening to Podcasts - **Speaking** – Talking about neoteric Technologies – Eliciting information to fill a form - **Reading** –Book Reading(Motivational) - Practicing Speed Reading (reading newspaper reports & biographies) - **Writing** – Checklist – Circular, Agenda & Minutes of the Meeting

### UNIT IV - DISCOURSE FORTE

**Grammar** – Tenses (Future Tense) –Yes/No & WH type questions – Negatives - **Listening** – Listening to TED/ Ink talks -**Speaking** – Participating in Short Conversations - **Reading** – Reading Comprehension (Multiple Choice / Short / Open Ended Questions) - **Writing** - E-Mail Writing

(6+6)

- (6+6)
- (6+6)

(6+6)

### **UNIT V - LINGUISTIC COMPETENCIES**

Grammar – Articles – Homophones & Homonyms – Single line Definition – Phrasal Verb - Listening –

Intensive listening to fill in the gapped text - **Speaking** –Expressing opinions through Situations & Role play - **Reading** – Cloze Texts - **Writing** – Paragraph Writing

### LIST OF SKILLS ASSESSED IN THE LABORATORY

- I. Grammar
- 2. Listening Skills
- 3. Speaking Skills
- 4. Reading Skills

### 5. Writing Skills

### **TOTAL (L:30 , P:30) = 60 PERIODS**

(6+6)

### TEXT BOOK:

I. Shoba K N., Deepa Mary Francis. English for Engineers and Technologists. Volume 1, 3rd Edition, Orient Blackswan Pvt. Ltd, Telangana, 2022.

### **REFERENCES:**

1. Koneru, Aruna. English Language Skills. Tata McGraw Hill Education (India) Private Limited, Chennai, 2006.

2. Hewings, M. Advanced English Grammar. Cambridge University Press, Chennai, 2000.

3. Jack C Richards, Jonathan Hull and Susan Proctor. *Interchange*. Cambridge University Press, New Delhi, 2015 (Reprint 2021).

### WEB REFERENCE:

I. https://youtu.be/f0uqUzEf3A8?si=vyzu5KGlfbu35\_IQ

				M	lapping	g of CC	<b>)</b> s with	POs /	<b>PSO</b> s					
						PC	Ds						PS	Os
COs	I	2	3	4	5	6	7	8	9	10	11	12	I	2
I									2	3				
2									2	3				
3									2	3				
4									2	3				
5									2	3				
CO (W.A)									2	3				



	2	22MYB01-CALCULUS AND LIN (Common to All Brance)	_	RA			
				L	Т	Ρ	С
				3	I	0	4
PRE-R	EQUISITE : 1						
Course	e Objectives:	<ul> <li>To understand the mathematical of in real time problems.</li> </ul>	concepts of matrice	s and	analyti	cal geo	ometry
	<b>,</b>	<ul> <li>To formulate differential and inter and engineering systems</li> </ul>	gral equations to r	nodel	physic	al, bio	logical,
The Stu	<b>C</b> dent will be able	<b>Course Outcomes</b> to	Cognitive Level	in	eighta End S Exam	emes	ter
соі		oncepts of matrix theory for find omplex problems efficiently.	Ap		2	.0%	
CO2	/	e geometric configurations and by using Analytical geometry.	An		2	.0%	
CO3		partial derivatives which involve heat oblems modeled by the heat equation.	Ap		2	.0%	
CO4	the differentian heat conduct theory.	erential and integral techniques to solve al equations and multiple integrals in tion, fluid mechanics and potential	Ар		4	0%	
CO5		the importance of matrix theory, ometry and integral methods using tools.	Ар	Int	ternal /	Assessi	ment

### UNIT I – MATRICES

Characteristic Equation-Eigen values and Eigen vectors of a matrix- Cayley Hamilton Theorem (excluding

proof) and its applications-Quadratic Form-Reduction of a Quadratic form to canonical form by orthogonal transformation.

### **UNIT II – ANALYTICAL GEOMETRY OF THREE DIMENSIONS**

Equation of plane–Angle between two planes–Equation of straight lines-Coplanar lines–Equation of sphere –Orthogonal spheres.

# UNIT III - GEOMETRICAL APPLICATIONS OF DIFFERENTIAL CALCULUS

Curvature–Curvature in Cartesian co-ordinates-Centre and Radius of curvature-Circle of curvature-Evolutes and Involutes.

### **UNIT IV - FUNCTIONS OF SEVERAL VARIABLES**

Partial derivatives-Euler's theorem on homogeneous function-Jacobian-Maxima and Minima of functions of Two variables-Constrained Maxima and Minima by Lagrange's multiplier method.

(9+3)

(9+3)

(9+3)

(9+3)

### **UNIT V - MULTIPLE INTEGRALS**

Double integration in Cartesian Co-ordinates-Change of order of integration-Area as double integral-Triple Integration in Cartesian Co-ordinates-Volume as triple integrals.

### TOTAL(L:45+T:15) :60PERIODS

### LIST OF PROGRAMS USING MATLAB (Assignment/Online Test):

- I. Introduction to MATLAB
- 2. Matrix operations-Addition, Multiplication, Transpose and Inverse
- 3. Characteristic equation of a Matrix
- 4. Eigen values and Eigen vectors of Higher order Matrices.
- 5. Curve Tracing
- 6. Determining Maxima and Minima of a function of one variable.
- 7. Determining Maxima and Minima of a function of two variables.
- 8. Evaluating double integrals
- 9. Evaluating triple integrals
- 10. Finding area between two curves.

### TEXT BOOKS:

- 1. Grewal, B.S., "Higher Engineering Mathematics", Khanna publications, 42<sup>nd</sup> Edition, 2012.
- 2. ErwinKreyszig, "Advanced Engineering mathematics", JohnWiley & Sons, 9th Edition, 2013.
- 3. Veerarajan, T., "Engineering Mathematics of semester I & II", TataMcGrawHill, 3rdEdition, 2016.

### **REFERENCES:**

- 1. Bali, N.P. , Manish Goyal, "A Textbook of Engineering Mathematics-Sem-II", Laxmi Publications, 6th Edition, 2014.
- 2. Kandasamy, P., Thilagavathy, K., Gunavathy, K., "Engineering Mathematics for first year", Scand & Co Ltd, 9th Revised Edition, 2013.
- 3. GlynJames, "Advanced Engineering Mathematics", Wiley India, 7th Edition, 2007.

				Μ	apping	g of CC	<b>)</b> s with	POs /	<b>PSO</b> s					
						PC	Ds						PSOs	
COs	I	2	3	4	5	6	7	8	9	10	11	12	I	2
I	3												Ι	
2		2											Ι	
3		2											I	
4	3												I	
5	3				2				3			2	I	
CO (W.A)	3	2			2				3			2	I	

M. Y

\*Approved by Eleventh Academic Council

		22CYB01 – INTRODUCTION TO E (For BME Branch Onl					
		``````````````````````````````````````		L	Т	Ρ	С
				3	0	0	3
PRE-R		IIL					
Cours	se Objectives:	<ul> <li>To make the students conversant v feed water techniques, energy s</li> <li>To recognize the basic concepts of properties of carbohydrates, lipids</li> </ul>	storage devices. f biotechnology, str		, al and t		
The Stu	<b>C</b> Ident will be able	ourse Outcomes to	Cognitive Level	in	End S	ge of C emest inatior	ter
СОІ		es of hardness in water and its removal er treatment techniques.	An		2	0%	
CO2	-	renewable energy sources like nuclear, rgy and also on storage devices.	E		2	0%	
CO3	Interpret the lipids and fatty	various properties of carbohydrates, acids.	Ap		2	0%	
CO4		actors affecting enzymatic activity by rs and inhibitors.	An		2	0%	
CO5	Predict the potential of an	nature, oxidation and reduction electrode.	An		2	0%	

### **UNIT I - WATER TECHNOLOGY AND NANO MATERIALS**

Municipal water treatment - disinfection methods (UV, ozonation, chlorination) - desalination of brackish water - reverse osmosis - boiler troubles (scale, sludge, priming, foaming and caustic embrittlement) - treatment of boiler feed water - internal treatment (carbonate, phosphate and calgon conditioning) - external treatment - demineralization process. Nano materials - synthesis (laser ablation, and chemical vapour deposition method), properties and applications of nanomaterials in medicine, energy, electronics and catalysis.

### **UNIT II - ENERGY SOURCES AND STORAGE DEVICES**

Nuclear energy - nuclear fission - nuclear fusion - light water nuclear power plants - breeder reactor - solar energy conversion - solar cells - solar water heater - wind energy - batteries - types of batteries - lead acid storage battery –lithium - ion battery, Electric vehicles - working principles.

### UNIT III - CARBOHYDRATES AND LIPIDS

Carbohydrate - classification of carbohydrates - monosaccharides - Structure: trioses - properties of monosaccharides. Disaccharides - Structure: sucrose. Oligosaccharides - Raffinose - Polysaccharides - starch.

Lipids - Classification of lipids - simple - complex - derived lipids - Nomenclature of fatty acids - physical

(9)

(9)

(9)

and chemical properties of fat.

### UNIT IV – ENZYMOLOGY

Enzymes - Classifications of enzymes - Kinetics of Enzymes - Michaelis - Menten equation - Factors affecting enzymatic activity - temperature - pH - concentration of substrate - Enzyme concentration - product concentration - activators - Enzyme inhibitors - reversible inhibitors - competitive - non competitive - irreversible inhibitors - active site directed irreversible inhibitors - Suicide inhibitors - Difference between reversible and irreversible inhibitors.

### **UNIT V - BIOTECHNOLOGY AND ELECTROCHEMISTRY**

(9)

(9)

Biotechnology - Importance - types - applications. Electrochemistry - Electrode potential - Nernst equation - derivation and problems - reference electrodes - standard hydrogen electrode -calomel electrode - potentiometric titrations (redox) - conductometric titrations (acid-base).

### TOTAL (L:45) : 45 PERIODS

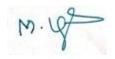
### TEXT BOOKS:

- 1. Dr.Ravikrishnan A., "Engineering Chemistry I & Engineering Chemistry II", 13th Edition, Sri Krishna Hitech Publishing Company Pvt. Ltd., Chennai, 2020.
- 2. Lehninger A L., Nelson D L and Cox M M., "Principles of Biochemistry", 4th Edition, Freeman Publishers, New York, 2017.

### **REFERENCES**:

- I. Jain P C. and Monica Jain, "Engineering Chemistry", Volume I and II, 15th Edition, Dhanpat Rai Publishing Company, New Delhi 2018.
- 2. Keith Wilson and John Walker, "Practical Bio Chemistry Principles & Techniques", Oxford University Press, 2018.
- 3. Donald Voet and Judith G. Voet, "Biochemistry", 3rd Edition, Wiley, John & Sons, 2019.

	Mapping of COs with POs / PSOs													
COs						PO	S						PSOs	
COS	I	2	3	4	5	6	7	8	9	10	11	12	I	2
I	3		2						2					
2		2							2					
3		2							2				I	
4			2				2						Ι	
5						2	2					2	I	
CO (W.A)	3	2	2			2	2		2			2	I	



### 22CSC01 - PROBLEM SOLVING AND C PROGRAMMING (Common to All Branches) L т Ρ С 3 0 0 3 **PRE-REQUISITE : NIL** To equip students with the essential skills and knowledge to solve **Course Objective:** computational problems using the C programming language. Weightage of COs in **Course Outcomes** Cognitive **End Semester** The student will be able to Level Examination Apply basic syntax and semantics of C language to COI 20% Ap write clear and structured code. Make use of both conditional statements and iterative CO2 Ap 20% control structures for developing applications. Apply knowledge of arrays and strings to solve CO3 Ар 20% computational problems. Identify modular solutions that integrate problem-CO4 solving techniques to solve complex computational 20% An problems. CO5 Analyze the performance implications using pointers An 20% and to manage file operations efficiently.

### **UNIT I -PROBLEM SOLVING AND C PROGRAMMING BASICS**

(9)

(9)

(9)

(9)

(9)

**General Problem Solving:** Algorithms, Flowcharts and Pseudo-codes, implementation of algorithms **Basics of C Programming**: Introduction to C - Structure of C program - Programming Rules – Compilation – Errors - C Declarations: Tokens - keywords - identifiers - constants - data types - variable declaration and initialization - type conversion - constant and volatile variables - operators and expressions.

### **UNIT II - DECISION CONTROL STATEMENTS**

Managing Input and Output operations, Decision Control Statements: Decision control statements, Selection/conditional branching Statements: if, if-else, nested if statements. Basic loop Structures/Iterative statements: while loop, for loop, selecting appropriate loop. Nested loops break and continue statements.

### UNIT III - ARRAYS AND STRINGS

Introduction to Array - Definition - Array initialization - Characteristics - One Dimensional Array - Array operations -Two dimensional arrays -Strings and String handling functions.

### **UNIT IV - FUNCTIONS**

Functions: Basics - definition - Elements of User defined Functions - return statement, Function types, Parameter Passing Techniques, Function returning more values - Passing Array to Functions - Recursion - Storage classes.

### **UNIT V - POINTERS AND FILE MANAGEMENT**

Pointer concepts - Pointers & Arrays, Structure concepts - Defining, Declaring, Accessing Member Variables, Structure within Structure - Union - File Management in C- Dynamic Memory Allocation

TOTAL (L:45) :45 PERIODS

# TEXT BOOKS: Ashok N. Kamthane, "Programming in C", 2nd Edition, Pearson Education, 2013. Sumitabha Das, "Computer Fundamentals and C Programming", 1st Edition, McGraw Hill, 2018. REFERENCES: R. G. Dromey, "How to Solve it by Computer", Pearson Education India; 1st Edition, ISBN10: 8131705625, ISBN-13: 978-8131705629 Maureen Spankle, "Problem Solving and Programming Concepts", Pearson; 9th Edition, India, ISBN-10: 9780132492645, ISBN-13: 978- 0132492645 Yashavant Kanetkar, "Let us C", 16th Edition, BPB Publications, 2018. ReemaThareja., "Programming in C ", 2nd Edition, Oxford University Press, New Delhi, 2018.

5. Balagurusamy E., "Programming in ANSI C", 7th Edition, Mc Graw Hill Education, 2017.

	Mapping of COs with POs / PSOs														
<b>60</b>		POs													
COs	I         2         3         4         5         6         7         8         9         10         11         12										I	2			
I	3														
2	3														
3	3											3			
4		3										3		2	
5		3												2	
CO (W.A)	3	3										3		2	



### 22ECC02 - BASICS OF ELECTRICAL AND INSTRUMENTATION ENGINEERING (Common to ECE and BME Branches)

L	Т	Ρ	С
3	0	0	3

PRE-REQUISITE : NIL

	•	I o understand the basics of Electrical Motor concepts, electrical transformer
Course Objectives:		induction motor and synchronous motor.
Course Objectives:	•	To impart knowledge on the concepts of measuring and electronics

 To impart knowledge on the concepts of measuring and electronics instruments and various types of transducers.

The Stu	<b>Course Outcomes</b> dent will be able to	Cognitive Level	Weightage of COs in End Semester Examination
COI	Apply the principles of electromagnetic induction in electrical applications.	Ap	30%
CO2	Apply the EMF equation and different starting methods in transformers and induction motors.	Ар	20%
CO3	Apply knowledge of various transducers and digital meters to select appropriate types for specific measurement applications.	Ар	30%
CO4	Analyze the various parameters to employ appropriate instruments to measure given sets of parameters.	An	20%
CO5	Give a presentation on recent technological development in the Analog Electronics domain.	U	Internal Assessment

UNIT I - D.C. MACHINES	(9)
DC Generators: Constructional details – Principle of operation – EMF Equation – Methods o Applications – DC Motor: Constructional details – Principle of operation – Torque Equation – – Types of starters.	
UNIT II - TRANSFORMERS	(9)
Single phase Transformers: Constructional details – Principle of operation – EMF Transformation ratio – Equivalent circuit – Efficiency and Voltage Regulation – Applications.	Equation –
UNIT III - INDUCTION MOTORS	(9)
Three phase Induction Motor: Construction – Types – Principle of operation – Applications – Induction Motor: Construction – Principle of operation – Starting methods – Applications.	- Single phase
UNIT IV - MEASUREMENTS AND INSTRUMENTATION	(9)
Functional elements of an instrument – Standards and calibration – Measurement Errors - typ Moving coil meters – Moving iron meters – CRO – Digital voltmeter: successive Approximatic	
UNIT V -TRANSDUCERS	(9)
Transducers: Basic Requirements – Classification – Resistive: Strain gauge – Resistance The Thermistor – Inductive: LVDT – Piezoelectric – Thermocouples.	ermometer –
TOTAL (L:45) : 4	5 PERIODS

### **TEXT BOOKS**:

- 1. Kothari DP and I.J Nagrath, "Basic Electrical and Electronics Engineering", 2nd Edition, McGraw Hill Education, 2020.
- 2. A.K. Sawhney, Puneet Sawhney "A Course in Electrical & Electronic Measurements & Instrumentation", Dhanpat Rai and Co, New Delhi, 2015.

### **REFERENCES:**

- 1. S. K, Bhattacharya, "Basic Electrical and Electronics Engineering", 2nd Edition, Pearson Education, 2017.
- 2. R. K. Rajput, "Electronic Measurements and Instrumentation", S. Chand & company Ltd, 2015.

	Mapping of COs with POs / PSOs														
COs		POs													
COS	I	2	3	4	5	6	7	8	9	10	11	12	I	2	
I	3												I		
2	3												I		
3	3												2		
4		3											I		
5						2			2	2					
CO (W.A)	3	3				2			2	2			1.25		

CNO.MO.

		GEP01 - ENGINEERING PRACTICES LABORATO n to AGRI, BME, CHEM, CIVIL, ECE, EEE and MECH		nes)		
			L	Ť	Ρ	С
			0	0	4	2
PRE-R	EQUISITE : N	IL				
	•	<ul> <li>To provide hands on training on various basic engin engineering</li> </ul>	eering	practi	ces in	civil
	•	<ul> <li>To provide hands on training on welding in mechanica</li> </ul>	l engin	eering		
Cours	e Objectives:	<ul> <li>To provide hands on training on various basic e mechanical engineering</li> </ul>	enginee	ring p	ractice	es in
		• To understand the basic working principle of electric	compo	nents		
	•	<ul> <li>To understand the basic working principle of electron</li> </ul>	nic con	nponer	nts	
The Stud	lent will be able t	<b>Course Outcomes</b>	Co	gnitiv	e Lev	el
соі	Design new laye	outs of civil work for residential and industrial buildings.		A	Ρ	
CO2	Apply the conc components	cepts of welding in repairing works and making various		А	Ρ	
CO3	Design new co industries	omponents using machining processes in real life and		А	Ρ	
CO4		s of basic electrical engineering for wiring in different ure various electrical quantities		А	P	
CO5	Apply electroni	c principles to measure various parameters of a signal.		A	Ρ	

### **GROUP-A (MECHANICAL AND CIVIL ENGINEERING)**

### I - CIVIL ENGINEERING PRACTICE

(15)

### **Buildings:**

a. Study of plumbing and carpentry components of residential and industrial buildings, Safety aspects

### **Plumbing:**

- a. Study of tools and operations
- b. Hands-on-exercise: External thread cutting and joining of pipes

### Carpentry:

- a. Study of tools and operations
- b. Hands-on-exercise: "L" joint and "T" joint

### **II - MECHANICAL ENGINEERING PRACTICE**

(15)

### Welding:

- a. Study of arc welding, gas welding tools and equipments
- b. Arc welding- Butt joints, Lap joints and Tee joints

### **Basic Machining:**


- a. Study of lathe and drilling machine
- b. Facing and turning
- c. Drilling and Tapping

### Sheet Metal Work:

- a. Study of tools and operations
- b. Rectangular tray

GROUP - B (ELECTRICAL AND ELECTRONICS)	
I - ELECTRICAL ENGINEERING PRACTICE	(15)
a. Residential house wiring using Switches, fuse, indicator, lamp.	
b. Fluorescent lamp wiring.	
c. Stair Case Wiring.	
d. Measurement of electrical quantities –Voltage, current, power in R Circuit.	
e. Study of Electrical apparatus-Iron box & water heater.	
f. Study of Electrical Measuring instruments- Megger.	
II - ELECTRONICS ENGINEERING PRACTICE	(15)
a. Study of Electronic components and various use of multi meter.	
b. Measurement of AC signal parameter (peak-peak, RMS period, frequency) using CRO.	
c. Study of logic gates AND, OR, XOR and NOT.	
d. Study of Clock Signal.	
e. Soldering practice -Components Devices and Circuits - Using general purpose PCB.	
f. Study of Half Wave Rectifier (HWR) and Full Wave Rectifier (FWR).	
g. Study of Telephone, FM Radio and Cell Phone.	
TOTAL (P: 60) = 60 F	PERIODS

	Mapping of COs with POs / PSOs														
<b>60</b> 2		POs													
COs	I	2	3	4	5	6	7	8	9	10	11	12	I	2	
I	3														
2		3													
3			2												
4	3														
5	3													I	
CO (W.A)	3	3	2											I	



	22CSP01 - I	PROBLEM SOLVING AND C PROGRAI (Common to All Branches)	MMING LAB	ORA	FORY	,				
				L	Т	P	С			
PRF-F	REQUISITE : I	NII		0	0	4	2			
	se Objective:	To develop programs to solve basic problem C language	ns by understan	ding b	asic co	oncep	ts in			
The st	udent will be ab	Cog	Cognitive Level							
COI	Formulate the		Ap							
CO2	Apply the cond	cept of pointers of different types	Ap							
CO3	Apply and m structures	nanipulate data with arrays, strings and		Ap						
CO4	Apply the co allocation		Ар							
CO5	Analyze and execution	correct logical errors encountered during		An						

١.	Draw the flowchart for the following using Raptor tool.
	a) Simple interest calculation
	b) Greatest among three numbers
	c) Find the sum of digits of a number
2.	Programs for demonstrating the use of different types of operators like arithmetic, logical,
	relational and ternary operators (Sequential and Selection structures)
3.	Programs for demonstrating repetitive control statements like 'for', 'while' and 'do-while'
	(Iterative structures)
4.	Programs for demonstrating one-dimensional and two-dimensional numeric array
5.	Programs to demonstrate modular programming concepts using functions
6.	Programs to implement various character and string operations with and without built-in
	library functions.
7.	Programs to demonstrate the use of pointers
8.	Programs to illustrate the use of user-defined data types
9.	Programs to implement various file management.
10.	Program Using Dynamic memory allocation functions

### HARDWARE / SOFTWARE REQUIRED FOR A BATCH OF 30 STUDENTS:

### Hardware:

- LAN System with 33 nodes (OR) Standalone PCs 33 Nos.
- Printers 3 Nos.
- Software:
- RAPTOR Tool
- Compiler C

TOTAL (P:60) : 60 PERIODS

	Mapping of COs with POs / PSOs													
			PSOs											
COs	I 2 3				5 6		7 8		9	10 11		12	I	2
I	3													2
2	3													2
3	3													2
4	3													2
5		3			2							2		2
CO (W.A)	3	3			2							2		2



	(Commo	22CYP01- CHEMISTRY LABORATORY n to AGRI, BME, CHEM, CIVIL, ECE, EEE and MECH	H Bran	ches)				
	<b>`</b>		L	T	Ρ	С		
			0	0	2	I		
PRE-F	REQUISITE : 1	NIL						
Course	<ul> <li>To determine the copper in brass in the given solution and explain the of hardness, alkalinity, chloride and dissolved oxygen in water.</li> <li>To perform a potentiometric, conductometric titration and pH of a solution of known Normality.</li> </ul>							
The Stu	ident will be able	Course Outcomes	Co	ognitiv	e Lev	el		
COI	Predict the var	An						
CO2	Evaluate the ar	E						
CO3	Analyze the co	An						
CO4	Analyze and ga	An						
CO5	Examine the pl	An						

### LIST OF EXPERIMENTS :

- I. Determination of total, temporary & permanent hardness of water by EDTA method.
- 2. Determination of alkalinity in water sample.
- 3. Determination of chloride content of water sample by Argentometric method.
- 4. Determination of DO content of water sample by Winkler's method.
- 5. Estimation of copper in brass by EDTA.
- 6. Conductometric titration of strong acid vs strong base.
- 7. Estimation of iron content of the given solution using potentiometer.
- 8. Determination of strength of given hydrochloric acid using pH meter.

Total (30 P) = 30 periods

Mapping of COs with POs / PSOs														
COs	POs												PSOs	
	I	2	3	4	5	6	7	8	9	10	11	12	I	2
Ι					3									
2							2							
3							2							
4					3									
5							2							
CO (W.A)					3		2							



\*Ratified by Eleventh Academic Council

# 22MAN01 INDUCTION PROGRAMME

(For Common To All Branches)

	L	Т	Ρ	С			
	-	-	-	-			

### **PRE-REQUISITE : NIL**

This is a mandatory 2 week programme to be conducted as soon as the students enter the institution. Normal classes start only after the induction program is over.

The induction programme has been introduced by AICTE with the following objective:

"Engineering colleges were established to train graduates well in the branch/department of admission, have a holistic outlook, and have a desire to work for national needs and beyond. The graduating student must have knowledge and skills in the area of his/her study. However, he/she must also have broad understanding of society and relationships. Character needs to be nurtured as an essential quality by which he/she would understand and fulfill his/her responsibility as an engineer, a citizen and a human being. Besides the above, several meta-skills and underlying values are needed."

"One will have to work closely with the newly joined students in making them feel comfortable, allow them to explore their academic interests and activities, reduce competition and make them work for excellence, promote bonding within them, build relations between teachers and students, give a broader view of life, and build character. "

Hence, the purpose of this programme is to make the students feel comfortable in their new environment, open them up, set a healthy daily routine, create bonding in the batch as well as between faculty and students, develop awareness, sensitivity and understanding of the self, people around them, society at large, and nature.

The following are the activities under the induction program in which the student would be fully engaged throughout the day for the entire duration of the program.

### (i) Physical Activity

This would involve a daily routine of physical activity with games and sports, yoga, gardening, etc.

### (ii) Creative Arts

Every student would choose one skill related to the arts whether visual arts or performing arts. Examples are painting, sculpture, pottery, music, dance etc. The student would pursue it everyday for the duration of the program. These would allow for creative expression. It would develop a sense of aesthetics and also enhance creativity which would, hopefully, grow into engineering design later.

### (iii) Universal Human Values

This is the anchoring activity of the Induction Programme. It gets the student to explore oneself and allows one to experience the joy of learning, stand up to peer pressure, take decisions with courage, be aware of relationships with colleagues and supporting stay in the hostel and department, be sensitive to others, etc. A module in Universal Human Values provides the base. Methodology of teaching this content is extremely important. It must not be through do's and dont's, but get students to explore and think by engaging them in a dialogue. It is best taught through group discussions and real life activities rather than lecturing.

Discussions would be conducted in small groups of about 20 students with a faculty mentor each. It would be effective that the faculty mentor assigned is also the faculty advisor for the student for the full duration of the UG programme.

# (iv) Literary Activity

Literary activity would encompass reading, writing and possibly, debating, enacting a play etc.

# (v) Proficiency Modules

This would address some lacunas that students might have, for example, English, computer familiarity etc.

#### (vi) Lectures by Eminent People

Motivational lectures by eminent people from all walks of life should be arranged to give the students exposure to people who are socially active or in public life.

#### (vii) Visits to Local Area

A couple of visits to the landmarks of the city, or a hospital or orphanage could be organized. This would familiarize them with the area as well as expose them to the under privileged.

#### (viii) Familiarization to Dept./Branch & Innovations

They should be told about what getting into a branch or department means what role it plays in society, through its technology. They should also be shown the laboratories, workshops & other facilities.

#### (ix) Department Specific Activities

About a week can be spent in introducing activities (games, quizzes, social interactions, small experiments, design thinking etc.) that are relevant to the particular branch of Engineering/Technology/Architecture that can serve as a motivation and kindle interest in building things (become a maker) in that particular field. This can be conducted in the form of a workshop. For example, CSE and IT students may be introduced to activities that kindle computational thinking, and get them to build simple games. ECE students may be introduced to building simple circuits as an extension of their knowledge in Science, and so on. Students may be asked to build stuff using their knowledge of science.

Induction Programme is totally an activity based programme and therefore there shall be no tests / assessments during this programme.

#### **REFERENCES:**

I.Guide to Induction program from AICTE



		22MAN02 - SOFT/ANALYT (Common to All Br							
		· · · · · · · · · · · · · · · · · · ·		L	Т	Ρ	С		
				I	0	2	0		
PRE-RE		۱IL							
Course	Objectives:	<ul> <li>To understand the basic conce Manner</li> <li>To solve mathematical proble performing job functions</li> </ul>		,					
The Stud	Cou lent will be able	<b>irse Outcomes</b> to	Cognitive Level	c	eighta ontini essmei	-	t		
		apply fundamental grammatical rules and spoken contexts.	U	40%					
	Solve real-tim functions easily.	e problems for performing job	Ар	30%					
	Enhance their nterview proce	aptitude round clearing ability in ss.	An	30%					

UNIT I – VERBAL ABILITY	(5+10)
Tenses - One Word Substitution- Articles - Preposition - Conjunctio	n
UNIT II – BASIC APTITUDE	(5+10)
Percentage - Ratio and Proportion - Blood Relations - Analogy	
UNIT III – LOGICAL REASONING	(5+10)
Probability - Profit and Loss - Syllogism - Statement Assumptions.	
	TOTAL (L:45) = 45 PERIODS

# **REFERENCES:**

- 1. Murphy, Raymond. *English Grammar in Use*. Fourth Edition, Cambridge University, 2012.
- 2. Dr. R.S. Aggarwal. A Modern Approach to Verbal & Non-Verbal Reasoning. S Chand and Company Limited, New Delhi, 2014.
- 3. Aggarwal, Ashish. Quick Arithmetic. S Chand and Company Limited, New Delhi, 2014.

	Mapping of COs with POs / PSOs													
	POs											PSOs		
COs	I	2	3	4	5	6	7	8	9	10	11	12	I	2
I									2	3				
2		2		2										
3		2		2										
CO (W.A)		I		I					I	I				



		22MAN03 - YOGA – (For Common To All Bra	-						
			licites	L	т	Р	С		
				0	0	Ι	0		
PRE-R		NIL							
Course	e Objectives:	<ul> <li>To make students in understan mental and physical wellness.</li> <li>To provide awareness about the following yoga exercises and print</li> <li>To develop mental wellbeing thro</li> <li>To strengthen the body through penefits</li> </ul>	e significance of le iciples. ugh meditation and ohysical exercises.	ading d brea s of	a peac thing e Asanas	eful lif exercis and	fe by es. their		
The Stu	<b>C</b> Ident will be able	<b>Course Outcomes</b> to	Cognitive Level	in	eighta; End S Exami	emes	ter		
соі	Understand th mental goodne	e importance of yoga for physical and ss.	U						
CO2	Perform the yo salutation etc.	oga exercises for hand, leg, eye and sun	Ар						
CO3	Learn and pr good mental he	actice meditation techniques for keeping ealth	Ap Internal Assessme						
CO4	Develop their	body by performing yoga exercises.	Ар						
CO5		different types of yoga Asanas for <sup>•</sup> personal fitness.	Ар						

#### **UNIT I – INTRODUCTION TO YOGA**

Meaning and Importance of Yoga - Elements of Yoga - Introduction - Asanas, Pranayama, Meditation and Yogic Kriyas - Yoga for concentration & related Asanas (Sukhasana; Tadasana; Padmasana and Shashankasana) - Relaxation Techniques for improving concentration - Yog-nidra.

#### **UNIT II - YOGA AND LIFE STYLE**

Asanas as Preventive measures – Hypertension:Tadasana, Vajrasana, Pavan Muktasana, Ardha Chakrasana, Bhujangasana, Sharasana – Obesity: Procedure, Beneits and contraindications for Vajrasana, Hastasana, Trikonasana, Ardh Matsyendrasana – Back Pain: Tadasana, Ardh Matsyendrasana, Vakrasana, Shalabhasana, Bhujangasana - Diabetes: Procedure, Benefits and contraindications for Bhujangasana, Paschimottasana, Pavan Muktasana, Ardh Matsyendrasana – Asthema: Procedure, Benfits and contraindications for Sukhasana, Chakrasana, Gomukhasana, Parvatasana, Bhujangasana, Paschimottasana,

# UNIT III – MIND EXERCISES

Naadi sudhi – Thanduvada sudhi – Breathing meditation – Silent meditation – Relax meditation.

(3)

(3)

(3)

# UNIT IV – PHYSICAL EXERCISES (PART– I)

Hand Exercises – Leg Exercises – Eye Exercises – Sun Salutation.

# UNIT V – ASANAS (PART-I)

Asanas – Tadasana – Yegapadhasana – Chakrasana – Udkaddasana – Thirikosana – Thandasana – Paschimottanasana.

#### TOTAL (P:15) : 15 PERIODS

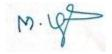
(3)

(3)

# **TEXT BOOK/ REFERENCE:**

I. Light On Yoga by B.K.S. Iyengar.

	Mapping of COs with POs / PSOs													
						PC	Ds						PSOs	
COs	I	2	3	4	5	6	7	8	9	10	11	12	I	2
I								3	2			3		
2								3	2			3		
3								3	2			3		
4								3	2			3		
5								3	2			3		
CO (W.A)								3	2			3		



							22EYA02- PROFESSIONAL COMMUNICATION- II (Common to All Branches)												
		````	,	L	Т	Ρ	С												
				2	0	2	3												
PRE-R	EQUISITE: 2	2EYA01																	
Course	e Objectives:	<ul><li>To enhance the students with nece</li><li>To enable students to communicate</li></ul>	,	•		ing													
The Stu	<b>C</b> dent will be able	<b>Course Outcomes</b> to	Cognitive Level	in	End S	ge of <b>C</b> emest natior	er												
СОІ	Frame senten with accuracy	ces both in written and spoken forms and fluency.	R	20%															
CO2	•	structures to read and understand well- xts encountered in academic or social	U		2	0%													
CO3		competency to express one's thoughts riting in a meaningful way.	U		2	0%													
CO4	Attain and en literacy: Listen	Ар	20%																
CO5		ous tasks, such as role plays, debates, ons apart from the use of correct spelling on.	U	20%															

# **UNIT I - LANGUAGE RUDIMENTS**

Grammar – Active and Passive Voice – Impersonal Passive Voice – Numerical Expressions - Listening – Listening for Specific Information and Match / Choose / Fill in the texts - Speaking – Describing a Person -Making Plans -Reading – Intensive Reading -Writing – Job Application with Resume

#### **UNIT II - RHETORIC ENHANCERS**

Grammar – Reported Speech – Infinitive and Gerund - Listening – Listening to Iconic Speeches and making notes - Listening news / documentaries - Speaking –Talking over Phone – Narrating Incidents - Reading – Extensive Reading (Motivational Books) - Writing – Recommendation

#### **UNIT III - TECHNICAL CORRESPONDENCE**

Grammar – If Conditionals – Blended Words - Listening – Listening to business conversation on audio and video of Short Films, News, Biographies - Speaking – Synchronous communication and Asynchronous communication - Opportunities and threats in using digital platform- Reading - Finding key information in a given text - Writing –Netiquettes- Inviting Dignitaries - Accepting & Declining Invitation

#### **UNIT IV - CORPORATE COMMUNICATION**

Grammar - Concord - Compound Words - Listening - Listening to Roles and Responsibilities in

Corporate - Listening to technical videos - Speaking – Introduction to Technical Presentation - Story Telling - Reading – Reading and Understanding Technical Articles - Writing – Report Writing (Accident, Survey and feasibility)

(6+6)

(6+6)

(6+6)

(6+6)

UNIT V - LANGUAGE BOOSTERS (6+6)
----------------------------------

Grammar - Idiomatic Expressions – Relative Clauses – Confusable words - Listening – Listening to different kinds of Interviews - Listening to Group Discussion - Speaking – Group Discussion - Reading – Reading and Interpreting Visual Materials - Writing – Analytical Paragraph Writing

# LIST OF SKILLS ASSESSED IN THE LABORATORY

I. Grammar

2. Listening Skills

- 3. Speaking Skills
- 4. Reading Skills
- 5. Writing Skills

# TOTAL (L:30, P:30) = 60 PERIODS

# **TEXT BOOKS**:

1. Sudharshana, N.P and Saveetha.C. *English for Technical Communication*. Cambridge University Press, New Delhi, 2016 (Reprint 2017).

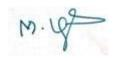
# **REFERENCES:**

- 1. Rizvi, M Ashraf. "Effective Technical Communication". Second Edition, McGraw Hill Education India PvtLtd, 2017.
- 2. Rodney Huddleston, Geoffrey K. Pullum and Brett Reynolds," A Student's Introduction to English Grammar", Second Edition, Cambridge University Press, New Delhi, 2022.

# WEB REFERENCE:

I. <u>http://youtu.be/URtdGiutVew</u>

	Mapping of COs with POs / PSOs																				
COs						PC	Os						PSO								
COS	I	2	3	4	5	6	7	8	9	10	11	12	I	2							
I									2	3											
2									2	3											
3									2	3											
4									2	3											
5									2	3											
CO (W.A)									2	3											



# 22MYB04 – TRANSFORMS AND PARTIAL DIFFERENTIAL EQUATIONS (Common to BME and ECE Branches)

				L	Т	Ρ	С	
				3	I	0	4	
PRE-R	REQUISITE : I	NIL						
Cours	se Objectives:	periodical p	ansforms, Fourier series, physical problems in erential equation and to					
The Stu	udent will be able	<b>Course Outcomes</b> e to	Cognitive Level	in	End S	ge of ( emes inatio	ter	
соі	•	Fourier series in various fields such as ng, communications, control systems, and ineering.	Ар	30%				
CO2		al and boundary value problems by using in wave equation.	Ар		3	0%		
CO3		thods of partial differential equations in s and Biomedical Signal Processing.	Ар	20%				
CO4	Analyze the co the engineering	oncepts of Transform Techniques to solve g problem.	An	20%				
CO5	-	nathematical tools for solving transform real time applications.	Ар	Internal Assessment				

UNIT I – FOURIER SERIES	(9+3)
Dirichlet's condition – Fourier series – Odd and even functions – Half range sine series cosine series – Parseval's identity – RMS value – Harmonic Analysis.	– Half range
UNIT II – PARTIAL DIFFERENTIAL EQUATIONS	(9+3)
Formulation of partial differential equations by eliminating arbitrary constants and function of standard types first order partial differential equations of the type $f(p,q)=0$ , Claira Lagrange's linear equations –Linear partial differential equation of second and higher constant coefficient of homogeneous types.	aut's form –
UNIT III – APPLICATIONS OF PARTIAL DIFFERENTIAL EQUATIONS	(9+3)
Classification of second order Quasi linear partial differential equations – Solution of one wave equation (Zero and non-zero velocity) – One dimensional heat equation (Temperation zero and non zero boundary conditions) – Steady state solution of two dimensional finite and infinite plate).	ture reduced
UNIT IV – FOURIER TRANSFORM	(9+3)
Fourier integral theorem(Statement only) – Fourier transform pair - Sine and Cosine Properties -Transforms of simple functions – Convolution theorem – Parseval's ident proof).	
UNIT V – Z-TRANSFORM AND DIFFERENCE EQUATIONS	(9+3)

Z-transforms – Elementary properties – Inverse Z-transform (Partial fraction method and Residue method) – Convolution theorem (Excluding proof) – formation of difference equations – Solution of difference equation using Z transform.

#### TOTAL (L:45+T:15) :60 PERIODS

#### **TEXT BOOKS**:

- I. Veerajan.T, "Engineering Mathematics (for semester III), 3rd ed., Tata Mc Graw Hill, New Delhi.
- 2. Kandasamy. P, Thilagavathy. K and Gunavathy. K., "Engineering Mathematics; Volume III", S. Chand & Co. Ltd., 2008.
- 3. Grewal B.S,"Higher Engineering Mathematics", 42nd Edition, Khanna Publishers, New Delhi, 2012.

#### **REFERENCES:**

- 1. Goyal Manish and Bali. N.P,"A Text book of Engineering mathematics", 6th Edition, Laxmi Publication (P) Ltd, New Delhi, 2012.
- 2. Kreyszig, Erwin, "Advanced Engineering Mathematics", 9th Edition, Wiley Publications, New Delhi, 2006.
- 3. Singaravelu. A,"Transforms and Partial Differential Equations", Reprint Edition 2013, Meenakshi Publications, Tamilnadu.

#### WEB REFERENCES:

- l. <u>https://youtu.be/B025y1UWkvl</u>
- 2. <u>https://youtu.be/lkAvgVUvYvY</u>
- 3. <u>https://youtu.be/RtVE2Gt-KQ4</u>
- 4. https://youtube.com/playlist?list=PLs7oDAL8\_ouKSagWiC\_lwrEsRwvD2WJ73

	Mapping of COs with POs / PSOs													
60-	POs											PS	PSOs	
COs	I	2	3	4	5	6	7	8	9	10	11	12	I	2
I	3												2	
2	3												2	
3	3												2	
4		2											2	
5	3				2				3			3	2	
CO (W.A)	3	2			2				3			3	2	

M. Y

		22PYB03 - SO (Common t							
		<b>`</b>			,	L	Т	Ρ	С
						3	0	0	3
PRE-R	EQUISITE: N	IL							
Course	Ohiostinoo	<ul> <li>To gain adequat properties of nan</li> </ul>		on al	bout the prop	erties	of n	natter	and
Course	• To expose the concepts of Photonics and fiber of								new
The stue	dent will be able	Cognitive Level	in	End S	ge of <b>C</b> emest natior	ter			
соі		es of semiconductor physi tion of semiconductor-ba			Ap	20%			
CO2	optimize and	knowledge of dielectric enhance the performand uch as capacitors and trans	ce of electro		Ар	20%			
СОЗ	are utilized in	magnetic moments and s the design of biomedical magnetic sensors.			An		2	0%	
CO4	Analyze the enhancing t microprocesso	An	20%						
CO5		the properties and prepara erials can be utilized to de aterial science.	Ev	20%					

# **UNIT I - SEMICONDUCTING MATERIALS**

Introduction to semiconducting materials –Elemental and compound semiconductors – Intrinsic semiconductor – carrier concentration derivation – variation of Fermi level with temperature – electrical conductivity – band gap determination – extrinsic semiconductors (qualitative) – Hall effect – determination of Hall coefficient – Applications

# UNIT II - DIELECTRIC MATERIALS

Electrical susceptibility – dielectric constant – electronic, ionic, orientation and space charge polarization – frequency and temperature dependence of polarization – internal field – Claussius – Mosotti relation (derivation) – dielectric loss – dielectric breakdown – uses of dielectric materials (capacitor and transformer) – ferro electricity and applications.

# UNIT III - MAGNETIC AND SUPERCONDUCTING MATERIALS

Origin of magnetic moment – Bohr Magneton – Types of magnetic materials – Domain theory – Hysteresis – soft and hard magnetic materials – Ferrites – applications – Superconductivity – properties – types of superconductors – BCS theory of superconductivity (qualitative) – High  $T_c$  superconductors – Application of superconductors – Magnetic levitation.

# **UNIT IV - FABRICATION PROCESS OF INTERGATED CIRCUITS**

(9)

(9)

(9)

(9)

Bulk crystal growth – Epitaxial growth – masking and etching-diffusion of impurities-selective diffusion – formation of PN junction – resistors – capacitors – inductors – isolation methods – metal semiconductor contact – Introduction to integrated circuit – monolithic and hybrid circuits – thin film and thick film technology – Definition of LSI, MSI, VLSI circuits.

#### **UNIT V - ADVANCED MATERIALS AND NANO TECHNOLOGY**

(9)

Metallic glasses: preparation, properties and applications – Shape Memory Alloys (SMA): Characteristics, properties of NiTi alloy, application – Nano materials: Properties, Preparation – Pulsed laser deposition – chemical vapour deposition of nano particles and applications – Carbon nano tubes: fabrication – arc method – structure – properties and application.

# TOTAL(L:45) = 45 PERIODS

# TEXT BOOKS: I. M. N. Avadhanulu and P. G. Kshirsagar, "A text book of Engineering Physics", S. Chand and Company, New Delhi, 2019. 2. A. Marikani, "Materials Science", PHI Learning Private Limited, Eastern Economy Edition, 2017. 3. M. A. Wahab, "Solid State Physics", 3<sup>rd</sup> Edition, Narosa Publishing House Pvt. Ltd., 2016.

- 1. B. Rogers, J. Adams and S.Pennathur, "Nanotechnology: Understanding Small System" CRC Press, 2017.
- 2. Jacob Millman, Charistos C Halkilas, SatyabrataJit "Electronic Devices & Circuits", 3rd Edition, Tata McGraw Hill. Education Private Limited, 2016,
- 3. Subrahmanyam N, Brijlal, "A Text Book of Optics" S. Chand & Co. Ltd, New Delhi, 2019.

#### WEB LINKS:

- <u>https://bayanbox.ir/view/7764531208313247331/Kleppner-D.-Kolenkow-R.J.-Introduction-to-Mechanics-2014.pdf</u>.
- 2. <u>https://physicaeducator.files.wordpress.com/2017/11/electricity\_and\_magnetism-by-purcell-3ed-ed.pdf</u>.
- 3. <u>https://rajeshvcet.home.blog/regulation-2021/ph3151-engineering-physics-study-materials/</u>
- 4. <u>https://zenodo.org/record/243407#.ZEgPZXZBzIU</u>
- 5. <u>https://farside.ph.utexas.edu/teaching/qmech/qmech.pdf</u>.
- 6. https://web.pdx.edu/~pmoeck/phy381/workbook%20nanoscience.pdf.

				Марр	ing of	f COs	with	POs /	PSOs					
COs						P	Os						PS	Os
COS	I											12	I	2
I	3	2											2	
2	3												2	
3	3												2	
4	3		3				2							
5	3					2	2					2		
CO (W.A)	3	2	2			2	2					2	2	



		<u>.</u>		L	Т	Ρ	С
				3	0	0	3
PRE-I	REQUISITE : 22	CSC01				1	
Cours	se Objectives:	<ul> <li>To develop skills to apply approp</li> <li>To apply abstract data types (AD sorting, and basic algorithm anal</li> </ul>	Ts), recursion, a		-		-
The st	<b>C</b> udent will be able	ourse Outcomes to	Cognitive Level	W	End S	ge of G Semest ninatio	ter
COI	Apply pointer ar	nd array concepts in functions.	Ap		2	20%	
CO2	Solve problems list.	using various implementations of linked	Ap		2	20%	
CO3	Make use of AD world problems.	Ts like stack and queue for solving real	Ap		2	20%	
CO4	Analyze the tre linear data struc	e traversal algorithms for various non- tures.	An		2	20%	
CO5	Analyze approp problems.	riate graph algorithms for computing	An		2	20%	

#### **UNIT I - POINTERS USING ARRAYS AND STRINGS**

Pointers : Introduction - Pointers and arrays- passing an array to a function- returning an array from function - NULL pointers - Array of pointers - Pointer-to-pointer - Dangling Pointer. Function pointers: calling a function using function pointer- Using pointer as a function argument

#### **UNIT II - LIST**

Abstract Data Types (ADTs) – List ADT – Array-based implementation – Linked list implementation – Singly linked lists – Circularly linked lists – Doubly-linked lists – Applications of lists – Polynomial ADT

# **UNIT III - STACKS AND QUEUES**

Stack ADT – Operations – Applications – Balancing Symbols – Evaluating arithmetic expressionsInfix to Postfix conversion – Function Calls – Queue ADT – Operations – Circular Queue – DeQueue – Applications of Oueues

#### **UNIT IV - TREE**

Tree ADT – Tree Traversals - Binary Tree ADT – Expression trees – Binary Search Tree ADT – AVL Trees – Priority Queue (Heaps) - Binary Heap.

# **UNIT V - GRAPHS**

Definitions - Representation of Graphs - Types of Graph - Graph Traversal: Depth-First Search (DFS) -Breadth-First Search (BFS) - Topological Sort - Applications of DFS: Bi-connectivity - Euler Circuits - Finding Strongly Connected Components – Applications of BFS: Bipartite Graph.

TOTAL (L:45) : 45 PERIODS

(9)

(9)

(9)

(9)

#### **TEXT BOOKS:**

- 1. Sumitabha Das, "Computer Fundamentals &C Programming", McGraw Hill Education (India) Private Limited, 1st Edition, 2018.
- 2. Weiss M. A., "Data Structures and Algorithm Analysis in C", 2nd Edition, Pearson Education, 2016.

# **REFERENCES:**

- 1. Yashavant Kanetkar, "Pointers in C", BPP Publications, 4th Edition, 2017.
- 2. Pradip Dey, Manas Ghosh, "Programming in C", Oxford Higher Education, 2nd Edition, 2016.

					Mappi	ng of C	COs wi	th POs	s / PSC	s				
COs						F	POs						PS	Os
003	I	2	3	4	5	6	7	8	9	10	11	12	I	2
I	3											3		2
2	3	3 3												2
3	3											3		2
4		3										3		2
5		3										3		2
CO (W.A)	3	3 3												2



	2	<b>22ECC04 - ELECTRONIC DEVICES</b> (Common to ECE and BME E		S			
		<b>x</b>	,	L	Т	Ρ	С
				3	0	2	4
PRE-R	EQUISITE : N						
Course	e Objectives:	<ul> <li>To examine the basics of Semicondu</li> <li>To analyze the characteristics of I operation of Special semiconductor</li> <li>To design simple network by experience the semiconductor</li> </ul>	Bipolar Junction T diodes.	ransis	tor an	d FET	
The Stud	Co dent will be able t	<b>ourse Outcomes</b> to	Cognitive Level	in	End S	ge of ( emestination	ter
соі		Dhm's law and Kirchhoff's law to e behavior of electric circuits by niques	Ар		2	0%	
CO2	,	naracteristics and operational principles , FET and MOSFET.	An		3	0%	
CO3	•	ws applicable for Mesh current method cage method and solve the circuits.	An		3	0%	
CO4	0	amental electrical network using circuit ompassing both AC and DC principles.	E		2	0%	
CO5		laborative learning sessions aimed at mental electronic projects.	U	Int	ernal A	Assessr	nent

#### UNIT I – PN DIODE AND BJT

Formation of PN junction – working principle – VI characteristics – PN diode currents – Switching Characteristics. NPN and PNP transistors – Current equations – Input and Output characteristics of CE, CB, CC Configurations.

#### UNIT II – FET AND SPECIAL DIODES

JFET – Drain and Transfer Characteristics - MOSFET – Characteristics. Zener diode, Varactor diode, Tunnel diode, PIN diode, LDR

#### UNIT III – BASICS OF CIRCUIT ANALYSIS

Ohms Law, Kirchhoff's Current Law, Kirchhoff's voltage law, Resistors in Series and Parallel, voltage and current division, Nodal analysis, Mesh analysis. Delta-Wye Conversion

# UNIT IV - NETWORK THEOREMS FOR DC

Linearity and superposition, Thevenin and Norton Equivalent Circuits, Maximum Power Transfer, Reciprocity theorem.

#### UNIT V - NETWORK THEOREMS FOR AC

Thevenin's theorem, Norton's theorem, Superposition theorem, Maximum power transfer theorem. Reciprocity theorem

(9)

(9)

(9)

(9)

(9)

# LIST OF EXPERIMENTS :

- I. Plot the Characteristics of PN Junction Diode and Zener Diode.
- 2. Plot the Input-Output characteristics of common Emitter and common Base configuration.
- 3. Plot FET Characteristics.
- 4. Verification of KVL and KCL
- 5. Verification of Thevenin and Nortons Theorem.
- 6. Verification of Superposition Theorem and Reciprocity Theorem.

# TOTAL (L:45+P:30) : 75 PERIODS

# **TEXT BOOKS**:

- 1. Robert L. Boylestad, Louis Nashelsky, "Electronic Devices and Circuit Theory", 2nd Edition, Pearson Education, 2019.
- 2. Charles K. Alexander, Matthew N. O. Sadiku, "Fundamentals of Electric Circuits", 2nd Edition, McGraw-hill Education, 2017.

#### **REFERENCES:**

- 1. S. Salivahanan, N. Suresh Kumar and A. Vallavanraj, "Electronic Devices and Circuits", 3rd Edition, Tata McGraw Hill, 2013
- 2. David A. Bell, "Electronic Devices and Circuits", Oxford University Press, 5th Edition, 2008
- 3. William H. Hayt Jr, Jack E. Kemmerly and Steven M. Durbin, "Engineering Circuits Analysis", 8th Edition, Tata McGraw Hill publishers, New Delhi, 2013

					Mappir	ng of C	Os wit	h POs /	<b>PSO</b> s					
<b>60</b> 2						P	Os						PS	Os
COs	Ι	2	3	4	5	6	7	8	9	10	11	12	I	2
I	3												2	
2		3											2	
3		3											2	
4			3										2	
5									2		2	3		
CO (W.A)	3	3	3						2		2	3	2	

CN.Ma.

		22CSP02 – DATA STRUCTURES LABORATO (Common to 22AIP01, 22CCP01, 22CIP01 and 22I				
			L	Т	Ρ	С
			0	0	4	2
PRE-R	EQUISITE : 22	CSP01				
Course	e Objective:	To understand the fundamental concepts of data stru lists, stacks, queues, trees, and graphs.	ctures, in	cluding	g arrays,	linked
		Course Outcomes			ognitiv	
The stu	dents will be able	e to			ogniciv	e Level
COI	Applying pointe	ers and implement array operations			A	D C
CO2	Analyze differe	nt steps on linked lists.			Aı	า
CO3	Capable of wor	king with stack and queue principles.			Aı	า
CO4	Cable to creati	ng and modifying a variety of tree operations.			С	
CO5	Possible for exe	ecuting numerous graph functions			A	כ

# LIST OF EXPERIMENTS:

- I. Pointer using ID, 2D array
- 2. Implementation of singly linked list and its operations
- 3. Implementation of doubly linked list and its operations
- 4. Implementation of circular linked list and its operations
- 5. Implementation of Infix to postfix conversion using stack ADT
- 6. Implement the application for evaluating postfix expressions using array of stack ADT
- 7. Implementation of reversing a queue using stack
- 8. Binary Search Tree
- 9. AVL Tree
- 10. Priority Queues (Heaps)
- II. Implementation of Graph Traversals(BFS, DFS)

#### HARDWARE / SOFTWARE REQUIRED FOR A BATCH OF 30 STUDENTS: Hardware:

LAN System with 33 nodes (OR) Standalone PCs – 33 Nos.

Software:

Compiler – C

TOTAL (P:60): 60 PERIODS

					Mappi	ng of C	COs wi	th POs	s / PSC	s				
COs						I	POs						PS	SOs
COS	I	2	3	4	5	6	7	8	9	10	11	12	I	2
I	3		3									3		2
2	3	3 3 3												2
3			3											2
4		3		3			3					3		2
5		3 3 3										3		2
CO (W.A)	3 3 3 3 3 3 3										3		2	



		22PYP01 - PHYSICS LABORATORY (Common to All Branches)				
			L	Т	Ρ	С
			0	0	2	I
PRE-R	EQUISITE: 2	2CHC09				
Course	e Objectives:	<ul> <li>To infer the practical knowledge by applying the ecorrelate with the Physics theory.</li> <li>To introduce different experiments to test basics of in optics and electronics.</li> </ul>	-			
The Stu	dent will be able	Course Outcomes to	Co	ognitiv	ve Lev	el
COI		effects of material type and loading conditions on the non-uniform bending experiment.		A	۸n	
CO2		les of light interaction to determine the particle size of glaser diffraction techniques.		A	٩	
CO3		accuracy of the wavelength of different colors with the es in the literature		E	v	
CO4	Measure the characteristics	effectiveness of the solar cell based on its V-I .		E	Īv	
CO5		principles underlying the Air wedge method for the of the thickness of a thin wire.		A	۸n	

# LIST OF EXPERIMENTS:

- I. Determination of Young's modulus by non-uniform bending method
- 2. Determination of (a) wavelength and (b) particle size using Laser.
- 3. Determination of thermal conductivity of a bad conductor Lee 's Disc method.
- 4. Determination of wavelength of mercury spectrum spectrometer grating
- 5. Determination of band gap of a semiconductor.
- 6. Determination of thickness of a thin wire Air wedge method.
- 7. Determination of V-I characteristics of solar cell.

TOTAL (P:30) = 30 PERIODS

				Mapp	oing o	of COs	with	POs /	PSO	s				
<b>CO</b>						P	Os						PS	Os
COs	I	2	3	4	5	6	7	8	9	10	11	12	I	2
I	3	3												
2	3											2	I	
3	3	3											I	
4	3											2		
5	3	3												
CO (W.A)	3	3										2	I	



	2	2MEP01 – ENGINEERING GRAPHICS LABORATO	RY			
			L	Т	Ρ	С
			0	0	4	2
PRE-R	EQUISITE : :	NIL				
Course	e Objectives:	<ul> <li>To provide fundamentals concepts of electric circuit</li> <li>To understand and analyze the basic theorems of Ci</li> <li>To get an insight into solution of three phase power</li> </ul>	rcuit t	-	nts.	
The Stu	dent will be able	Course Outcomes to	Co	gnitiv	e Leve	əl
COI		n and experimental methods to verify the fundamental for the given DC/AC circuit		A	Ρ	
CO2	theorems (Su	n and experimental methods to verify the various electrical perposition, Thevenin, Norton and maximum power ne given DC/AC circuit		A	n	
CO3	Analyze transi experimental	ent behavior of the given RLC circuit using simulation and methods		A	Ρ	
CO4		ency response of the given series and parallel RLC circuit on and experimentation methods		А	n	
CO5		performance of the given three-phase circuit using experimental methods		C	2	

# LIST OF EXPERIMENTS:

- I. Experimental verification of Ohm's law
- 2. Experimental verification of Kirchhoff's voltage and current laws
- 3. Experimental verification of Superposition t h e o r e m
- 4. Experimental verification of Thevenin's theorem
- 5. Experimental verification of Norton's theorem
- 6. Experimental verification of Reciprocity theorem
- 7. Verification of KVL and KCL by using digital simulation
- 8. Verification of Superposition theorem & Thevenin's theorem by using digital simulation
- 9. Verification of Reciprocity theorem & Maximum power transfer theorem by using digital simulation
- 10. RLC series resonance circuits by using digital simulation

# ADDITIONAL EXPERIMENTS:

- I. Study of DSO and measurement of sinusoidal voltage, frequency and power factor
- 2. Experimental determination of power in three phase circuits by two-watt meter method

# TOTAL (P:60) = 60 PERIODS

				M	lapping	g of CC	Os with	POs /	PSOs					
						PC	Os						PS	Os
COs	I	2	3	4	5	6	7	8	9	10	П	12	I	2
I	3												3	
2	3												3	
3		3												
4			3	3									3	
5							3							
CO (W.A)	3	3	3				3						3	



		22MAN04 - SOFT/ANALYTI (Common to All Bra					
				L	Т	Р	С
				I	0	2	0
PRE-R	EQUISITE : N	41L					
Course	e Objectives:	<ul> <li>To acquire satisfactory compet</li> <li>To develop skill to meet the coopportunity.</li> </ul>	•	•	better	job	
The Stu	<b>Co</b> dent will be able	u <b>rse Outcomes</b> to	Cognitive Level	С	ontin	age of uous ent tes	
соі		bulary which in turn will help in guage competency.	U		40	)%	
CO2		oblems easily by using Short-cut ime management.	Ар		30	)%	
CO3		roblems logically and approach the different manner.	An		30	)%	

UNIT I - VERBAL COMPETENCY	(5+10)
Voice - Modal Verbs - Synonyms & Antonyms - Confusable Words	
UNIT II - NUMERICAL REPRESENTATION	(5+10)
Average - Data Interpretation - Simple Interest and Compound Interest - Ver	nn Diagram.
UNIT III - RESOLUTION TENDENCY	(5+10)
Time and Work - Pipes and Cistern - Number Series and Odd man Out - Cu	ube Problems
ТО	TAL (L:45) = 45 PERIODS

# **REFERENCES:**

- 1. Murphy, Raymond. English Grammar in Use. Fourth Edition, Cambridge University, 2012.
- 2. Dr. R.S. Aggarwal. A Modern Approach to Verbal & Non-Verbal Reasoning. S Chand and Company Limited, New Delhi, 2014.
- 3. Aggarwal, Ashish. Quick Arithmetic. S Chand and Company Limited, New Delhi, 2014.

	Mapping of COs with POs / PSOs													
COs	POs													
	I	2	3	4	5	6	7	8	9	10	11	12	I	2
I									2	3				
2		2		2										
3		2		2										
CO (W.A)		2		2					2	3				



		22MAN05 - YOGA – (For Common To All Bra							
		<u> </u>	,	L	Т	Ρ	С		
				0	0	Ι	0		
PRE-R	EQUISITE : N								
Course	e Objectives:	hics. ry. as and	their l	penefit	s.				
The Stu	<b>C</b> dent will be able	<b>Course Outcomes</b> to	Cognitive Level	in	ightag End S Exami	emes	ter		
COI	Perform physi massage and a	cal exercises like spine exercises, cupressure.	Ар						
CO2		nan values, ethics, time management and e of introspection.	U						
CO3	Analyze variou	us life philosophies of yogi's and rishi's.	An	ssessr	nent				
CO4	Understand lif	e lessons and nature laws.	U						
CO5		different types of yoga Asanas and personal fitness.	Ар	,					

# UNIT I – PHYSICAL EXCERCISES (PART-II) (3) Breathing Exercises – Kapalapathi – Maharasanam (Spine Exerices) – Massage and Acupressure. (3) UNIT II – HUMAN VALUE (3) Divine power – Life force (Bio magnetism) – Importance of Introspection – Time management – Punctuality – self confidence – mind control. (3) UNIT III – PHILOSOPHY OF LIFE (3) Basic needs for life – Hunger and thirst – climatic/weather changes – Body wastes – pressure of excretory organs – safety measures – protection from natural disaster – protection from enmity – protection from accidents – ethics – morality – duty – charity – Wisdom of perfection stages – faith – understanding – realization. UNIT IV – NATURE'S LAW OF CAUSE AND EFFECT (3)

Food transformation into seven minerals – Natural actions – pattern – precision – regularity – Required skills – planned work – awareness – introspection.

# UNIT V – ASANAS (PART-II)

(3)

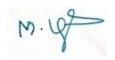
Ustrasana – Vakrasana –Komugasana – Padmasana – Vajrasana – Sukhasana – Yogamudra – mahamudra.

TOTAL (P:15): 15 PERIODS

#### **TEXT BOOKS/REFERENCES:**

I. Light On Yoga by B.K.S. Iyengar.

				ľ	apping	g of CC	<b>J</b> S WIT	POs /	r30s					
COs	POs													
	I	2	3	4	5	6	7	8	9	10	11	12	I	2
I								3	2			3		
2								3	2			3		
3								3	2			3		
4								3	2			3		
5								3	2			3		
CO (W.A)								3	2			3		



#### 22GYA01 HERITAGE OF TAMILS (For Common To All Branches)

# **PRE REQUISITE : NIL**

# **UNIT I - LANGUAGE AND LITERATURE**

Language Families in India - Dravidian Languages - Tamil as aClassical Language - Classical Literature in Tamil - Secular Nature of Sangam Literature - Distributive Justice in Sangam Literature - Management Principles in Thirukural - Tamil Epics and Impact of Buddhism & Jainism in Tamil Land - Bakthi Literature Azhwars and Nayanmars - Forms of minor Poetry - Development of Modern literature in Tamil - Contribution of Bharathiyar and Bharathidhasan.

#### UNIT II - HERITAGE - ROCK ART PAINTINGS TO MODERN ART -**SCULPTURE**

(3)

(3)

(3)

(3)

Hero stone to modern sculpture - Bronze icons - Tribes and their handicrafts - Art of temple car making -Massive Terracotta sculptures, Village deities, Thiruvalluvar Statue at Kanyakumari, Making of musical instruments - Mridhangam, Parai, Veenai, Yazh and Nadhaswaram - Role of Temples in Social and Economic Life of Tamils.

# **UNIT III - FOLK AND MARTIAL ARTS**

Therukoothu, Karagattam, Villu Pattu, Kaniyan Koothu, Oyillattam, Leatherpuppetry, Silambattam, Valari, Tiger dance - Sports and Games of Tamils.

# **UNIT IV - THINAI CONCEPT OF TAMILS**

Flora and Fauna of Tamils & Aham and Puram Concept from Tholkappiyam and Sangam Literature - Aram Concept of Tamils - Education and Literacy during Sangam Age - Ancient Cities and Ports of Sangam Age -Export and Import during Sangam Age - Overseas Conquest of Cholas.

# UNIT V - CONTRIBUTION OF TAMILS TO INDIAN NATIONAL **MOVEMENT AND INDIAN CULTURE**

(3)

Contribution of Tamils to Indian Freedom Struggle - The Cultural Influence of Tamils over the other parts of India – Self-Respect Movement - Role of Siddha Medicine in Indigenous Systems of Medicine – Inscriptions & Manuscripts - Print History of Tamil Books.

# TOTAL (L:15): 15 PERIODS

# **TEXT-CUM-REFERENCE BOOKS**

- தமிழக வரலாறு மக்களும் பண்பாடும் –கே.கே.பிள்ளை (வெளியீடு: தமிழ்நாடு பாடநூல் l. மற்றும் கல்வியியல் பணிகள் கடிகம்).
- கணினித் தமிழ் முனைவா் இல.சுந்தரம். (விகடன் பிரசுரம்). 2.
- கீழடி வைகை நதிக்கரையில் சங்ககால நகர நாகரிகம் (தொல்லியல் துறை வெளியீ(ந) 3.
- பொருநை ஆற்றங்கரை நாகரிகம். (தொல்லியல் துறை வெளியீடு) 4.

- 5. Social Life of Tamils (Dr.K.K.Pillay) A joint publication of TNTB & ESC and RMRL (in print)
- 6. Social Life of the Tamils The Classical Period (Dr.S.Singaravelu) (Published by: International Institute of Tamil Studies.
- 7. Historical Heritage of the Tamils (Dr.S.V.Subatamanian, Dr.K.D. Thirunavukkarasu) (Published by: International Institute of Tamil Studies).
- 8. The Contributions of the Tamils to Indian Culture (Dr.M.Valarmathi) (Published by: International Institute of Tamil Studies.)
- 9. Keeladi 'Sangam City Civilization on the banks of river Vaigai' (Jointly Published by: Department of Archaeology & Tamil Nadu Text Book and Educational Services Corporation, Tamil Nadu)
- 10. Studies in the History of India with Special Reference to Tamil Nadu (Dr.K.K.Pillay) (Published by: The Author)
- 11. Porunai Civilization (Jointly Published by: Department of Archaeology & Tamil Nadu Text Book and Educational Services Corporation, Tamil Nadu)
- 12. Journey of Civilization Indus to Vaigai (R.Balakrishnan) (Published by: RMRL) Reference Book.

#### 22GYA0I தமிழா் மரபு (එതെങ്ക് പ്രപ്പിനിപ്പിന്നുക്ക്രഫ്) Ρ С т 0 L L 0 முன் தேவை: இல்லை அலகு 1 மொழி மற்றும் இலக்கியம் (3) இந்திய மொழிக் குடும்பங்கள் – திராவிட மொழிகள் – தமிழ் ஒரு செம்மொழி – தமிழ் செவ்விலக்கியங்கள் – சங்க இலக்கியத்தின் சமயச் சார்பற்ற தன்மை – சங்க இலக்கியத்தில் பகிர்தல் அறம் – திருக்குறளில் மேலாண்மைக் கருத்துக்கள் – தமிழ்க காப்பியங்கள், தமிழகத்தில் சமண பௌத்த சமயங்களின் தாக்கம் – பக்தி இலக்கியம், ஆழ்வார்கள் மற்றும் நாயன்மார்கள் – சிற்றிலக்கியங்கள் – தமிழில் நவீன இலக்கியத்தின் வளர்ச்சி – தமிழ் இலக்கிய வளர்ச்சியில் பாரதியார் மற்றும் பாரதிதாசன் ஆகியோரின் பங்களிப்பு. அலகு 2 மரபு – பாறை ஒவியங்கள் முதல் நவீன ஒவியங்கள் வரை – (3) **ക്ടിന്**പക്കത്കാ: நடுகல் முதல் நவீன சிற்பங்கள் வரை — ஐம்பொன் சிலைகள் — பழங்குடியினா் மற்றும் அவா்கள் தயாரிக்கும் கைவினைப் பொருட்கள், பொம்மைகள் – தோ் செய்யும் கலை – சுடுமண் சிற்பங்கள் – நாட்டுப்புறத் தெய்வங்கள் – குமரிமுனையில் திருவள்ளுவர் சிலை – இசைக் கருவிகள் – மிருதங்கம், பறை, வீணை, யாழ், நாதஸ்வரம் – தமிழர்களின் சமூக பொருளாதார வாழ்வில் കേസ്പിക്കണിൽ പ്രത്കം அலகு 3 நாட்டுப்பறக் கலைகள் மற்றும் வீர விளையாட்டுகள்: (3) ഖിல് ബ്ബപ്പ്പ്പ് விலாட்டாம். கணியான் தெருக்கூத்து கரகாட்டம் கூதது தோல்பாவைக்கூத்து, சிலம்பாட்டம், வளி, புலியாட்டம், தமிழாகளின் விளையாட்டுகள். அலகு 4 தமிழாகளின் திணைக் கோட்பாடுகள்: (3) தமிழகத்தின் தாவரங்களும், விலங்குகளும் – தொல்காப்பியம் மற்றும் சங்க இலக்கியத்தில் அகம் மற்றும் புறக் கோட்பாடுகள் – தமிழாகள் போற்றிய அறக்கோட்பாடு – சங்ககாலத்தில் தமிழகத்தில் எழுத்தறிவும். கல்வியும் – சங்ககால நகரங்களும் துறை முகங்களும் சங்ககாலத்தில் ஏற்றுமதி மற்றும் இறக்குமதி – கடல்கடந்த நாடுகளின் சோழாகளின் வெற்றி. அலகு 5 இந்திய தேசிய இயக்கம் மற்றும் இந்திய பண்பாட்டிற்குத் தமிழாகளின் (3) பங்களிப்பு: இந்திய விடுதலைப்போரில் தமிழாகளின் பங்கு – இந்தியாவின் பிறப்பகுதிகளில் தமிழ்ப் பண்பாட்டின் தாக்கம் – சுயமரியாதை இயக்கம் – இந்திய மருத்துவத்தில் சித்த மருத்துவத்தின் பங்கு, கல்வெட்டுகள், கையெழுத்துப்படிகள் – தமிழ் புத்தக்களின் அச்சு வரலாறு.

#### TOTAL (L:15): 15 PERIODS

. .

# **TEXT-CUM-REFERENCE BOOKS**

- 1. தமிழக வரலாறு மக்களும் பண்பாடும் கே.கே.பிள்ளை (வெளியீடு: தமிழ்நாடு பாடநூல் மற்றும் கல்வியியல் பணிகள் கழகம்).
- 2. கணினித் தமிழ் முனைவா இல.சுந்தரம். (விகடன் பிரசுரம்).
- கீழடி வைகை நதிக்கரையில் சங்ககால நகர நாகரிகம் (தொல்லியல் துறை வெளியீடு)
- 4. பொருநை ஆற்றங்கரை நாகரிகம். (தொல்லியல் துறை வெளியீடு)
- 5. Social Life of Tamils (Dr.K.K.Pillay) A joint publication of TNTB & ESC and RMRL (in print)
- 6. Social Life of the Tamils The Classical Period (Dr.S.Singaravelu) (Published by: International Institute of Tamil Studies.
- 7. Historical Heritage of the Tamils (Dr.S.V.Subatamanian, Dr.K.D. Thirunavukkarasu) (Published by: International Institute of Tamil Studies).
- 8. The Contributions of the Tamils to Indian Culture (Dr.M.Valarmathi) (Published by: International Institute of Tamil Studies.)
- 9. Keeladi 'Sangam City Civilization on the banks of river Vaigai' (Jointly Published by: Department of Archaeology & Tamil Nadu Text Book and Educational Services Corporation, Tamil Nadu)
- 10. Studies in the History of India with Special Reference to Tamil Nadu (Dr.K.K.Pillay) (Published by: The Author)
- 11. Porunai Civilization (Jointly Published by: Department of Archaeology & Tamil Nadu Text Book and Educational Services Corporation, Tamil Nadu)
- 12. Journey of Civilization Indus to Vaigai (R.Balakrishnan) (Published by: RMRL) Reference Book.

# 22GYA02 TAMILS AND TECHNOLOGY (For Common To All Branches)

L т Ρ С Т

0 0 Т

# **PRE REQUISITE : NIL**

UNIT I - WEAVING AND CERAMIC TECHNOLOGY	(3)							
Weaving Industry during Sangam Age – Ceramic technology – Black and Red Ware Potteries (BRW) - Graffiti on Potteries.								
UNIT II - DESIGN AND CONSTRUCTION TECHNOLOGY	(3)							
Designing and Structural construction House & Designs n household materials during Sa - Building materials and Hero stones of Sangam age – Details of Stage Constructions in Silap Sculptures and Temples of Mamallapuram - Great Temples of Cholas and other worship plac of Nayaka Period - Type study (Madurai Meenakshi Temple)- Thirumalai Nayakar Mahal - Houses, Indo - Saracenic architecture at Madras during British Period.	opathikaram - ces - Temples							
UNIT III - MANUFACTURING TECHNOLOGY	(3)							
Art of Ship Building - Metallurgical studies - Iron industry - Iron smelting, steel -Copper and g source of history - Minting of Coins – Beads making-industries Stone beads -Glass beads beads -Shell beads/ bone beats - Archeological evidences - Gem stone types described in Silap	- Terracotta							
UNIT IV - AGRICULTURE AND IRRIGATION TECHNOLOGY	(3)							
Dam, Tank, ponds, Sluice, Significance of Kumizhi Thoompu of Chola Period, Animal Husba designed for cattle use - Agriculture and Agro Processing - Knowledge of Sea - Fisheries – Pe diving - Ancient Knowledge of Ocean - Knowledge Specific Society.								
UNIT V - SCIENTIFIC TAMIL & TAMIL COMPUTING	(3)							
Development of Scientific Tamil - Tamil computing - Digitalization of Tamil Books - Dev	velopment of							

entific Tamil - Tamil computing – Digitalization of Tamil Books – Developme Tamil Software – Tamil Virtual Academy – Tamil Digital Library – Online Tamil Dictionaries – Sorkuvai Project.

# TOTAL (L:15) : 15 PERIODS

# **TEXT-CUM-REFERENCE BOOKS**

- தமிழக வரலாறு மக்களும் பண்பாடும் –கே.கே.பிள்ளை (வெளியீடு: தமிழ்நாடு l. பாடநூல் மற்றும் கல்வியியல் பணிகள் கழகம்).
- கணினித் தமிழ் முனைவர் இல.சுந்தரம். (விகடன் பிரசுரம்). 2.
- கீழடி வைகை நதிக்கரையில் சங்ககால நகர நாகரிகம் (தொல்லியல் துறை 3. ഖെൺഡ്(പ്ര)
- பொருநை ஆற்றங்கரை நாகரிகம். (தொல்லியல் துறை வெளியீடு) 4.

- 5. Social Life of Tamils (Dr.K.K.Pillay) A joint publication of TNTB & ESC and RMRL (in print)
- 6. Social Life of the Tamils The Classical Period (Dr.S.Singaravelu) (Published by: International Institute of Tamil Studies.
- 7. Historical Heritage of the Tamils (Dr.S.V.Subatamanian, Dr.K.D. Thirunavukkarasu) (Published by: International Institute of Tamil Studies).
- 8. The Contributions of the Tamils to Indian Culture (Dr.M.Valarmathi) (Published by: International Institute of Tamil Studies.)
- 9. Keeladi 'Sangam City Civilization on the banks of river Vaigai' (Jointly Published by: Department of Archaeology & Tamil Nadu Text Book and Educational Services Corporation, Tamil Nadu)
- 10. Studies in the History of India with Special Reference to Tamil Nadu (Dr.K.K.Pillay) (Published by: The Author)
- 11. Porunai Civilization (Jointly Published by: Department of Archaeology & Tamil Nadu Text Book and Educational Services Corporation, Tamil Nadu)
- 12. Journey of Civilization Indus to Vaigai (R.Balakrishnan) (Published by: RMRL) Reference Book.

# 22GYA02 தமிழரும் தொழில்நுட்பமும் (அனைத்து பாடப்பிரிவினருக்கும்)

முன் தேவை: இல்லை

	1
அலகு 1 நெசவு மற்றும் பானைத் தொழில்நுட்பம்:	(3)
சங்ககாலத்தில் நெசவுத்தொழில் – பானைத் தொழிலநுட்பம் – கருப்பு சிவப்பு ட	ாண்டங்கள்
– பாண்டங்களில் கீறல் குறியீடுகள்.	
அலகு 2 வடிவமைப்பு மற்றும் கட்டிடத் தொழில்நுட்பம்:	(3)
சங்ககாலத்தில் வடிவமைப்பு மற்றும் கட்டுமானங்கள் மற்றும் சங்ககாலத்தில பொருட்களல் வடிவமைப்பு – சங்ககாலத்தில் கட்டுமான பொருட்களும் நடுக்க சிலப்பதிகாரத்தில் மேடை அமைப்பு பற்றிய விவரங்கள் – மாமல்லபுரச் ச கோவில்களும் – சோழர் காலத்துப் பெருங்கோயில்கள் மற்றும் பிற வழிபாட்டுத் த நாயக்கர் காலக் கோயில்கள் – மாதிரி கட்டமைப்புகள் பற்றி அறிதல், மதுரை அம்மன் ஆலயம் மற்றும் திருமலை நாயக்கர் மஹால் – செட்டிநாட்டு வீடுகள் - காலத்தில் சென்னையில் இந்தோ – சாரோசெனிக் கட்டிடக் கலை.	கல்லும் – ஹ்பங்களும், நலங்கள் – ர மீனாட்சி
அலகு 3 உற்பத்தி தொழில் நுட்படி்:	(3)
கப்பல் கட்டும் கலை — உலோகவியல் – இரும்புத் தொழிற்சாலை – இரும்பை உ எக்கு – வரலாற்றுச் சான்றுகளாக செம்பு மற்றும் தங்க நாணயங்கள் – ப அச்சடித்தல் – மணி உருவாக்கும் தொழிற்சாலைகள் – கல்மணிகள், கண்ணாடி சுடுமண் மணிகள் – சங்கு மணிகள் – எலும்புத் துண்டுகள்– தொல்லியல் சா சிலப்பதிகாரத்தில் மணிகளின் வகைகள்.	நாணயங்கள் மணிகள் –
அலகு 4 வேளாண்மை மற்றும் நீர்பாசனத் தொழில் நுட்பம்:	(3)
அணை, ஏரி, குளங்கள், மதகு—சோழர்காலக் குமுழித் தூம்பின் முக்கியத்துவம் — பராமரிப்பு — கால்நடைகளுக்காக வடிவமைக்கப்பட்ட கிணறுகள் — வேளாண்ச வேளாண்மைச் சார்ந்த செயல்பாடுகள் — கடல்சார் அறிவு — மீன்வளம் — முத முத்துக்குளித்தல் — பெருங்கடல் குறித்த பண்டைய அறிவு — அறிவுசார் சமூகம்.	மை மற்றும்
அலகு 5 அறிவியல் தமிழ் மற்றும் கணித்தமிழ்:	(3)
அறிவியல் தமிழின் வளர்ச்சி — கணித்தமிழ் வளர்ச்சி — தமிழ் நூல்களை மின் பதிப்பு தமிழ் மென்பொருட்கள் உருவாக்கம் — தமிழ் இணையக் கல்விக்கழகம் — தமிழ் ம — இணையத்தில் தமிழ் அகராதிகள்— சொற்குவைத் திட்டம்.	

TOTAL (L:15) : 15 PERIODS

Ρ

0

L | Т 0 С

I

# **TEXT-CUM-REFERENCE BOOKS**

- 1. தமிழக வரலாறு மக்களும் பண்பாடும் —கே.கே.பிள்ளை (வெளியீடு: தமிழ்நாடு பாடநூல் மற்றும் கல்வியியல் பணிகள் கழகம்).
- 2. கணினித் தமிழ் முனைவா இல.சுந்தரம். (விகடன் பிரசுரம்).
- 3. கீழடி வைகை நதிக்கரையில் சங்ககால நகர நாகரிகம் (தொல்லியல் துறை வெளியீடு)
- 4. பொருநை ஆற்றங்கரை நாகரிகம். (தொல்லியல் துறை வெளியீடு)
- 5. Social Life of Tamils (Dr.K.K.Pillay) A joint publication of TNTB & ESC and RMRL (in print)
- 6. Social Life of the Tamils The Classical Period (Dr.S.Singaravelu) (Published by: International Institute of Tamil Studies.
- 7. Historical Heritage of the Tamils (Dr.S.V.Subatamanian, Dr.K.D. Thirunavukkarasu) (Published by: International Institute of Tamil Studies).
- 8. The Contributions of the Tamils to Indian Culture (Dr.M.Valarmathi) (Published by: International Institute of Tamil Studies.)
- 9. Keeladi 'Sangam City Civilization on the banks of river Vaigai' (Jointly Published by: Department of Archaeology & Tamil Nadu Text Book and Educational Services Corporation, Tamil Nadu)
- 10. Studies in the History of India with Special Reference to Tamil Nadu (Dr.K.K.Pillay) (Published by: The Author)
- 11. Porunai Civilization (Jointly Published by: Department of Archaeology & Tamil Nadu Text Book and Educational Services Corporation, Tamil Nadu)
- 12. Journey of Civilization Indus to Vaigai (R.Balakrishnan) (Published by: RMRL) Reference Book.

	22MYB06 – PROBABILITY AND RANDOM PROCE (Common to BME and ECE Branches)	SSES						
		L	Т	Ρ	С			
		3	I	0	4			
PRE-R	EQUISITE : NIL							
Cours	<ul> <li>Develop probability distribution of discrete and consistence of Joint probability distribution occurs in digital engineering and microwave engineering</li> <li>To learn about the classification of random process wide sense stationary and Ergodic, correlation function density and solve the signal problems.</li> </ul>	signal sses and	proce strict	ssing, static	desigi onary,			
The Stu	Course OutcomesCognitivedent will be able toLevel	in	eighta End S Exam	Semes	ter			
COI	Apply the basic principles of probability to solve the problems involving multiple events and practical problems in communication engineering, including signal processing and information theory.Ap		30%					
CO2	Interpret the distribution to model and solve problems involving binary outcomes, such as error Ap detection and correction in digital communications.		30%					
CO3	Determine and enhance problem-solving skills through practical examples, case studies, and applications in fields such as signal processing, time series analysis, and system modeling.		20%					
CO4	Analyze and interpret signals and their interactions in the frequency domain.		20%					
CO5	Demonstrate the methods to solve the spectrum estimation and spectral density function by using mathematical tools in analog communication.	In	Internal Assessment mode					

#### UNIT I – ONE DIMENSIONAL RANDOM VARIABLES

Probability: Random variable – Probability mass function – Probability density functions – Properties – Moments – Moment generating functions and their properties

#### **UNIT II - STANDARD DISTRIBUTIONS**

Discrete distributions: Binomial, Poisson and Geometric distribution – Continuous distributions: Uniform, Exponential and Normal distribution and its properties.

#### UNIT III - TWO DIMENSIONAL RANDOM VARIABLES

Joint distributions – Marginal distributions and conditional distribution – Covariance – correlation and Regression – Transformation of random variables – Central limit theorem (Excluding proof).

# UNIT IV – RANDOM PROCESSES

Definition and examples – first order, second order strictly stationary, wide-sense stationary and Ergodic process- Markov process – Binomial, Poisson processes.

# UNIT V – CORRELATION AND SPECTRAL DENSITIES

(9+3)

(9+3)

(9+3)

(9+3)

Auto correlation – Cross correlation – Properties –Power spectral density – Cross spectral density – Properties – Wiener – Khintchine relation (statement only) – Relationship between cross power spectrum and cross correlation function.

#### TOTAL (L:45+T:15) :60 PERIODS

#### **TEXT BOOKS**:

- 1. Veerarajan.T, "Probability, Statistics and Random Processes," 3<sup>rd</sup>ed., NewDelhi, Tata McGraw-Hill, 2008.
- 2. Venkatarama Krishnan, "Probability and Random Process,"2<sup>nd</sup>Edition,John Wiley & Sons, New Jersey,2016
- 3. Scott L. Miller and Donald Childers, "Probability and Random Processes with applications to Signal Processingand communications," Elsevier, 2012.

#### **REFERENCES:**

- 1. GubnerA.John, "Probability and Random Processes for Electrical and Computer Engineers", Cambridge University Press, Newyork, 2006.
- 2. Charles W. Therrien, Murali Tummala, "Probability and Random Process for Electrical and Computer Engineers", CRC Press, Newyork, 2012.
- 3. Singaravelu. A, Sivasubramanian, Ramaa, "Probability, Statistics and Random Processes," 2nd Edition, Meenakshi Publication, Chennai, 2003.

	Mapping of COs with POs / PSOs														
COs	POs													PSOs	
	I	2	3	4	5	6	7	8	9	10	11	12	I	2	
Ι	3	2													
2		2												2	
3	3													2	
4		2												2	
5	3				2				3			2			
CO (W.A)	3	2			2				3			2		2	



	22BMC01 - ANALOG AND DIGITAL ELECTRONICS (BIOMEDICAL ENGINEERING)												
				L	Т	Ρ	С						
				3	0	0	3						
PRE-R	EQUISITE : 2	2ECC04											
<ul> <li>To study the circuit configuration and introduce applications of integrated circuits.</li> <li>To introduce the design of various combinational &amp; sequential digital cusing logic gates</li> </ul>													
The Stuc	<b>C</b> dent will be able	Cognitive Level Weightage of COs in End Semester Examination											
соі	Apply boolear digital circuits.	a laws and theorems to design different	Ар	20%									
CO2		arious op-amp circuits & to convert real to data suitable for transmission and	An 20%										
CO3	Deduce the o & digital circuit	peration of various analog linear circuits ts.	<sup>5</sup> An 40%										
CO4	Design and an digital circuits.	alyze various combinational & sequential	An	An 20%									
CO5	Collaborate in	teams for efficient project management.	Ар	Internal Assessment									

# **UNIT I - INTRODUCTION TO OPERATIONAL AMPLIFIERS AND ITS APPLICATIONS**

(9)

Operational amplifier - Ideal Characteristics, Performance Parameters, Voltage Follower, Inverting Amplifier, Non-inverting Amplifiers, Differentiator, Integrator, Voltage to Current Converter, Current to Voltage Converter, Differential Amplifier, Instrumentation amplifier, Low pass, High pass and Band Pass Filters, Comparator.

# UNIT II – DIGITAL TO ANALOG AND ANALOG TO DIGITAL CONVERTERS

(9)

Analog Switches, High Speed Sample and Hold Circuit and ICs, Types of D/A converter - Weighted Resistor, R-2R ladder DAC, D/A Accuracy and Resolution. A/D converter - Flash, Dual Slope, Successive Approximation, A/D Accuracy and Resolution.

# UNIT III - NUMBER SYSTEMS, LOGIC GATES AND LOGIC FAMILES

Number Systems – Decimal, Binary, Octal, Hexadecimal, 1's and 2's complements, Codes – Binary, BCD, 8421, 2421, Excess 3, Biguinary, Gray, Alphanumeric codes, Boolean theorems, Logic gates, Universal gates, Sum of Products and Product of Sums, Minterms and Maxterms, Karnaugh map and Tabulation methods.

# **UNIT IV - COMBINATIONAL LOGIC CIRCUITS**

Problem Formulation and Design of Combinational Circuits - Code - Converters, Half and Full Adders, Half and Full Subtractors, Magnitude Comparator, Decoder, Encoder, Priority Encoder, Mux/Demux.

(9)

(9)

Parity Generator and Checker.

# UNIT V – SEQUENTIAL LOGIC CIRCUITS

Flip Flops – SR, JK, T, D, Master/Slave FF, Analysis and Design of Clocked Sequential Circuits – State Minimization, State Assignment, Circuit Implementation. Counters – Ripple & Ring counter, Shift registers – SISO, SIPO, PISO, PIPO.

# TOTAL (L:45) = 45 PERIODS

(9)

# **TEXT BOOKS**:

- I. D. Roy Choudhury and Shail B. Jain, "Linear Integrated Circuits", 4th Edition, New Age International Publishers, 2018.
- 2. M. Morris Mano and Michael D.Ciletti, "Digital Design", Pearson, 5th Edition, 2013.
- 3. John. F. Wakerly, "Digital Design Principles and Practices", Pearson Education, 5th Edition, 2018.

# **REFERENCES:**

- 1. Taub and Schilling, "Digital Integrated Electronics", Mc Graw Hill, 2017.
- 2. Sergio Franco, "Design with Operational Amplifiers and Analog Integrated Circuits", 3rd Edition, Mc Graw Hill Education, 2017.
- 3. Charles H.Roth, Jr, "Fundamentals of Logic Design", 7th Edition, Jaico Books, 2013.
- 4. S Salivahanan and V S Kanchana Bhaaskaran, Linear Integrated Circuits, 3rd Edition, McGraw Hill Education, 2018.

	Mapping of COs with POs / PSOs													
COs			PSOs											
	I	2	3	4	5	6	7	8	9	10	11	12	I	2
I	3													
2		3												
3	3												2	
4			3	2									2	
5						2			2		2			
CO (W.A)	3	3	3	2		2			2		2		2	

	22BMC02 - ANATOMY A	ND HUMAN PHYSI	OLOGY (THEO	RY +	LAB)		
				L	Т	Р	С
				3	0	2	3
PRE-R	EQUISITE : NIL						
Cours	e Objectives: • To emph	de students with a y by exploring cell, tissue asize functional anatomy actions between comp alth.	e, and organ system 1 and develop a co	n funct hesive	ions. unde	rstandi	ng of
The Stu	<b>Course Outcome</b> dent will be able to	S	Cognitive Level	in	End S	ge of ( emes inatio	ter
COI	Apply the concepts of scien human anatomy and physiology.	ce in understanding	Ap		4	0%	
CO2	Identify and analyze various systems to understand their fund		An		4	0%	
CO3	Correlate the effects of majo impact on human organ system overall influence on health.		An		2	.0%	
CO4	Deduce results from phlebor techniques by performing blood samples and conducting sensory	d collection, analyzing	An			oratory ssment	
CO5	Design a functional model demonstrating understanding physiology and role within the b	of its structure,	С	Int	ernal /	Assessr	nent

### **UNIT I - BASIC ELEMENTS OF HUMAN BODY**

Cell - Cell Structure and organelles - Functions of each component in the cell. Cell membrane - Transport across membrane - Action potential (Nernst, Goldman equation), Homeostasis. Tissue: Types, Functions.

### **UNIT II - SKELETAL AND MUSCULAR SYSTEM**

Skeletal: Types of Bone and function - Physiology of Bone formation - Division of Skeleton -Types of joints and function - Types of cartilage and function. -Types of muscles - Structure and Properties of Skeletal Muscle- Changes during muscle contraction- Neuromuscular junction.

### **UNIT III - CARDIOVASCULAR AND RESPIRATORY SYSTEM**

Cardiovascular System: Structure – Conduction System of heart – Cardiac Cycle – Cardiac output. Blood: Composition - Functions - Haemostasis - Blood groups and typing. Blood Vessels - Structure and types -Blood pressure - Respiratory system: Parts of respiratory system - Respiratory physiology - Lung volumes and capacities - Gaseous exchange.

### **UNIT IV - DIGESTIVE AND EXCRETORY SYSTEMS**

Structure and functions of gastrointestinal system - secretory functions of the alimentary tract - digestion and absorption in the gastrointestinal tract - structure of nephron - mechanism of urine formation - skin and sweat gland - temperature regulation.

(9)

(9)

(9)

### UNIT V - NERVOUS AND SENSORY SYSTEM

Structure and function of nervous tissue – Brain and spinal cord – Functions of CNS – Nerve conduction and synapse – Reflex action – Somatic and Autonomic Nervous system. Physiology of Vision, Hearing, Integumentary, Olfactory systems. Taste buds.

### TOTAL (L:45 + P:30) = 75 PERIODS

(9)

### LIST OF EXPERIMENTS

- I. Identification of Blood Collection Tubes and Phlebotomy Equipments.
- 2. Collection of Blood Samples.
- 3. Identification of Blood Group.
- 4. Determination of Bleeding and Clotting Time.
- 5. Estimation of Haemoglobin.
- 6. Total RBC Count.
- 7. Total WBC Count.
- 8. Differential Count of Different WBC.
- 9. Visual Activity- Snellen's Chart and Jaeger's Chart.
- 10. Hearing Test Tuning Fork.

### **TEXT BOOKS**:

- I. Guyton & Hall, "Text Book of Medical Physiology", 13th Edition, Saunders, 2015.
- 2. Elaine. N. Marieb, "Essential of Human Anatomy and Physiology", 9th Edition, Pearson Education, New Delhi, 2018.

### **REFERENCES**:

- I. Ranganathan T S, "Text Book of Human Anatomy", S. Chand & Co. Ltd., New Delhi, 2012.
- 2. Sarada Subramanyam, K Madhavan Kutty, Singh H D, "Textbook of Human Physiology", S. Chand and Company Ltd, New Delhi, 2012.

				M	lapping	g of CC	<b>)</b> s with	POs /	PSOs					
						PC	Ds						PS	Os
COs	I	2	3	4	5	6	7	8	9	10	11	12	I	2
I	3													
2		3												
3		3		3	2									
4		3			3								3	
5					3				2	2	2		3	
CO (W.A)	3	3		3	2.7				2	2	2		3	

### 22BMC03 - SENSORS AND MEASUREMENTS Ρ С L т 3 0 0 3 **PRE-REQUISITE: 22ECC02** To provide comprehensive understanding of sensor technologies, including photoelectric and piezoelectric sensors, bio-potential electrodes. **Course Objectives:** biosensors, signal conditioning circuits, measurement bridges, and display and recording devices. Weightage of COs Cognitive **Course Outcomes** in End Semester The Student will be able to Level Examination Apply engineering principles and sensing concepts to COI 20% create effective diagnostic devices for biomedical Ap applications Analyze engineering challenges to determine suitable CO2 methods for measuring biomedical parameters using 20% An appropriate sensors and techniques. Identify and analyze appropriate sensors and CO3 40% An electrodes for specific needs. Analyze the measurement systems tailored to specific CO4 needs, demonstrating their ability to innovate and 20% An solve complex problems. Engage in independent study/ self-study by preparing a CO5 Internal Assessment Ap 5 min video on Applications of sensors

### **UNIT I - PHOTOELECTRIC AND PIEZO ELECTRIC SENSORS**

Phototube, Scintillation Counter, Photo Multiplier Tube (PMT), Photovoltaic, Photo Conductive Cells, Photo Diodes, Phototransistor, Comparison of Photoelectric Transducers. Optical Displacement Sensors and Optical Encoders. Piezoelectric Active Transducer – Equivalent Circuit and its Characteristics.

### **UNIT II - BIO POTENTIAL ELECTRODES**

Electrodes Electrolyte Interface, Half-Cell Potential, Polarization, Polarizable and Non Polarizable Electrodes, Calomel Electrode, Electrode Circuit Model, Electrode Skin-Interface and Motion Artifact. Body Surface Electrodes. Ion Exchange Membrane Electrodes, Oxygen Electrodes, CO2 Electrodes, Enzyme Electrode, ISFET for Glucose, Urea.

### UNIT III - BIOSENSORS

Biosensors: Introduction, Advantages and Limitations, Various Components of Biosensors, Biocatalysts based Biosensors, Bio-affinity based Biosensors & Microorganisms based Biosensors, Types of Membranes used in Biosensor Constructions, Electronic Nose.

### UNIT IV - SIGNAL CONDITIONINGCIRCUITS

Functions of Signal Conditioning Circuits, Preamplifiers, Concepts of Passive Filters, Impedance Matching Circuits, Isolation Amplifier. AC and DC Bridges – Wheat stone Bridge, Kelvin, Maxwell, Hay, Schering.

(9)

- (9)
- (9)

### UNIT V - DISPLAY AND RECORDING DEVICES

Multimeter, DSO, LCD/LED displays, PMMC writing systems, servo recorders, photographic recorder, magnetic tape recorder.

### TOTAL (L:45) : 45 PERIODS

(9)

### **TEXT BOOKS**:

- 1. Sawhney A K and Puneet Sawhney, "A Course in Electrical & Electronic Measurements & Instrumentation", Dhanpat Rai and Company, New Delhi, 2015.
- 2. John G. Webster, "Medical Instrumentation Application and Design", 4th Edition, Wiley India Pvt. Ltd., New Delhi, 2015.

### **REFERENCES:**

- I. Kalsi H S, "Electronic Instrumentation and Measurement", Tata McGraw Hill, 2011.
- 2. Nandini K. Jog, "Electronics in Medicine and Biomedical Instrumentation, 2nd Edition, PHI, 2013.
- 3. Harry N, Norton, "Biomedical Sensors: Fundamentals and Application", Noyes Publications, 2001.
- 4. Tatsuo Togawa, Toshiyo Tamma and P. Ake Ã-berg, "Biomedical Transducers and Instruments", CRC Press, 2018.

				M	lapping	g of CC	<b>)</b> s with	POs /	PSOs					
COs						PC	Ds						PS	Os
COS	I	2	3	4	5	6	7	8	9	10	11	12	I	2
I	3													
2		3											3	
3			3											
4				3										
5									3	3		2		
CO (W.A)	3	3	3	3					3	3		2	3	



		22ECC06 – SIGNALS AND	SYSTEMS				
				L	Т	Ρ	С
				3	0	<b>0</b> method s. series sing im	3
PRE-RE	EQUISITE: 2	2MYB01, 22MYB04					
Cours	e Objectives:	<ul> <li>To make the basic properties of sign classification.</li> <li>To learn Laplace Transform &amp; Fourier</li> <li>To know the frequency representation transform.</li> <li>To motivate the students to implement response and inputs.</li> <li>To characterize LTI systems in the distinguished domains.</li> </ul>	transform and the on of CT signals w ent the discrete tim	ir prop with F ne syst	oerties ourier œm us	series	and oulse
The Stu	<b>C</b> dent will be able	ourse Outcomes to	Cognitive Level	in	End S	emest	er
COI	given continue	ecified parameter/representation for the ous time signal/system using time domain, domain and transform domain n	Ap		2	0%	
CO2		rier Series and Transform to CT signals them from the time domain to the nain.	Ар		2	0%	
CO3		lassify the given signal/system using time uency domain and transform domain n	An		3	0%	
CO4	Analyze the re various input s	esponse of discrete-time LTI systems for signals	An		2	0%	
CO5	of the course	presentation of the application concepts for transmission of audio /image/ video/ benefit of society	U	Int	ernal A	Assessn	nent

### **UNIT I - CLASSIFICATION OF SIGNALS AND SYSTEMS**

(9)

Standard Signals: Unit impulse, unit step, unit ramp, exponential, and sinusoidal signals, Classification of Continuous and discrete time signals, Types of signals: power, energy, periodic, even and odd, Basic Operations on Signals, Basic System Properties: Linearity, Time Invariant, causality, stability and invertibility, LTI.

# UNIT II - TIME DOMAIN CHARACTERISATION OF CONTINUOUS TIME LTI SYSTEM

Classification of systems - CT systems and DT systems - Linear & Nonlinear, Time-variant & Timeinvariant, Causal & Non-causal, Stable & Unstable - Convolution Integral, Properties of continuous time LTI system-Causality, stability, Causal continuous time LTI system described by differential equations

### UNIT III- FREQUENCY DOMAIN REPRESENTATION IN CT SIGNALS

(9)

Fourier series representation of continuous time periodic signals, properties of continuous time Fourier series, Fourier transform of continuous time aperiodic signals and periodic signals, properties of continuous time Fourier transform, Laplace transform, Region of Covergence, Inverse Laplace transform.

# UNIT IV – TIME DOMAIN CHARACTERISATION OF DISCRETE TIME LTI SYSTEM

Sampling theorem (Low Pass) – Reconstruction of a Signal from its samples, aliasing, Convolution sum, properties of discrete time LTI system, Causal discrete time LTI system described by difference equations.

### UNIT V- FREQUENCY DOMAIN REPRESENTATION IN DT SIGNALS

(9)

(9)

Z Transform, Inverse Z transform – Long division – partial fraction, ROC, Properties of Z Transform: Linearity, time shifting, change of scale, Z-domain differentiation, differencing, accumulation, convolution in discrete time, initial and final value theorems.

### TOTAL (L:45) = 45 PERIODS

### TEXT BOOKS:

I. Simon S. Haykin and Barry Van Veen, "Signals and Systems,"2 Nd Edition. Wiley India, 2008(Reprint). **REFERENCES:** 

I. B. P. Lathi, "Principles of Linear Systems and Signals", Second Edition, Oxford, 2009.

2. R.E.Zeimer, W.H.Tranter and R.D.Fannin, "Signals & Systems - Continuous and Discrete", Pearson, 2007.

				M	lapping	g of CC	<b>)</b> s with	POs /	PSOs					
						PC	Ds						PS	Os
COs	I	2	3	4	5	6	7	8	9	10	11	12	I	2
I	3													2
2		3												
3		2												
4		2												2
5						I				I		I	2	
CO (W.A)	3	2				I				3		I	2	2

CNO.MO.

### 22CYB06 - ENVIRONMENTAL SCIENCE AND SUSTAINABILITY (Common to CHEM-2nd, BME-3rd, ECE-5th AND EEE-4th SEM)

	(Con	nmon to CHEM-2nd, BME-3rd, ECE-5	th AND EEE-4th	n SEM	I)		
				L	Т	P 0	C 3
				3	0	U	5
PRE-R							
Cours	e Objectives:	<ul> <li>To impart knowledge on ecosys and familiarize about sustainable materials.</li> <li>To make the students conversal renewable resources, causes of the them.</li> </ul>	e development, ca nt with the global	arbon and I	credit ndian	and g	green io of
The Stu	<b>C</b> dent will be able	Course Outcomes to	Cognitive Level	in	eighta; End S Exami	emes	ter
COI	Illustrate the biodiversity.	values and conservation methods of	Ар		2	.0%	
CO2		uses, effects of environmental pollution the preventive measures to the society.	An		2	0%	
CO3		enewable and non-renewable resources them for future generations.	An		2	.0%	
CO4		ifferent goals of sustainable development n for suitable technological advancement evelopment.	Ар		2	0%	
CO5	Execute the materials and e	sustainability practices, identify green energy cycles.	Е		2	0%	

### **UNIT I - ENVIRONMENT AND BIODIVERSITY**

Environment - scope and importance - Eco-system- Structure and function of an ecosystem - types of biodiversity- genetic - species and ecosystem diversity- Values of biodiversity - India as a mega-diversity nation - Hot-spots of biodiversity - Threats to biodiversity - habitat loss - poaching of wildlife - man-wildlife conflicts - endangered and endemic species of India - Conservation of biodiversity - In-situ and ex-situ.

### **UNIT II - ENVIRONMENTAL POLLUTION**

Pollution – Causes - Effects and Preventive measures of Water – Soil - Air - Noise Pollution - Solid waste management - methods of disposal of solid waste – various steps of Hazardous waste management - E-Waste management - Environmental protection – Air acts – water acts.

### **UNIT III - RENEWABLE SOURCES OF ENERGY**

Energy management and conservation - New Energy Sources - Different types new energy sources – Hydrogen energy – Geothermal energy - Solar energy – wind energy – biomass energy - Applications of Hydrogen energy - Ocean energy resources -Tidal energy conversion.

### UNIT IV – SUSTAINABILITY AND MANAGEMENT

(9)

(9)

(9)

Development – Factors affecting development – advantages – disadvantages – GDP - Sustainability - needs – concept - from unsustainability to sustainability - millennium development goal - Sustainable Development goals - Climate change – Concept of carbon credit – carbon footprint - Environmental management.

### UNIT V – SUSTAINABILITY PRACTICES

Zero waste and R concept - ISO 14000 Series - Environmental Impact Assessment - Sustainable habitat - Green buildings - Green materials- Sustainable energy - Non-conventional Sources - Energy Cycles-carbon cycle and carbon emission - Green Engineering - Sustainable urbanization.

### TOTAL (L:45): 45 PERIODS

(9)

### **TEXT BOOKS:**

- I. Dr. A.Ravikrishan, Envrionmental Science and Engineering., Sri Krishna Hitech Publishing Co. Pvt.Ltd., Chennai, I 5thEdition, 2023.
- 2. Anubha Kaushik and C. P. Kaushik's "Perspectives in Environmental Studies", 6th Edition, New Age International Publishers , 2018.

### **REFERENCES**:

- I. Rajagopalan, R, 'Environmental Studies-From Crisis to Cure', Oxford University Press, Third Edition, 2015.
- 2. Erach Bharucha "Textbook of Environmental Studies for Undergraduate Courses" Orient Blackswan Pvt. Ltd. 2013.

### WEB LINK:

- 1. http://www.jnkvv.org/PDF/08042020215128Amit1.pdf
- 2. https://www.conserve-energy-future.com/types-of-renewable-sources-of-energy.php
- 3. <u>https://ugreen.io/sustainability-engineering-addressing-environmental-social-and-economic-</u> issues/

				M	lapping	g of CC	)s with	POs /	PSOs					
						PC	Ds						PS	Os
COs	Ι	2	3	4	5	6	7	8	9	10	11	12	I	2
I		2												
2			2				3							
3	2		2					2						
4							3							
5						3						2		
CO (W.A)	2	2	2			3	3	2				2		



	22 <b>BMP</b> (	) - ANALOG AND DIGITAL ELECTRONICS LABO	RATC	DRY		
			L	Т	Ρ	С
			0	0	4	2
PRE-R	EQUISITE : N	IIL				
Course	e Objectives:	<ul> <li>To make the students to understand and ap applications of operation amplifier.</li> <li>To make the students to understand and apply design the combinational logic circuits &amp; sequential</li> </ul>	v boole	ean pr	rinciple	
The Stu	dent will be able	Course Outcomes to	Co	gnitiv	e Lev	el
соі	Demonstrate circuits.	the operation of various analog linear circuits & digital		Α	Ψ	
CO2	Apply boolear	laws and theorems to design different digital circuits.		۵	Ψ	
CO3	Design and an	alyze the various op-amp circuits using IC741.		Δ	'n	
CO4	Design and i digital circuits.	mplementation of different combinational & sequential		Δ	'n	
CO5	Collaborate in	teams and embracing lifelong learning.		(	C	

### **LIST OF EXPERIMENTS :**

- I. Inverting and Non-inverting amplifier
- 2. Integrator and Differentiator
- 3. Design and analysis of active filters using op-amp
- 4. Study of logic gates.
- 5. Design of Half adder and Full adder
- 6. Design of Code Converters
- 7. Design of Magnitude Comparator.
- Multiplexer and Demultiplexer using Digital ICs
   Design of Flip flops SR, JK, T, D
- 10. Design of counters.

TOTAL (P:60) = 60 PERIODS

				Μ	apping	g of CC	<b>)</b> s with	POs /	PSOs					
COs						РС	Ds						PS	Os
COS	Ι	2	3	4	5	6	7	8	9	10	11	12	I	2
Ι	3													
2	3													
3			3										2	
4			3										2	I
5									2	I	I	2		
CO (W.A)	3		3						2	I	I	2	2	I



	22B	MP02 - SENSORS AND MEASUREMENTS LABORA	TORY	,		
			L	Т	Ρ	С
			0	0	4	2
PRE-R	EQUISITE : N	IIL				
Cours	se Objective:	To Equip students with a comprehensive understanding of temperature sensors, photodiodes, phototransistors, LD various measurement methods using Hall effect transducers cells.	Rs, bri	dge ci	rcuits,	and
The Stu	dent will be able	Course Outcomes to	Co	gnitiv	e Lev	el
COI		riate sensor technologies and measurement techniques to engineering problems.		A	P	
CO2	Conduct expe results.	eriments and analyze sensor data to validate measurement		А	n	
CO3	Compare the measurement	e performance and limitations of different sensors and systems.		A	n	
CO4	Conduct inve specific applica	stigations with sensor-based measurement systems for ations.		A	n	
CO5	•	document, analyze and present the test results of the vorking both independently and in teams.		А	n	

### LIST OF EXPERIMENTS :

- I. Characteristics of Potentiometric Transducer.
- 2. Characteristics of Thermistor.
- 3. Characteristics of Thermocouple.
- 4. Characteristics of LDR.
- 5. Characteristics of Photo Diode and Photo Transistors.
- 6. Characteristics of RTD.
- 7. Characteristics of LVDT.
- 8. Measurement of unknown Resistance using Kelvin Double Bridge and Wheatstone Bridge.
- 9. Measurement of unknown Capacitance using Schering Bridge.
- 10. Measurement of unknown Inductance using Anderson Bridge.
- II. Characteristics of Hall effect Transducer.
- 12. Characteristics of strain gauge and Load cell.

TOTAL (P:60) = 60 PERIODS

				M	lapping	g of CC	<b>)</b> s with	POs /	<b>PSO</b> s					
						PC	Ds						PS	Os
COs	I	2	3	4	5	6	7	8	9	10	11	12	I	2
Ι	3												3	
2		3												
3				3										
4			3											
5									3	3				
CO (W.A)	3	3	3		3				3	3			3	



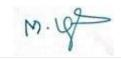
	(Commo	22MAN07-SOFT / ANALYTICA n to All Branches and Applicable for		Batch o	nly)		
				L	Т	Ρ	С
				I	0	2	0
PRE-R	EQUISITE : N	IIL					
Cours	e Objectives:	<ul><li>Improving overall language profici</li><li>To develop problem solving skills</li></ul>	, ,	al or pro	fessior	nal rea	sons
The Stu	<b>C</b> dent will be able	Course Outcomes to	Cognitive Level	С	eighta ontin essme	uous	
COI	Write gramma	tically correct and coherent sentences.	U		40	%	
CO2	Develop proble	em solving skills across all levels.	Ар		30	%	
CO3	Solve reasoning	g problems with ease.	An		30	%	

UNIT I – Verbal Competency	(5+10)
Sentence Selection-Paragraph Formation- Sentence Correction- Spellings.	
UNIT II - Aptitude	(5+10)
Clocks, Calendar, Age Problems-Problem on Trains- Problems on Numbers - Partnersh	iips.
UNIT III – Logical & Reasoning	(5+10)
Coding and Decoding - Logical Equivalent- Venn Diagram Problem.	
TOTAL (L:15, P:3	0): 45 PERIODS

	REF	FERENCES:
ĺ	١.	Dr. R.S. Aggarwal, "A Modern Approach to Verbal & Non-Verbal Reasoning", S Chand and
		Company Limited, New Delhi, 2014.
	2.	Ashish Aggarwal, "Quick Arithmetic", S Chand and Company Limited, New Delhi, 2014.

Raymond Murphy, "English grammar in use", Fourth Edition, Cambridge University, 2012.

				Ma	pping	of CC	)s witl	h <b>PO</b> s	/ PSC	)s					
	POs												PS	<b>PSO</b> s	
COs	I	2	3	4	5	6	7	8	9	10	11	12	I	2	
I									2	3					
2		2		2											
3		2		2											
<b>CO</b> (W.A)		2		2					2	3					



	22MAN07R - SOFT/ANALYTICAL SKILLS	- 111			
	(Common to All Branches and Applicable for (2023-2027	) Batch on	ly)		
		L	Т	Ρ	С
		I	0	2	0
PRE-R	REQUISITE : NIL				
Cours	<ul> <li>To improve language proficiency for personal</li> <li>To enhance students' mathematical problem-s skills</li> </ul>	-			5
	Course OutcomesCognitivThe Student will be able toLevel	' <sup>e</sup> i	eighta n Con ssessm	tinuou	IS
COI	Demonstrate effective communication skills by listening actively, speaking clearly, reading critically, U and writing coherently in contexts.		4	0%	
CO2	Develop proficiency in applying mathematical concepts of time, speed, distance, and financial calculations involving simple and compound interest.		3	0%	
CO3	Analyse logical reasoning skills through various forms of statements.		3	0%	

### UNIT I - VERBAL ABILITY

**Grammar** - Concord - Relative Clause - **Listening** - IELTS Listening (Advanced) and Gap Filling - **Speaking** - Introducing Others - Formal Conversations - **Reading** - Reading Comprehension - **Writing** - Hints Development.

### UNIT II – APTITUDE

Simple and Compound Interest - Time, Speed and Distance - Problems on Trains - Boats and Streams - Chain Rule - Time and Work - Pipe and Cisterns.

### UNIT III - REASONING

Seating Arrangements - Syllogism - Statement and Conclusion - Statement and Assumption - Statement and Course of Action.

### TOTAL(L:45) = 45 PERIODS

### **REFERENCES:**

- I. Rizvi, M. Ashraf. "Effective Technical Communication", Tata McGraw-Hill Education, 2017.
- 2. Aggarwal R S. "Quantitative Aptitude for Competitive Examinations", S. Chand Publishing Company Ltd(s)., 2022.
- 3. Sharma, Arun. "How to Prepare for Quantitative Aptitude for the CAT", Tata McGraw Hill Publishing, 2022.
- 4. Praveen R V. "Quantitative Aptitude and Reasoning", PHI Learning Pvt. Ltd., 2016.

(5+10)

(5+10)

(5+10)

	Mapping of COs with POs / PSOs													
	POs													Os
COs	Ι	2	3	4	5	6	7	8	9	10	11	12	I	2
I									2	3				
2		2		2										
3		2		2										
CO (W.A)		I		I					I	I				



		22MAN09 - INDIAN CONSTI (Common to All Branche					
			<i>&gt;)</i>	L	т	Р	С
				I	0	0	0
PRE-R	EQUISITE : N	IL					
Cours	e Objectives:	<ul> <li>To educate students to learn about</li> <li>To motivate students to understan</li> <li>To make students to understat</li> <li>To understand about District Ad Zila Panchayat.</li> <li>To encourage students to Understat</li> </ul>	d the role of Unic and about State G ministration, Mur	on Gov iovern nicipal	vernme ment. Corpo	ent. oration	and
The Stu	dent will be able	Course Outcomes to	Cognitive Level	in	End S	ge of C emest inatior	ter
COI	Gain Knowled	ge about the Constitutional Law of India.	U				
CO2	Know the Un and Prime Min	ion Government and role of President ister.	R				
CO3	Gain knowled Governor, Chi	ge about State Government and role of ef Minister.	U	Int	ernal A	Assessn	nent
CO4		he District Administration, Municipal nd Zila Panchayat.	U				
CO5	Understand commission.	the role and function of election	U				

UNIT I - THE CONSTITUTION INTRODUCTION	(3)
The History of the Making of the Indian Constitution - Preamble and the Basic Structure, interpretation - Fundamental Rights and Duties and their interpretation - State Policy Principles.	and its
UNIT II - UNION GOVERNMENT	(3)
Structure of the Indian Union - President - Role and Power - Prime Minister and Council of Mir Lok Sabha and Rajya Sabha	histers
UNIT III - STATE GOVERNMENT	(3)
Governor - Role and Power - Chief Minister and Council of Ministers - State Secretariat	
UNIT IV - LOCAL ADMINISTRATION	(3)
District Administration - Municipal Corporation - Zila Panchayat	
UNIT V - ELECTION COMMISSION	(3)
Role and Functioning - Chief Election Commissioner - State Election Commission	
	סטטו

TOTAL (L:15) : 15 PERIODS

r –	
TEX	T BOOKS:
١.	Rajeev Bhargava, "Ethics and Politics of the Indian Constitution", Oxford University Press, New Delhi, 2008.
2.	B.L. Fadia, "The Constitution of India", Sahitya Bhawan; New edition (2017).
3.	DD Basu, "Introduction to the Constitution of India", Lexis Nexis; Twenty-Third 2018 Edition.
REFI	ERENCES:
١.	Steve Blank and Bob Dorf, "The Startup Owner's Manual: The Step-by-Step Guide for Building a Great Company", K & S Ranch ISBN – 978-0984999392
2.	Eric Ries, "The Lean Startup: How Today's Entrepreneurs Use Continuous Innovation to Create Radically Successful Businesses", Penguin UK ISBN - 978-0670921607
3.	Adrian J. Slywotzky with Karl Weber, "Demand: Creating What People Love Before They Know They Want It", Headline Book Publishing ISBN - 978-0755388974
4.	Clayton M. Christensen, "The Innovator's Dilemma: The Revolutionary Book That Will Change the Way You Do Business", Harvard business ISBN: 978-142219602.
REFI	ERENCES: Web link
١.	https://www.fundable.com/learn/resources/guides/startup
2.	https://corporatefinanceinstitute.com/resources/knowledge/finance/corporate- structure/
3.	https://www.finder.com/small-business-finance-tips_
4.	https://www.profitbooks.net/funding-options-to-raise-startup-capital-for-your-business/

				M	lapping	g of CC	<b>)</b> s with	POs /	PSOs					
<b>CO</b> 2	POs												PS	Os
COs	I	2	3	4	5	6	7	8	9	10	11	12	I	2
I						3		3		2		3		
2						3		3		2		3		
3						3		3		2		3		
4						3		3		2		3		
5						3		3		2		3		
CO (W.A)						3		3		2		3		



	(Con	22ITC06 - JAVA PROGRAMI nmon to 22AIC04 ,22CSC07, 22CCC06,		TC06)			
	(			L	Т	Ρ	С
				3	0	0	3
PRE-F		NIL					
Cours	se Objectives:	<ul> <li>To understand object-oriented pr solving problems.</li> <li>To introduce the design of Graph controls.</li> </ul>			,		
The Stu	<b>C</b> Ident will be able	ourse Outcomes to	Cognitive Level	in	End S	ge of <b>C</b> emest natior	er
COI	Apply the con simple problem	cepts of classes and objects to solve is using Java	Ар		2	0%	
CO2		oops concepts like inheritance, improves code organization and ility.	An		2	0%	
CO3	Build interactiv	e applications using applets and swing	An		2	0%	
CO4		tical experiments for demonstrating dling, multithreaded applications with n.	An		4	0%	
CO5		Project for engineering applications and lual study being member of team.	An	Int	ernal A	ssessn	nent

### UNIT I -INTRODUCTION TO OOP AND JAVA FUNDAMENTALS

Object Oriented Programming - Abstraction – objects and classes - Encapsulation- Inheritance - Polymorphism- OOP in Java – Characteristics of Java – The Java Environment - Java Source File -Structure – Compilation. Fundamental Programming Structures in Java – Defining classes in Java – constructors, methods -access specifiers - static members -Comments, Data Types, Variables, Operators, Control Flow, Arrays , Strings, Packages - JavaDoc comments.

### **UNIT II - INHERITANCE AND INTERFACES**

Inheritance – Super classes- sub classes – Protected members – constructors in sub classes- the Object class – abstract classes and methods-Keywords: Static-final-this- final methods and classes – Method overloading-Method overriding-Interfaces – defining an interface, implementing interface, differences between classes and interfaces and extending interfaces

### UNIT III -EXCEPTION HANDLING AND I/O

Exceptions - exception hierarchy - throwing and catching exceptions – built-in exceptions, creating own exceptions, Stack Trace Elements. Input / Output Basics – Streams – Byte streams and Character streams – Reading and Writing Console – Reading and Writing File

(9)

(9)

### UNIT – IV –THREADS

Java Thread Model – Main Thread – Creating a Thread – Creating Multiple Threads — Thread Priorities – Synchronization – Inter thread Communication – Suspending, Resuming, and Stopping Threads – Using Multithreading.

### UNIT – V EVENT DRIVEN PROGRAMMING

Graphics programming - Frame – Components Basics of event handling - event handlers - adapter classes - actions - mouse events - AWT event hierarchy - Introduction to Swing – layout management - Swing Components – Text Fields , Text Areas – Buttons- Check Boxes – Radio Buttons – Lists- choices-Scrollbars – Windows – Menus – Dialog Boxes.

### TOTAL(L:45) = 45 PERIODS

### TEXT BOOKS:

- 1. Herbert Schildt, "Java: The Complete Reference", 11th Edition, McGraw Hill Education, New Delhi, 2019 for Units I, II, III, IV.
- 2. Herbert Schildt, "Introducing JavaFX 8 Programming", 1st Edition, McGraw Hill Education, New Delhi, 2015 for Unit V.

### **REFERENCES:**

- I. Cay. S. Horstmann, Gary Cornell, "Core Java-JAVA Fundamentals", Prentice Hall, 10th ed., 2016.
- 2. Paul Deitel, Harvey Deitel, "Java SE 8 for programmers", 3rd Edition, Pearson, 2015.3. SCJP Sun Certified Programmer for Java 6 Study Guide. 6th edition, McGraw Hill.

	Mapping of COs with POs / PSOs													
	POs												PS	Os
COs	I	2	3	4	5	6	7	8	9	10	11	12	I	2
I	3													
2		3												2
3		3												
4		3												
5		3				2			2		2	I		2
CO (W.A)	3	3				2			2		2	I		2

92 | Page

(9)

	22MEC13 -	ENGINEERING MECHANICS FOR	BIOMEDICAL E		NEER	S		
				L	Т	Ρ	С	
				3	0	0	3	
PRE-R	EQUISITE : N	IL						
		• To get exposed to the fundament	al principles of med	hanics				
		• To analyse the behaviour of the r	igid body under the	action	of fo	~ce		
Cours	e Objectives:	<ul> <li>To get exposed to the dynamic friction</li> </ul>	cs concepts and fu	ındame	ntal c	oncept	s of	
		• To introduce the concept of stres	ss and properties of	f surfac	es.			
		To learn basics of fluid mechanics	and relate it to bio	-fluids				
The Stu	<b>C</b> dent will be able	to	Cognitive Level	in E	End S	ge of <b>C</b> emest natior	er	
COI	Calculate the on particles an	resultant and equilibrant of forces acting d rigid bodies	Ap 30 %					
CO2		characteristics of the object by applying equilibrium equation and concept of	An		3(	) %		
CO3		e stress induced in the material and nent of inertia and principal moment of ous surfaces.	Ap		20	) %		
CO4	Estimate the fi mechanics laws	low characteristics fluid by applying fluid s and concepts	Ap		20	) %		
CO5		e fundamental concepts of mechanics by eam and communicate the same through ntations	U	Inte	ernal A	ssessn	nent	

### **UNIT I - BASICS AND STATICS OF PARTICLES**

Introduction – Units and Dimensions – Laws of Mechanics – Principle of Transmissibility – Lami's Theorem, Parallelogram and Triangular Law of Forces — Coplanar Forces – Rectangular Components – Equilibrium of a Particle – Equivalent Systems of Forces.

### **UNIT II - EQUILIBRIUM OF RIGID BODIES**

Free Body Diagram – Types of Supports and its Reaction Forces – Stable Equilibrium – Moments and Couples – Varignon's Theorem – Single Equivalent Force - Equilibrium of Rigid Bodies in Two Dimensions - Resolution of a Force into a Force - Couple System.

### UNIT III - DYNAMICS OF PARTICLES

Displacements, Velocity and Acceleration, Their Relationship – Newton's Laws of Motion – Work Energy Equation. Frictional Force – Laws of Colomb Friction.

### UNIT IV - MECHANICS OF SOLIDS

Rigid Bodies and Deformable Solids – Tension, Compression and Shear Stresses – Deformation of Nonrigid Bodies- Stress-Strain Curve. Centroids – Moment of Inertia – Principal Moments of Inertia of Composite Plane Areas.

(9)

(9)

(9)

Approved by Eleventh Academic Council

### UNIT V - BASICS OF FLUID MECHANICS

Fluids – Density – Pressure – Blood Pressure and Gravity – Buoyancy – Moments of Force and Stability – Movement in Water –Newton's Laws of Viscosity – Definitions and simple problems on Newtonian fluid, Non-Newtonian fluid, Euler equations and Navier Stoke's equations, Viscoelasticity, Laminar Flow, Couette Flow, Turbulent Flow and Hagen-Poiseuille equation.

### TOTAL(L:45) = 45 PERIODS

### **TEXT BOOKS**:

- 1. Dr. N. Kottiswaran, "Engineering Mechanics", 10th Edition, Sri Balaji Publisher, 2020 (Unit I, II, III, IV)
- 2. Dr. R. K. Bansal, A Text Book of Fluid Mechanics, 10th Edition, Laxmi Publications (P) Ltd., New Delhi, 2019 (Unit V).

### **REFERENCES:**

- Beer, F. Pand Johnston Jr. E. R., "Vector Mechanics for Engineers (In SI Units): Statics and Dynamics", 8th Edition, Tata McGraw-Hill Publishing Company, New Delhi, 2004.
- 2. Dr. R. K. Bansal, "A Text Book of Strength of Materials", 5th Edition, Laxmi Publications (P) Ltd., New Delhi, 2012.
- 3. Frank Bell, "Principles of Mechanics and Biomechanics", Stanley Thorne (Publishers) Ltd., 1998.
- 4. Lee Waite, "Biofluid Mechanics in Cardiovascular Systems", 1st Edition, McGraw-Hill Companies, 2006.

				M	lapping	g of CC	Os with	POs/	<b>PSO</b> s					
						PC	Ds						PS	Os
COs	I	2	3	4	5	6	7	8	9	10	11	12	I	2
Ι	3													
2	3	3											I	
3	3												I	
4	3												I	
5									3	3				
CO (W.A)	3	3							3	3			I	

		22BMC04 – BIOMEDICAL INSTR	UMENTATION				
				L	Т	Ρ	С
				3	0	0	3
PRE-R	REQUISITE : 2	2BMC03					
Cours	se Objectives:	<ul> <li>To understand the basic theory of measurement.</li> <li>To understand the fundamentals of To design Bio potential amplifiers</li> <li>To study the various non-electrication of the various biochemical</li> </ul>	of Bio potential rea for acquisition of al physiological par	cording bio sign ramete	g. nals. r meas	ureme	nt.
The Stu	<b>C</b> Ident will be able	to	Cognitive Level	in	End S	ge of <b>C</b> emest natior	er
COI	generation a analyze bio electrical	oles and concepts of bio potential nd propagation and engineering to potentials recording techniques for & non-electrical physiological easurements.	Ар		3	0%	
CO2	arrive at	analyze engineering problems to suitable techniques for the t of biomedical parameters, Artifacts	An		3	0%	
CO3	,	d interpret various physiological ith Bio potential recorder results.	An		3	0%	
CO4	Design solut amplifiers and	ions by recognizing needs of bio d filters.	С		I	0%	
CO5		nd communicate effectively as an a team of an implemented work.	Ap	Internal Assessmen			nent

### **UNIT I - BIOPOTENTIAL ELECTRODES**

Origin of Bio potential and its Propagation: Nernst equation for Membrane Resting Potential, Generation and Propagation of Action Potential, Conduction through Nerve to Neuromuscular Junction. Bio Electrodes: Electrode-electrolyte Interface, Electrode-skin Interface, Half-cell Potential, Impedance, Polarization effects of Electrode – Non Polarizable Electrodes, Types of Electrodes - Surface, Needle and Micro electrodes and their equivalent circuits. Recording problems - Measurement with two electrodes.

### **UNIT II - BIOPOTENTIAL MEASUREMENTS**

Bio Signal Characteristics – Frequency and Amplitude ranges. ECG – Einthoven's Triangle, Standard 12 lead system, Block Diagram. Measurements of Heart Sounds - PCG. EEG – 10-20 electrode system, Unipolar, Bipolar and Average Mode, Functional Block Diagram. EMG – Unipolar and Bipolar mode, Block Diagram, EOG and ERG.

### **UNIT III - BIOPOTENTIAL AMPLIFIER**

Need for Bio-amplifier - Single ended Bio-amplifier, Instrumentation Amplifier, Differential Bio-amplifier, Right leg driven ECG amplifier. Bandpass Filtering, Isolation Amplifiers – Transformer, Optical Isolation, Isolated DC Amplifier and AC Carrier Amplifier, Artifacts and Removal.

(9)

(9)

### UNIT IV - NON-ELECTRICAL PHYSIOLOGICAL PARAMETER MEASUREMENT (9)

Temperature, Respiration Rate and Pulse Rate Measurements, Plethysmography, Pulse Oximetry, Blood Pressure: Direct Methods - Pressure Amplifiers - Systolic, Diastolic, Mean Detector Circuit, Indirect Methods - Auscultatory Method, Oscillometric Method, Ultrasonic Method. Blood flow - Electromagnetic and Ultrasound Blood flow Measurement. Cardiac output Measurement- Indicator dilution, Dye dilution and Thermodilution method.

### **UNIT V - BIOCHEMICAL MEASUREMENT**

Biochemical Sensors - pH, pO2 and pCO2, Ion Selective Field Effect Transistor (ISFET), Immunologically sensitive FET (IMFET), Blood Glucose Sensors - Blood Gas Analyzers, Spectrophotometer, Blood Cell Counter, Auto analyzer.

# TOTAL (L:45) = 45 PERIODS

(9)

### **TEXT BOOKS**:

- 1. Joseph J. Carr and John M. Brown, "Introduction to Biomedical Equipment Technology", 4th Edition, Pearson Education, 2014.
- 2. John G. Webster, "Medical Instrumentation Application and Design", 4th Edition, John Wiley and Sons, New York, 2009.

### **REFERENCES**:

- 1. Khandpur R. S, "Handbook of Biomedical Instrumentation", 3rd Edition, Tata McGraw Hill, New Delhi, 2014.
- 2. L.A Geddes and L. E. Baker, "Principles of Applied Biomedical Instrumentation", 3rd Edition Reprint, John Wiley and Sons, 2008.
- 3. Leslie Cromwell, Fred J. Weibell, Erich A. Pfeiffer, "Biomedical Instrumentation and Measurements", 2nd Edition, Pearson Education India, 2015.
- 4. Myer Kutz, "Standard Handbook of Biomedical Engineering & Design", McGraw-Hill Publisher, 2003.

	Mapping of COs with POs / PSOs														
						PC	Ds						PS	Os	
COs	I	2	3	4	5	6	7	8	9	10	11	12	I	2	
I	3														
2		3													
3				3											
4			3										3		
5									3	2			3		
CO (W.A)	3	3	3	3					3	2			3		

Mar

### 22BMC05 – BIOSIGNAL PROCESSING L т Ρ С 3 0 0 3 **PRE-REQUISITE : 22ECC06** • Introduce various types of transmission lines and analyze the lumped circuit model of a transmission line and their characteristics. To find SWR, Reflection Coefficient and impedance matching using Smith Chart. **Course Objectives:** To investigate the propagation of electromagnetic waves in Parallel plane, Rectangular and Circular waveguides. To illustrate about the basic RF components Weightage of COs Cognitive **Course Outcomes** in End Semester The Student will be able to Level Examination Apply fundamental principles of Electromagnetic COI 30% theory to derive problems in transmission lines. Ap Perform impedance matching to reduce losses in CO2 30% Ap transmission lines Analyze guided wave propagation in different An CO3 20% structures and calculate characteristic parameters. Comprehend the basic concepts of RF components CO4 and use them in modern communication systems. An 20% Make an oral presentation on topics related to CO5 transmission lines and broadcast standards and acquire Internal Assessment Ap skills require for sustained lifelong learning.

### **UNIT I - TRANSMISSION LINE THEORY**

Line Parameters, The transmission line – general solution, Physical significance of the equation, Wavelength and velocity of wave propagation, Waveform distortion, The distortion less line, the telephone cable, Loading of Transmission Line, Line not terminated in Z0- Reflection coefficient, Open circuit and short circuit line, Reflection factor and Reflection loss, Insertion Loss.

### UNIT II - IMPEDANCE MATCHING

Standing waves and standing wave ratio, Impedance matching- Half wavelength and Quarter wave transformer, single stub matching and Double stub matching. Smith chart, Applications - Measurement of VSWR, impedance, single stub and double stub using smith chart.

### UNIT III - GUIDED WAVES

Wave between the parallel planes, Transmission of TM waves between Parallel planes – Transmission of TE waves between Parallel planes. Transmission of TEM waves between Parallel planes –Velocities of the waves. Characteristic impedance of parallel plane.

### UNIT IV - RECTANGULAR AND CIRCULAR WAVEGUIDES

Applications of Maxwell's equations to the rectangular waveguide, TM waves in Rectangular waveguide, TE waves in Rectangular waveguide, Dominant mode in Rectangular waveguide - TM waves in Circular waveguide, TE waves in Circular waveguide , Dominant mode in Circular waveguide.

(9)

(9)

(9)

### UNIT V - RF COMPONENTS

Active RF components: Semiconductor basics in RF, bipolar junction transistors, RF Field Effect Transistors, High Electron Mobility Transistors Basic concepts of RF design, Mixers, Low Noise Amplifiers, Voltage Control Oscillators, Power Amplifiers, Transducer power gain and stability considerations.

### TOTAL (L:45) = 45 PERIODS

### **TEXT BOOKS:**

- I. John D Ryder, "Networks, lines and fields", 2nd Edition, Prentice Hall India, 2015.
- 2. Mathew M. Radmanesh, "Radio Frequency & Microwave Electronics", Pearson India, First Edition, 2015.

### **REFERENCES:**

I. Reinhold Ludwig and Gene Bogdanov," RF Circuit Design – Theory and Applications", Pearson Education Asia, 2nd Edition, 2009.

2. D. K. Misra, "Radio Frequency and Microwave Communication Circuits- Analysis and Design", John Wiley & Sons, 2004.

3. E. C. Jordan and K. G. Balmain, "Electromagnetic Waves and Radiating Systems", Pearson Education India, 2015.

4. G. S. N Raju, "Electromagnetic Field Theory and Transmission Lines Pearson Education", 1st Edition 2005.

	Mapping of COs with POs / PSOs														
COs						РС	Os						PS	Os	
	Ι	2	3	4	5	6	7	8	9	10	11	12	I	2	
I	3														
2	2	3											2		
3		3											3		
4	3														
5						3		2	3	3		3			
CO (W.A)	2.6	3				3		2	3	3		3	2.5		



		22BMC06 – BIOCONTROL	SYSTEM				
				L	т	Ρ	С
				3	0	2	4
PRE-R	EQUISITE : I	NIL					
		• To study the mathematical techniques	for analysis of give	en syst	em.		
		• To study the given system in time dom	nain analysis.				
Cours	e Objectives:	• To study the stability analysis of the given the stability analysis of the given by the stability analysis of the given by the stability of the stability analysis of the stability and the stability analysis of the stability	ven system.				
		<ul> <li>To study the given system in frequency</li> </ul>	y domain analysis.				
		<ul> <li>To study the concept of physiological</li> </ul>	control system.				
The Stu	<b>C</b> dent will be able	<b>Course Outcomes</b> to	Cognitive Level	in	End S	ge of <b>C</b> emest inatior	ter
COI		wledge of engineering and mathematics athematical models for classical control	Ap		3	0%	
CO2	Identify and conventional	analyze the time responses of control system.	An		3	0%	
CO3		complex problems in physiological ns time domain, frequency domain and sis.	An		3	0%	
CO4	0	vestigate the stability of control systems me response and frequency response	С		I	0%	
CO5	to preser	ctively to communicate as an individual nt the outcome of the work in a team.	Ap	Int	ernal A	Assessn	nent

### **UNIT I - CONTROL SYSTEM MODELING**

Terminology and Basic Structure of Control System, Example of a Closed Loop System, Transfer Function, Modeling of Electrical Systems, Translational and Rotational Mechanical Systems, Block Diagram and Signal Flow Graph Representation of Systems, Reduction of Block Diagram and Signal Flow Graph, Conversion of Block Diagram to Signal Flow Graph. Need for Modeling Physiological System.

### **UNIT II - TIME RESPONSE AND STABILITY ANALYSIS**

Step and Impulse Responses of First Order and Second Order Systems - Time Domain Specifications of First and Second Order Systems - Steady State Error Constants. Introduction to PI, PD and PID Controllers.

### **UNIT III - STABILITY ANALYSIS**

Definition of Stability, Routh - Hurwitz Criteria of Stability, Root Locus Technique - Construction of Root Locus and Study of Stability.

### **UNIT IV - FREQUENCY RESPONSE ANALYSIS**

Frequency Response, Nyquist Stability Criterion, Nyquist Plot and Determination of Closed Loop Stability, Definition of Gain Margin and Phase Margin, Bode plot, Determination of Gain Margin and Phase Margin using Bode plot, use of Nichol's chart to compute Frequency and Bandwidth.

(9)

(9)

(9)

### UNIT V - PHYSIOLOGICAL CONTROL SYSTEM

(9)

Example of Physiological Control System, Difference between Engineering and Physiological Control Systems, Generalized System Properties, Models with Combination of System Elements, Linear Models of Physiological Systems - Examples, Introduction to Simulation. Illustration with Real Time Applications.

### TOTAL (L:45) : 45 PERIODS

### **TEXT BOOKS:**

- I. J. Nagarath and M. Gopal, "Control Systems Engineering", New Age International Publishers, September, 2021.
- 2. Michael C K Khoo, "Physiological Control Systems", IEEE Press, Prentice Hall India, 2005.

### **REFERENCES:**

- I. Salivahanan S. Rengaraj R. and Venkatakrishnan G. R., "Control Systems Engineering", Pearson Education India, 2015.
- 2. Benjamin C. Kuo, "Automatic Control Systems", Prentice Hall of India, 1995.
- 3. Ogata, Katsuhiko and Yanjuan Yang, "Modern Control Engineering", Vol 4, Prentice-Hall, 2002.

				1	Марріі	ng of C	COs wi	th POs	s / PSC	s				
~~~							POs						PSOs	
COs	I	2	3	4	5	6	7	8	9	10	11	12	Ι	2
Ι	3													
2		3		3										
3		3												
4			3											
5					3				3			3		2
<b>CO</b> (W.A)	3	3	3	3	3				3			3		2

Marill

	22	BMC07 – BIOMATERIALS AND AR	TIFICIAL ORGA	NS			
				L	Т	Ρ	С
				3	0	0	3
PRE-R	EQUISITE : 2	2BMC02					
-		• To study the characteristics and	classification of bio	mater	ials		
		• To understand the response of b	iomaterials in living	g syste	em		
Cours	e Objectives:	<ul> <li>To learn about the polymer replacements.</li> </ul>	ic materials and	comp	oosites	in t	issue
		<ul> <li>To study the soft and hard tissue</li> </ul>	•				
		• To know the compatibility and	functioning of arti	ificial	organs	inside	the
		living system.			• • • •		
The Stu	<b>C</b> dent will be able	to	Cognitive Level	in	End S	ge of ( emest inatio	ter
соі	Apply the pri used in medica	nciples and properties of biomaterials al applications.	Ap		3	0%	
CO2		owledge of biomaterials and artificial lve practical problems in the medical	Ap		2	.0%	
CO3		properties and select appropriate ased on their mechanical, chemical, and perties.	An		3	0%	
CO4	organs and implementatio		An		2	.0%	
CO5	•	he ethical, regulatory and safety s related to the use of biomaterials and s.	U	Int	ernal /	Assessr	nent

### UNIT I – BIO-MATERIALS STRUCTURE AND BIO-COMPATIBILITY

(9)

(9)

(9)

Definition and Classification of Bio-materials, Mechanical Properties of Biomaterials, Structure Property Relationship of Biological and Biomaterials Viscoelasticity, Wound Healing Process, Body Response to Implants, Blood Compatibility, Carcinogenicity.

### UNIT II – IMPLANT MATERIALS I

Metallic Implant Materials: Stainless Steels, Cobased Alloys, Ti-Based Alloys, Dental Metals, Deterioration of Metallic Implant Materials. Ceramic Implant Materials: Structure–Property Relationship of Ceramics, Aluminum Oxides, Zirconia, Hydroxyapatite, Glass Ceramics, Carbons. Bio Dissolvers.

### UNIT III – IMPLANT MATERIALS II

Polymerization, Polyamides, Acryrilic Polymers, Rubbers, High Strength Thermoplastics, Deterioration of Polymers, Bio Polymers: Collagen and Elastin. Composites – Structure, Mechanics, Biocompatibility, Applications. Materials for Ophthalmology: Contact Lens, Intraocular Lens.

## **UNIT IV – TISSUE REPLACEMENT IMPLANTS**

Soft Tissue Replacements, Sutures, Surgical Tapes, Adhesive, Percutaneous and Skin Implants, Maxillofacial Augmentation, Vascular Grafts, Hard Tissue Replacement Implants, Internal Fracture Fixation Devices, Joint Replacements.

## **UNIT V – ARTIFICIAL ORGANS**

Blood Substitutes, Artificial Skin, Artificial Heart, Prosthetic Cardiac Valves, Artificial Lung (Oxygenator), Artificial Kidney (Dialyser Membrane), Artificial Pancreas, Dental Implants.

## TOTAL (L) = 45 PERIODS

### **TEXT BOOKS:**

- 1. Sujata V. Bhatt, "Biomaterials", 7th Edition, Narosa Publishing House, 2005.
- 2. Michael Lysaght, Thomas J Webster, "Biomaterials for Artificial Organs", Elsevier Science, 2018.

### **REFERENCES:**

- I. Park Joseph D.Bronzino, "Biomaterials-Principles and Applications", CRC Press, 2003.
- 2. J. Park, "Biomaterials: An Introduction", Springer Science & Business Media, 2012.
- 3. Myer Kutz, "Standard Handbook of Biomedical Engineering & Design", McGraw-Hill, 2003.

				ľ	Марріі	ng of C	COs wi	th POs	s / PSC	)s				
<b>60</b> -							POs						PS	<b>O</b> s
COs	I	2	3	4	5	6	7	8	9	10	11	12	I	2
I	3												2	
2			3										3	
3		3											2	
4		3											2	
5									2	2	2	2	2	
CO (W.A)	3	3	3						2	2	2	2	2.2	

(9)

### 22ITP04 - JAVA PROGRAMMING LABORATORY (Common to 22AIP03, 22CSP06, 22CCP05, 22CIP05 and 22ITP04) L Ρ С т 3 0 0 3 **PRE-REQUISITE : NIL Course Objective:** To learn Java Programming concepts and develop applications based on Java. **Course Outcomes** Cognitive Level The Student will be able to COI Apply the concepts of Java to solve problems Ap CO2 Analyze the efficiency of using appropriate programming constructs. An Demonstrate the usage of different programming structures through CO3 Ap example programs CO4 Develop simple applications using swing. С Engage in independent study and learn to use Java for real time CO5 An applications.

### LIST OF EXPERIMENTS

- 1. Write simple Java programs using operators, arrays and control statement
- 2. Programs using Static, final and this keyword.
- 3. Demonstrate the concepts of inheritance
- 4. Programs illustrating overloading and overriding methods in Java
- 5. Programs to use packages and Interfaces in Java.
- 6. Implement exception handling and creation of user defined exception.
- 7. Implement program to demonstrate multithreading and inter thread communication.
- 8. Write a program to perform file operations
- 9. Develop Applications using Swing Layouts.

### TOTAL (P:60) = 60 PERIODS

### HARDWARE OR SOFTWARE REQUIREMENT:

### HARDWARE:

- I. LAN System with 33 nodes (OR) Standalone PCs 33 Nos.
- 2. Printers 3 Nos.

### SOFTWARE:

I. Java / Equivalent Compiler

	Mapping of COs with POs / PSOs														
						PC	Ds						PS	Os	
COs	I	2	3	4	5	6	7	8	9	10	11	12	I	2	
I	3													2	
2		3												2	
3	3													2	
4			3											2	
5						2			2					2	
CO (W.A)	3	3	3			2			2					2	

	2	22BMP03 - BIOSIGNAL PROCESSING LABORATOR	RY			
			L	Т	Ρ	С
			0	0	4	2
PRE-R	EQUISITE : N	IIL				
Cours	e Objectives:	<ul> <li>To make the students to understand the characteristic filters.</li> <li>To analyze the ECG and EEG Signal Processing.</li> </ul>	cteristi	cs and	desig	n of
The Stu	dent will be able	Course Outcomes to	Co	gnitiv	e Leve	əl
COI	Demonstrate	the various signal concepts.		A	Ρ	
CO2	Apply DFT an	d FFT for the analysis of biomedical signals.		A	Ρ	
CO3	Design and sir	nulate digital IIR filters & FIR filters for biosignals.		А	n	
CO4	Examine the processing.	performance of ECG and EEG data acquisition and		А	n	
CO5	Collaborate ir	n interdisciplinary teams and embracing lifelong learning.		А	Ρ	

### LIST OF EXPERIMENTS :

- 1. (a)Representation of Basic Signals (Sine, Cosine, Unit impulse, Unit Step, Square, Exponential, Sawtooth)
  - (b) Introduction of various Biomedical Signals (ECG, EEG, EMG).
- 2. DFT and FFT computation of Biosignals.
- 3. Digital IIR Butterworth filter-LPF & HPF.
- 4. Digital IIR Chebyshev filter-LPF & HPF.
- 5. FIR Filter Design Using Windowing Technique.
- 6. Up sampling and down sampling.
- 7. Design of IIR filter for ECG signal.
- 8. Event Detection: QRS in ECG.
- 9. Event Detection: Alpha activity in EEG.
- 10. Separation of Mixtures of Signals using PCA and ICA.

TOTAL (P:60) = 60 PERIODS

	Mapping of COs with POs / PSOs														
						PC	Ds						PS	Os	
COs	Ι	2	3	4	5	6	7	8	9	10	11	12	I	2	
I	3														
2	3														
3			3												
4				3											
5									2			2	I	I	
CO (W.A)	3		3	3					2			2	I	I	



	22BM	904 – BIOMEDICAL INSTRUMENTATION LABOR		RY		
			L	Ρ	С	
			0	0	4	2
PRE-R	EQUISITE : N	IIL	1		<u> </u>	
Cours	e Objectives:	<ul> <li>To design preamplifiers and amplifiers for various bio s</li> <li>To learn measurement of physiological parameters.</li> <li>To understand the measurement of biochemical parameters.</li> <li>To impart knowledge on designing of bio signal acquisit</li> <li>To measure various non-electrical parameters.</li> </ul>	neters. Ition sy			itable
The Stu	dent will be able	Course Outcomes to	C	ogniti	ve Lev	vel
COI		d analyze blood pressure accurately using a ometer and other physiological parameters with ducers.		A	Nn	
CO2	measure hea	analyze the circuits to detect QRS complexes and rt rate, pulse rate, pH, conductivity, and SPO2 using ransducers and measurement techniques.		A	۸n	
CO3		performance of optical isolation amplifiers and plexing and demultiplexing circuits for processing signals.			E	
CO4	and filtering	amplifiers and amplifiers with impedance matching capabilities to acquire and process ECG, EMG, and removing artifacts like power line interference.		(	C	
CO5	ensuring acc	d test comprehensive bio measurement systems, curate and reliable detection, amplification, and t of bio signals and physiological parameters.		A	\n	

### LIST OF EXPERIMENTS

- 1. Design a suitable circuit to detect QRS complex and measure heart rate.
- 2. Design of pre amplifiers to acquire bio signals along with impedance matching circuit using suitable ICs.
- 3. Design of ECG amplifiers with appropriate filter to remove power line and other artifacts.
- 4. Design of EMG amplifier.
- 5. Design of frontal EEG amplifier.
- 6. Design and study the characteristics of optical isolation amplifier.
- 7. Measurement of blood pressure using sphygmomanometer.
- 8. Design a Multiplexer and Demultiplexer for any two bio signals.
- 9. Measurement of pulse rate using photo transducer.
- 10. Measurement of pH and Conductivity.
- 11. Measurement of SPO<sub>2</sub>

TOTAL (P: 60) = 60 PERIODS

Mapping of COs with POs / PSOs														
COs	POs												PSOs	
	Ι	2	3	4	5	6	7	8	9	10	11	12	I	2
I	3					3								
2		3		3										
3			3			3							3	
4				3				3						
5						3		3						
CO (W.A)	3	3	3	3		3		3					3	

MOR

	(Comn	22MAN08- SOFT / ANALYTICA non to All Branches and Applicable for		-	y)			
	•	<u>.</u>	<u> </u>	L	T	Ρ	С	
				I	0	2	0	
PRE-R		41L						
<u> </u>		• To recollect the functional under	standing of bas	ic gramma	r and	its stru	ucture	
Cours	e Objectives:	logical rea	soning	g abilit	y			
	C	ourse Outcomes	Cognitive		•	age of		
The Stu	dent will be able	to	Level	Continu	test		ment	
COI	Construct the	sentences with basic grammar.	U		409	%		
CO2	Analyze quan solutions.	titative aptitude problems and find	Ар	30%				
CO3	Develop the a reasoning.	bility to solve problems through logical	An		30	%		

UNIT I - VERBAL	(5+10)
Articles - Fill in the blanks - Grammatical Error - Sentence improvement	
UNIT II - APTITUDE	(5+10)
Speed and Distance-Time and Work- Mixture And Alligations- Permutation and Combinatio	ons
UNIT III - LOGICAL AND REASONING	(5+10)
Seating Arrangement- Directions and Distance- Non verbal Reasoning	

#### TOTAL (L:45) = 45 PERIODS

- 1. Murphy, Raymond. English Grammar in Use. Fourth Edition, Cambridge University, 2012.
- 2. Dr. R.S. Aggarwal. A Modern Approach to Verbal & Non-Verbal Reasoning. S Chand and Company Limited, New Delhi, 2014.
- 3. Aggarwal, Ashish. *Quick Arithmetic*. S Chand and Company Limited, New Delhi, 2014.

				٢	lapping	g of CC	Ds witł	n POs /	PSOs					
COs	POs											PSOs		
	I	2	3	4	5	6	7	8	9	10	П	12	I	2
I									2	3				
2		2		2										
3		2		2										
CO (W.A)		2		2					2	3				



	22	MAN08R - SOFT/ANALYTICA	AL SKILLS – IV				
	(Common t	o All Branches and Applicable for	· (2023-2027 Batc	h only	<b>'</b> )		
				L	Т	Ρ	С
				I	0	2	0
PRE-R	EQUISITE : NIL						
Cours	e Objectives:	o enhance the ability to communication contexts. o develop quantitative aptitude and			ely acr	OSS	
The Stu	<b>Course</b> dent will be able to	e Outcomes	Cognitive Level	in	Con	ge of C tinuou ent To	S
соі		cy to communicate accurately, opriately in various academic, cial contexts.	U	40%			
CO2	Solve quantitative confidence.	Ар		3	0%		
CO3	Draw valid conclus problems.	ions, identify patterns, and solve	An		3	0%	

#### UNIT I – VERBAL ABILITY

**Grammar** - Sentence Completion – Sentence Improvement - Error Spotting - Listening - TOEFL Listening Practice Tests - **Speaking** – Interview Skills - **Reading** - GRE Reading Passages - **Writing** -Paragraph Writing.

#### UNIT II – APTITUDE

Probability - Permutations and Combinations - Data Interpretation on Multiple Charts - Mensuration - Area, Shapes, Perimeter - Races and Games.

#### UNIT III - REASONING

Data Sufficiency - Mathematical Operations - Pattern Completion - Cubes - Embedded Images.

TOTAL(L:45) = 45 PERIODS

(10+5)

(10+5)

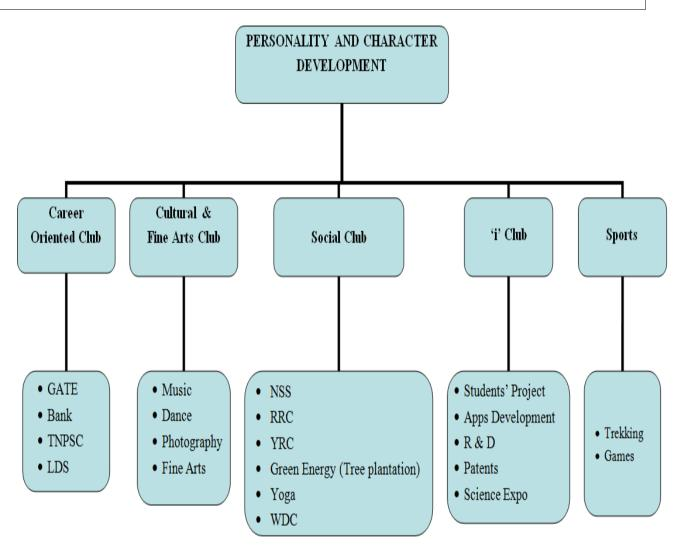
(10+5)

- I. Rizvi, M.Ashraf. "Effective Technical Communication", Tata McGraw-Hill Education, 2017.
- 2. Aggarwal R S. "Quantitative Aptitude for Competitive Examinations", S.Chand Publishing Company Ltd(s)., 2022.
- 3. Sharma, Arun. "How to Prepare for Quantitative Aptitude for the CAT", Tata McGraw Hill Publishing, 2022.
- 4. Praveen R V. "Quantitative Aptitude and Reasoning", PHI Learning Pvt. Ltd., 2016.

	Mapping of COs with POs / PSOs													
	POs											PSOs		
COs	I	2	3	4	5	6	7	8	9	10	11	12	I	2
I									2	3				
2		2		2										
3		2		2										
CO (W.A)		2		2					2	3				



# 22GED01 – PERSONALITY AND CHARACTER DEVELOPMENT L T P C 0 0 I 0 PRE-REQUISITE : NIL



#### \*LDS - Leadership Development Skills

Career Oriented Club	Cultural & Fine Arts Club	Social Club	ʻi' club	Sports
<ul> <li>To provide support for identifying specific career field of interests and career path</li> <li>To provide support for preparing for competitive exams</li> </ul>	<ul> <li>To bring out the hidden talent of students in music, dance and other fine arts.</li> <li>To promote photography skill among the students</li> <li>To develop and enhance the performance of students by participating in various events.</li> <li>To inculcate managerial capabilities such as event management and stage organization.</li> </ul>	<ul> <li>To create social awareness and develop a sense of social and civic responsibility</li> <li>To inculcate socially and environmentally sound practices and be aware of the benefits</li> <li>To encourage the students to work along with the people in rural areas, thereby developing their character, social consciousness, commitment, discipline and being helpful towards the community.</li> </ul>	<ul> <li>To inculcate the basic concepts of innovation</li> <li>To foster the networking between students, build teams, exchange ideas, do projects and discuss entrepreneurial opportunities.</li> <li>To enrich the academic experience, build competencies and relationships beyond the classroom</li> </ul>	<ul> <li>To provide opportunities to excel at sports</li> <li>To promote an understanding of physical and mental well-being through an appreciation of stress, rest and relaxation.</li> <li>To develop an ability to observe, analyze and judge the performance of self and peers in sporting activities.</li> <li>To develop leadership skills and nurture the team building qualities.</li> <li>To provide opportunities to explore nature and educating about the purity of nature</li> <li>To improve physical and mental health.</li> </ul>

OUTCOMES : At t	he end of this course, the	students will be able to		
career of their		responsive qualities by applying acquired knowledge. •Build character, social consciousness,	knowledge in creating better solutions that meet new requirements and	<ul> <li>that contribute to the organizational effectiveness</li> <li>Take part an active role in their personal wellness (emotional, physical, and spiritual) that supports a healthy lifestyle</li> </ul>

#### TOTAL [2 x (P: 15)]: 30 PERIODS

(Cumulatively for Two Semesters)

CNO.MO.

	22BMC08 - M	ICROPROCESSORS AND MICROC	ONTROLLERS I	NTEF	RFAC	ING	
				L	Т	Ρ	С
				3	0	0	3
PRE-R	EQUISITE: 22	2BMC01					
Cours	e Objectives:	<ul> <li>To make the students to Under architectures, and functionalities of their associated peripherals.</li> <li>To make the students to Develop a language programs to solve real-v debugging including those involving bid</li> </ul>	microprocessors, and implement ass world problems,	micro embly	ocontr and I	ollers, nigher-	and level
The Stu	<b>C</b> dent will be able	<b>Course Outcomes</b> to	Cognitive Level	in E	End S	ge of <b>C</b> emest natior	er
COI	Microcontroll	knowledge of Microprocessor and ers architectures and their instruction op assembly programs.	Ар		4	0%	
CO2		functioning of Microprocessor and er systems, including interrupt handling l interfacing.					
CO3	Analyze the Microcontroll	performance and efficiency of different er.	An		I	5%	
CO4	Develop skil debug using №	ls to program Microcontrollers and IPLAB X IDE.	An		5	5%	
CO5	Apply knowl using biosense	edge to design and develop projects ors.	С	Inte	ernal A	ssessn	ient

#### UNIT I – 8085 MICROPROCESSOR

Introduction – Pin Configuration – Architecture of 8085 – Interrupts - Addressing Modes – Instruction Set, Timing diagram of 8085.

#### UNIT II – 8051 MICROCONTROLLER

Architecture of 8051 – Signals – Memory Organization - Interrupts – Counters and Timers - Serial communication.

#### UNIT III – 8051 PROGRAMMING

8051 Addressing mode – Instruction Set – Timer Programming – Serial Port programming – Interrupt Programming.

#### UNIT IV – PIC MICROCONTROLLER

PIC 16F877 Microcontroller Architecture - Memory organization - Interrupts - Timer/Counter Compare/Capture/PWM modules (CCP) - Master Synchronous Serial Port module (MSSP) - MPLAB X IDE.

(9)

(9)

(9)

#### UNIT V - PIC EXTERNAL INTERFACING

LCD & Keyboard Interfacing - ADC, DAC & LM35 Temperature Sensor Interfacing - External Memory Interface - Servo Motor Interfacing. Interfacing Protocols - SPI, I2C, Biosensors interfacing.

#### TOTAL(L:45) = 45 PERIODS

#### **TEXT BOOKS**:

- 1. Senthilkumar, Saravanan, Jeevanantham, Shan "Microprocessor & Interfacing", Oxford University Press, 2012.
- 2. John B Peatman, "Design with PIC Microcontrollers", 23rd Impression, Pearson Education Asia, 2013.

#### **REFERENCES**:

- 1. Ramesh S. Gaonkar, 'Microprocessor Architecture Programming and Application', 6th Edition, Penram International (P) Ltd., Mumbai, 2013.
- 2. Mohamed Ali Mazidi, Janice Gillispie Mazidi, Rolin McKinlay, "The 8051 Microcontroller and Embedded Systems: Using Assembly and C", 2nd Edition, Pearson Education, 2011.

#### WEB LINK:

I. https://onlinecourses.nptel.ac.in/noc20\_ee42/preview

	Mapping of COs with POs / PSOs													
						PC	Ds						PSOs	
COs	Ι	2	3	4	5	6	7	8	9	10	11	12	I	2
I	3													
2		3												
3				3										
4					3									3
5									3		2		3	
CO (A.W)	3	3		3	3				3		2		3	3

		22BMC09 – RADIOLOGY EQ	UIPMENT							
				L	Т	Ρ	С			
				3	0	0	3			
PRE-R	EQUISITE: N	IL								
		• To understand the generation of X-ra	y and its uses in M	edical	imagin	g				
		• To describe the principle of Compute	ed Tomography.							
Cours	e Objectives:	• To know the techniques used for visu	ualizing various sections of the body.							
		dio diagnostic equip	oment	in Ima	ging.					
		• To discuss the radiation therapy techn	niques and radiation	n safet	y.					
The Stu	Course Outcomes     Cognitive Level     Weight in End Exar									
соі		owledge of the fundamental principles of ng techniques for efficient healthcare.	Ap		3	0%				
CO2	Analyze the modalities.	need for different medical imaging	An		3	0%				
CO3	Correlate the a given clinica	e most suitable diagnostic technique for l case.	An		2	0%				
CO4	modalities rel	biological effects of medical imaging ated to human safety.	Е		2	0%				
CO5			and An Internal Assoc							

#### UNIT I – X RAYS

Nature of X-Rays- X-Ray Absorption – Tissue Contrast. X- Ray Equipment (Block Diagram) – X-Ray Tube, The Collimator, Bucky Grid, Power Supply, Digital Radiography - Discrete Digital Detectors, Storage Phosphor And Film Scanning, X-Ray Image Intensifier Tubes – Fluoroscopy – Digital Fluoroscopy. Angiography, Cine Angiography. Digital Subtraction Angiography. Mammography. X-Ray types.

#### UNIT II - COMPUTED TOMOGRAPHY

(9)

(9)

(9)

Principles of Tomography, CT Generations, X- Ray Sources- Collimation- X- Ray Detectors – Viewing Systems – Spiral CT Scanning – Ultra Fast CT Scanners – CT Scan slices. Image Reconstruction Techniques – Back Projection And Iterative Method.

#### UNIT III – MAGNETIC RESONANCE IMAGING

Fundamentals of Magnetic Resonance- Properties of Electromagnetic Waves : Speed , Amplitude, Phase, Orientation And Waves In Matter - Interaction of Nuclei With Static Magnetic Field And Radio Frequency Wave- Rotation And Precession – Induction of Magnetic Resonance Signals – Bulk Magnetization – Relaxation Processes TI And T2. Block Diagram Approach of MRI System – System Magnet (Permanent, Electromagnet And Superconductors), Generations of Gradient Magnetic Fields, Radio Frequency Coils (Sending And Receiving), Shim Coils, Electronic Components, fMRI.

#### UNIT IV – NUCLEAR IMAGING (9)

Radioisotopes- Alpha, Beta, And Gamma Radiations. Radio Pharmaceuticals. Radiation Detectors – Gas Filled, Ionization Chambers, Proportional Counter, GM Counter And Scintillation Detectors, Gamma Camera – Principle of Operation, Collimator, Photomultiplier Tube, X-Y Positioning Circuit, Pulse Height Analyzer. Principles of SPECT and PET

#### **UNIT V – RADIATION THERAPY AND RADIATION SAFETY**

(9)

Radiation Therapy – Linear Accelerator, Telegamma Machine. SRS – SRT – Recent Techniques In Radiation Therapy – 3D CRT – IMRT – IGRT and Cyber Knife – Radiation Measuring Instruments Dosimeter, Film Badges, Thermo Luminescent Dosimeters – Electronic Dosimeter – Radiation Protection In Medicine – Radiation Protection Principles

#### TOTAL (L:45) : 45 PERIODS

#### TEXT BOOKS:

- 1. Isaac Bankman, I. N. Bankman, "Handbook of Medical Imaging: Processing and Analysis (Biomedical Engineering)", Academic Press, 2008.
- 2. Fitzpatrick J, Michael and Sonka, Milan, "Handbook of Medical Imaging, Volume 2. Medical Image Processing and Analysis", SPIE Press 2009.
- 3. Khin Wee Lai and Dyah Ekashanti Octorina Dewi, "Medical Imaging Technology: Reviews and Computational Applications", Springer Singapore, 2016.

- 1. Khandpur R.S, "Handbook of Biomedical Instrumentation", Tata McGraw Hill, New Delhi, 2014.
- 2. Dougherty, Geoff (Editor), "Medical Image Processing Techniques and Applications", Springer-Verlag New York, 2011.

	Mapping of COs with POs / PSOs													
						PC	Os						PSOs	
COs	Ι	2	3	4	5	6	7	8	9	10	11	12	I	2
I	3												2	
2		2	3										2	
3				3									2	
4			3					2						
5									3	3				
CO (W.A)	3	2	3	3				2	3	3			2	



	22B	1CI0 - DIAGNOSTIC AND THERA	PEUTIC EQUIPI	MEN	Г		
				L	т	Р	С
				3	0	0	3
PRE-R	EQUISITE: 22	BMC04					
Cours	e Objectives:	<ul> <li>To understand the devices for n cardiology.</li> <li>To illustrate the recording and measu</li> <li>To demonstrate EMG recording unit :</li> <li>To explain diagnostic and theraparameters.</li> <li>To understand the various sensory m</li> </ul>	rement of EEG. and its uses. peutic devices re	elated	to	respira	itory
The Stu	<b>C</b> dent will be able	course Outcomes to	Cognitive Level	in	End S	ge of ( emest inatio	ter
СОІ		ciples and operational characteristics of nostic equipment used in medical	Ар	40%			
CO2	Analyze and in equipment t conditions.	nterpret data obtained from biomedical o diagnose and monitor medical	An	40%			
CO3	•	mplex problems related to biomedical d propose effective solutions based on data.	An		I	5%	
CO4	Assess solutic biomedical equ	ns for maintaining and troubleshooting uipment.	E			5%	
CO5		-on experience with various biomedical cross different medical specialties and ong learning.	E	Int	ernal /	Assessr	nent

#### UNIT I – CARDIAC EQUIPMENT

Electrocardiograph, Normal and Abnormal Waves, Heart Rate Monitor, Holter Monitor, Phonocardiography, ECG Machine Maintenance and Troubleshooting, Cardiac Pacemaker - Internal and External Pacemaker– Batteries, AC and DC Defibrillator- Internal and External, Defibrillator Protection Circuit, Cardiac Ablation Catheter.

UNIT	II –	NEU	JROL	.OG	ICAL	ΕΟι	JIPMENT
•••••							

Clinical Significance of EEG, Multi-Channel EEG Recording System, Epilepsy, Evoked Potential– Visual, Auditory And Somatosensory, MEG (Magneto Encephalo Graph). EEG Bio Feedback Instrumentation. EEG System Maintenance And Troubleshooting.

#### UNIT III – MUSCULAR AND BIOMECHANICAL EQUIPMENT

(9)

(9)

(9)

Recording and Analysis of EMG Waveforms, Fatigue Characteristics, Muscle Stimulators, Nerve Stimulators, Nerve Conduction Velocity Measurement, EMG Bio Feedback Instrumentation. Static Measurement – Load Cell, Pedobarograph. Dynamic Measurement – Velocity, Acceleration, GAIT, Limb

## M vole -

#### Position.

#### UNIT IV – RESPIRATORY MEASUREMENT AND ASSIST SYSTEM

Instrumentation for Measuring The Mechanics of Breathing – Spirometer - Lung Volume and Vital Capacity, Measurements Of Residual Volume, Pneumotachometer – Airway Resistance Measurement, Whole Body Plethysmograph, Intra-Alveolar and Thoracic Pressure Measurements, Apnoea Monitor. Types Of Ventilators – Pressure, Volume, and Time Controlled. Flow, Patient Cycle Ventilators, Humidifiers, Nebulizers, Inhalators.

#### UNIT V – SENSORY DIAGNOSTIC EQUIPMENT

Psychophysiological Measurements – Polygraph, Basal Skin Resistance (BSR), Galvanic Skin Resistance (GSR), Sensory Responses – Audiometer – Pure Tone, Speech, Eye Tonometer, Applanation Tonometer, Slit Lamp, Auto Refractometer.

#### TOTAL (L:45) = 45 PERIODS

#### **TEXT BOOKS**:

- 1. John G. Webster, "Medical Instrumentation: Application and Design", 5th Edition, Wiley India PvtLtd,New Delhi, 2021.
- 2. Joseph J. Carr and John M. Brown, "Introduction to Biomedical Equipment Technology", 4th Edition, Pearson Education, 2000.

#### **REFERENCES:**

- 1. L. A Geddes and L. E. Baker, "Principles of Applied Biomedical Instrumentation", 3rd Edition, 2008.
- 2. Khandpur. R.S., "Handbook of Biomedical Instrumentation". Second Edition. Tata McGrawHill Pub. Co.,Ltd. 2003.
- 3. Antony Y. K. Chan, "Biomedical Device Technology, Principles and Design", 3rd Edition, Charles Thomas Publisher Ltd., Illinois, USA, 2023.
- 4. Leslie Cromwell, "Biomedical Instrumentation and Measurement", 2nd Edition, Pearson Education, New Delhi, 2015.

				M	lapping	g of CC	<b>)s wit</b> h	• <b>PO</b> s /	<b>PSO</b> s					
						РС	Os						PS	Os
COs	Ι	2	3	4	5	6	7	8	9	10	11	12	I	2
I	3												2	
2				2									2	
3		2		2									2	
4			2										2	
5						2						3		
CO (W.A)	3	2	2	2		2						3	2	

(9)

#### 22BMP05 - MICROPROCESSORS AND MICROCONTROLLERS INTERFACING LABORATORY Ρ С L т 0 0 4 3 **PRE-REQUISITE: NIL** • To make the students to understand and apply the principles and techniques of coding, interfacing, and system design using various microcontrollers and development platforms to solve real-world problems. **Course Objectives:** • To make the students to develop and enhance problem-solving, debugging, and collaboration skills to create efficient and effective solutions independently and as part of a team. **Course Outcomes Cognitive Level** The Student will be able to Examine the different interface modules using 8051 Microcontroller. COI An Develop and make a code to perform arithmetic and logical operations С CO2 using 8085 and 805 I/PIC. Design and develop solutions for real time problems using С CO3 Arduino/Raspberry pi. Implement high-level language programs for peripheral interfacing and CO4 С data processing using modern tools. Develop an ability to work independently and collaboratively to CO5 An provide valid solutions to real time problems.

#### LIST OF EXPERIMENTS

#### Assembly Language Programming:

1. Assembly language programming for 8/16 bit Arithmetic operators Using 8085.

2. Assembly language programming with control instructions Using 8085 (Increment / Decrement, Ascending / Descending order, Maximum / Minimum of numbers).

3. Assembly language programming for arithmetic and logical operations using 8051.

4. Interfacing and Programming of DC Motor Speed control using 8051.

5. Interfacing and Programming of Stepper Motor control using 8051.

#### High Level Language Programming:

The following programs have to be tested on 8051/PIC Development board or equivalent Embedded C Language on KEIL IDE or Equivalent.

6. Program to toggle all the bits of Port PI continuously with delay.

7. Program to toggle PI.5 continuously with delay. Use Timer in mode 0, mode 1, mode 2 and mode 3 to create delay.

8. Program to interface 7 segment display to display a message on it .

9. Program to interface keypad. Whenever a key is pressed, it should be displayed on LCD.

10. Program to get analog input from Temperature sensor and display the temperature Value on LCD using ADC.

#### **Sensor Interfacing:**

II. To interface LED/Buzzer with platform/ Arduino /Raspberry Pi.

12. To interface Biosensors with platform/ Arduino /Raspberry Pi.

TOTAL (60 P) = 60 Periods

				۲	lapping	g of CC	Ds with	POs /	<b>PSO</b> s					
						PC	Ds						PS	Os
COs	I	2	3	4	5	6	7	8	9	10	11	12	I	2
I		3												
2	3													
3			3										3	
4					3									3
5									3					
CO (W.A)	3	3	3		3				3				3	3



	22BMP06 - D	IAGNOSTIC AND THERAPEUTIC EQUIPMENT L	ABOF	RATO	RY	
			L	Т	Ρ	С
			0	0	4	3
PRE-R	EQUISITE : 2	2BMP04				
		• To demonstrate recording and analysis of different bioel	ectrica	l signa	ls.	
l		• To record and analysis of different Bio potentials.				
Cours	e Objectives:	• To examine different diagnostic and therapeutic modalit	ies.			
		• To gain knowledge of various electrical hazards.				
		• To interpret different bio signals using suitable tools.				
		Course Outcomes	6			
The Stu	dent will be able	to	Co	giiitiv	e Leve	21
COI	Analyze and in applications.	nterpret data from various biomedical signals for clinical		A	n	
CO2	Conduct and responses.	analyze experiments measuring physiological signals and		A	n	
CO3	Evaluate the models.	performance and safety of biomedical equipment and		E		
CO4	Develop pro instruments.	ficiency in using diagnostic and therapeutic medical		C	2	
CO5		e observation of diagnostic and therapeutic equipment ical lab work and real-world clinical visits.		А	n	

#### LIST OF EXPERIMENTS

- I. Measurement of visually evoked potential.
- 2. Galvanic skin resistance (GSR) measurement.
- 3. Shortwave and Ultrasound Diathermy.
- 4. Measurement of various physiological signals using biotelemetry.
- 5. Performance analysis of Hemodialysis model.
- 6. Electrical safety measurements.
- 7. Measurement of Respiratory parameters using Spirometry.
- 8. Analysis of Waveform Variations and Intensity Settings in Medical Stimulation Therapy.
- 9. Analyze the working of ESU cutting and coagulation modes.
- 10. Recording of Audiogram.
- II. Functionality of Defibrillator and Pacemakers.
- 12. Analysis of ECG, EEG and EMG signals.
- 13. Analyze the performance of ventilators.
- 14. Ultrasound Scanners.
- 15. Functionality analysis of a Heart-Lung Machine.

TOTAL (60 P) = 60 Periods

#### WEB LINKS:

I. http://bmsp-coep.vlabs.ac.in/List%20of%20experiments.html?domain=Biotechnology

				Ma	apping	g of CC	Ds wit	h POs	/ PSO	S				
						P	Os						PS	Os
COs	I	2	3	4	5	6	7	8	9	10	11	12	I	2
I				2										2
2	3													
3			3											2
4		3			3								2	
5									3	3	3		2	
CO (W.A)	3	3	3	2	3				3	3	3		2	2

Mol

	22MAN10	R - COMMUNICATION AND QUA	NTITATIVE RE	ASO	NING		
				L	Т	Ρ	С
				Ι	0	2	0
PRE-R		IIL					
Cours	e Objectives:	<ul> <li>To enhance the proficiency of communication</li> <li>To acquire skills required to solve</li> </ul>		·			itten
The Stu	<b>C</b> dent will be able	<b>ourse Outcomes</b> to	Cognitive Level	ir	ightag n Cont sessm	inuou	IS
соі	Converse and various contex	draft ideas clearly and persuasively in ts.	U		4	0%	
CO2	Solve quantita	tive aptitude problems with confidence.	Ap		3	0%	
CO3	Draw valid co problems.	nclusions, identify patterns, and solve	An		3	0%	

#### **UNIT I - LANGUAGE BOOSTERS**

JAM - General Topic Presentation - Group Discussion - Mock Interview - E Mail Writing - Essay writing

#### **UNIT II – APTITUDE**

Mensuration - Area, Shapes, Perimeter - Races and Games - Data Interpretation on Multiple Charts.

#### **UNIT III - REASONING**

Venn diagram - Syllogism - Data Sufficiency - Cubes & Embedded Images.

#### TOTAL (L:45) = 45 PERIODS

#### **REFERENCES:**

- I. Rizvi, M. Ashraf. "Effective Technical Communication", Tata McGraw-Hill Education, 2017.
- 2. Aggarwal R S. "Quantitative Aptitude for Competitive Examinations", S. Chand Publishing Company Ltd(s)., 2022.
- 3. Arun Sharma. "How to Prepare for Quantitative Aptitude for the CAT", Tata McGraw Hill Publishing, 2022.
- 4. Praveen R. V. "Quantitative Aptitude and Reasoning". PHI Learning Pvt. Ltd., 2016.

(5+10)

(5+10)

(5+10)

				M	lapping	g of CC	Os with	POs /	PSOs					
						PC	Ds						PS	Os
COs	Ι	2	3	4	5	6	7	8	9	10	11	12	I	2
I									2	3				
2		2		2										
3		2		2										
CO (W.A)		I		I					I	I				



	22BM	CII – FUNDAMENTALS OF HEAL	THCARE ANAL	YTIC	S		
				L	Т	Ρ	С
				3	0	0	3
PRE-R	EQUISITE: N	IL					
Cours	e Objectives:	<ul> <li>To understand the statistical methods</li> <li>To comprehend the fundamental of application of Healthcare.</li> <li>To apply the regression and correlation</li> <li>To understand the Meta analysis and weight the results of the investigning of the investigni</li></ul>	mathematical and on analyze in the he variance analysis.	statisti	cal the	eory in	
The Stu	C dent will be able	to	Cognitive Level	in I	End S	ge of <b>C</b> emest natior	er
COI		nental statistical concepts and their biomedical data analysis.	Ap		3	0%	
CO2	Analyze biom statistical soft	edical data and interpret findings using ware tools.	An		3	0%	
CO3	Interpret stat biomedical hy	tistical results to support or reject potheses.	An		2	0%	
CO4	techniques to biomedical da		An		2	0%	
CO5		ugh expert talks on societal implications nsiderations of biomedical research and	С	Inte	ernal A	ssessn	nent

#### UNIT I – INTRODUCTION

Introduction, Computers and Bio Statistical Analysis, Introduction to Probability, Likelihood & Odds, Distribution Variability. Finding the Statistical Distribution using Appropriate Software Tool like R/ Python.

#### **UNIT II - STATISTICAL PARAMETERS**

Statistical Parameters P-Values, Computation, Level Chi Square Test, Distribution and Hypothesis Testing -Single Population Proportion, Difference Between two Population Proportions, Single Population Variance, Tests of Homogeneity. Testing of Statistical Parameters using appropriate Software R / Python.

#### UNIT III – REGRESSION AND CORRELATION ANALYSIS

Regression Model, Evaluating the Regression Equation, Correlation Model, Correlation Coefficient. Finding Regression, Correlation for the data using appropriate software like R / Python.

#### UNIT IV – ANALYSIS OF VARIANCE

(9)

(9)

(9)

(9)

META analysis for research activities, purpose and reading of META analysis, kind of data used for META analysis, completely randomized design, randomized complete block design, repeated measures design,

factorial experiment. Testing the variance using appropriate software tool like R / Python.

#### UNIT V – CASE STUDIES

Epidemical reading and interpreting of epidemical studies, application in community health, Case study on Medical Imaging like MRI, CT. Case study on respiratory data, Case study on ECG data.

#### TOTAL (L:45): 45 PERIODS

(9)

#### **TEXT BOOKS:**

- 1. Wayne W. Daniel, "Biostatistics-A Foundation for Analysis in the Health Sciences", John Wiley & Sons Publication, 10th Edition, 2013.
- 2. Peter Armotage, Geoffrey Berry and J. N. S.Mathews, "Statistical methods in Medical Research", Wiley-Blackwell, 4th Edition, 2001.
- 3. Bernard Rosner, "Fundamentals of biostatistics", Nelson Education, 8th Edition 2015 ISBN: 978-1-305-26892-0.

- 1. Marcello Pagano and Kimberlee Gauvreu, Principles of Biostatistics, Chapman and Hall/CRC, 2nd Edition, 2018.
- 2. Ronald N Forthofer and EunSul Lee, Introduction to Biostatistics, Academic Press, 1st Edition, 2014.
- 3. Animesh K. Dutta, Basic Biostatistics and its Applications, New Central Book Agency, 1st Edition, 2006.

				M	lapping	g of CC	<b>)</b> s with	POs /	PSOs					
						PC	Ds						PS	Os
COs	Ι	2	3	4	5	6	7	8	9	10	11	12	I	2
I	3													2
2		3												2
3				2										2
4					2									2
5						3		3				3		
CO (W.A)	3	3		2	2	3		3				3		2



		22BMC12 – MEDICAL IMAGE P	ROCESSING				
				L	Т	Ρ	С
				3	0	0	3
PRE-R		IL					
		• To learn the fundamental concepts of	medical Image Pro	cessin	g tech	niques.	
		• To understand the concepts of var	ious image intens	ity tra	ansforr	nation	and
		filtering operations.					
Cours	e Objectives:	<ul> <li>To be familiar in the techniques of images.</li> </ul>	segmentation and	resto	ration	of me	dical
		<ul> <li>To gain knowledge in medical image re</li> </ul>	egistration and visu	Jalizati	on.		
		• To be familiar with the application of	•				
The Stu	<b>C</b> dent will be able	course Outcomes to	Cognitive Level	in	End S	ge of C emest	ter
	Annha tha	having approach of divital image		E	xami	natio	1
COI	Apply the representation image analysis	n and the objectives of biomedical	Ap		3	0%	
CO2		mage processing algorithms for medical ement, restoration and segmentation	Ap		3	0%	
CO3		medical image compression standards AD techniques.	Ар		2	0%	
CO4	,	ious registration and visualization medical images.	An		2	0%	
CO5	member to o	lf-study as an individual and a team- design and implement an open-ended or medical image segmentation.	С	Int	ernal A	ssessn	nent

### UNIT I – FUNDAMENTALS OF MEDICAL IMAGE PROCESSING AND TRANSFORMS

(9)

(9)

Overview of Image Processing system and human Visual system - Image representation – Pixel and Voxels, Gray scale and color models -Medical image file formats- DICOM- Discrete sampling model and Quantization- Relationship between the pixels, Arithmetic and logical operations- Image quality and Signal to Noise ratio- Image Transforms- 2D DFT, DCT, KLT.

#### **UNIT II - ENHANCEMENT TECHNIQUES**

Gray level transformation - Log transformation, Power law transformation, Piecewise linear transformation. Histogram processing - Histogram equalization, Histogram Matching. Spatial domain Filtering-Smoothing filters, sharpening filters. Frequency domain filtering- Smoothing filters, Sharpening filters- Homomorphic filtering -Medical image enhancement using Hybrid filters- Performance measures for enhancement techniques.

#### UNIT III – SEGMENTATION AND RESTORATION TECHNIQUES

(9)

ROI definition -Detection of discontinuities–Edge linking and boundary detection – Region based segmentation- Morphological processing, Active contour models. Image Restoration- Noise models–

Restoration in the presence of Noise – spatial filtering, Periodic noise reduction by frequency domain filtering- linear position- Invariant degradation- Estimation of degradation function, Inverse filter, Weiner filtering.

#### **UNIT IV – REGISTRATION AND VISUALISATION**

(9)

Registration–Rigid body transformation, principal axes registration, and feature based. Visualisation-Orthogonal and perspective projection in medicine, Surface based rendering, Volume visualization in medical image. Explain the significance of registration of various imaging modalities

#### UNIT V – APPLICATIONS OF MEDICAL IMAGE ANALYSIS

(9)

Medical Image compression- DCT and Wavelet transform based image compression, Computer-aided diagnosis in mammography, Tumor imaging and treatment, Angiography, Bone strength and osteoporosis, Tortuosity, Applications: Contrast enhancement of mammograms - Detection of calcification by region growing, Feature Extraction - Shape and texture analysis of tumors.

#### TOTAL (L:45) : 45 PERIODS

#### TEXT BOOKS:

- 1. John G. Webster, "Medical Instrumentation Application and Design", 4th Edition, Wiley India Pvt. Ltd., New Delhi, 2015.
- 2. Joseph J. Carr and John M. Brown, "Introduction to Biomedical Equipment Technology", Pearson Education, 2012.

- 1. L. A Geddes and L. E. Baker, "Principles of Applied Biomedical Instrumentation", 3rd Edition, 2008.
- Khandpur. R. S., "Handbook of Biomedical Instrumentation". Second Edition. Tata Mc Graw Hill Pub. Co., Ltd. 2003.
- 3. Antony Y. K. Chan, "Biomedical Device Technology, Principles and design", Charles Thomas Publisher Ltd, Illinois, USA, 2008.
- 4. Leslie Cromwell, "Biomedical Instrumentation and Measurement", Pearson Education, New Delhi, 2007.

				M	lapping	g of CC	<b>)</b> s with	POs /	PSOs					
						PC	Ds						PS	Os
COs	Ι	2	3	4	5	6	7	8	9	10	11	12	I	2
I	3												2	
2		3	3										2	
3		3		3										2
4				3										2
5					3				3	2		2	2	
CO (W.A)	3	3	3	3	3				3	2		2	2	2

	22 <b>B</b>	MP07 - MEDICAL IMAGE PROCESSING LABORAT	FORY			
			L	Т	Ρ	С
			0	0	4	3
PRE-R	EQUISITE : N	IIL				
Cours	e Objectives:	<ul> <li>To learn the basics and fundamentals of image processin</li> <li>To analyze various applications of different transforms.</li> <li>To demonstrate the different enhancement techniques.</li> <li>To describe the applications of image segmentation proc</li> <li>To illustrate the advancements and formatting in image procession.</li> </ul>	cess.	sing.		
The Stu	dent will be able	Course Outcomes to	Co	gnitiv	e Leve	el
COI		t image enhancement algorithms in spatial and frequency og on the images.		А	ŀΡ	
CO2	Analyze the in	npact of image manipulation techniques.		А	'n	
CO3	Interpret imag	es with various segmentation techniques.		A	n	
CO4	Analyze vario degradation.	us restoration techniques in the presence of noise and		А	'n	
CO5	Examine the v	arious morphological operations on images.		А	'n	

#### LIST OF EXPERIMENTS

- I. Basic operations on images.
- 2. Analysis of spatial and intensity resolution of images.
- 3. Analysis of images with different color models.
- 4. DFT analysis of images.
- 5. Histogram Processing.
- 6. Image Enhancement using Spatial and frequency domain filters.
- 7. Image segmentation using edge and region-based methods.
- 8. Translational and rotational operation of images.
- 9. Morphological operations on images.
- 10. Thresholding functions on images.
- 11. Image restoration in the presence of noise and degradation.
- 12. Extraction of shape and texture features from an image.

TOTAL (60 P) = 60 Periods

				M	apping	of CC	Ds wit	h POs	/ PSO	S				
						P	Os						PS	SOs
COs	I	2	3	4	5	6	7	8	9	10	11	12	I	2
I	3	3												2
2	3				3									2
3		3												2
4				3										2
5		3		3										2
<b>CO</b> (W.A)	3	3		3	3									2

Moli

		22GEA01 UNIVERSAL HUMA (For Common To All Bra					
			unchesj	L	т	Ρ	С
				2	0	0	2
PRE-R		11L					
Cours	se Objectives:	<ul> <li>To help the students appreciate 'VALUES' and 'SKILLS' to ensure s</li> <li>To facilitate the development of towards life and profession.</li> <li>To highlight plausible implication ethical human conduct.</li> <li>To understand the nature and ex</li> <li>To understand human contact and</li> </ul>	sustained happines of a holistic pers ns of holistic und sistence.	s and p pective derstan	rospei amoi	rity. ng stud	dents
The Stuc	C dent will be able	to	Cognitive Level	in	End S	ge of ( emestination	ter
COI		significance of value inputs in formal d start applying them in their life and	E				
CO2	and accumula	etween values and skills, happiness ition of physical facilities, the Self and ntion and Competence of an individual.	Ар				
CO3	/	value of harmonious relationship based respect in their life and profession.	An	Int	ernal /	Assessr	nent
CO4		role of a human being in ensuring ociety and nature.	Ар				
CO5		nderstanding of ethical conduct to strategy for ethicallife and profession.	Ар				

#### UNIT I: Introduction-Basic Human Aspiration, its fulfillment through Allencompassing Resolution (6)

The basic human aspirations and their fulfillment through Right understanding and Resolution, Right understanding and Resolution as the activities of the Self, Self being central to Human Existence; Allencompassing Resolution for a Human Being, its details and solution of problems in the light of Resolution

#### UNIT II: Right Understanding (Knowing)- Knower, Known & the Process

The domain of right understanding starting from understanding the human being (the knower, the experiencer and the doer) and extending up to understanding nature/existence – its interconnectedness and co-existence; and finally understanding the role of human being in existence (human conduct).

#### UNIT III: Understanding Human Being

Understanding the human being comprehensively as the first step and the core theme of this course; human being as co-existence of the self and the body; the activities and potentialities of the self; Basis for harmony/contradiction in the self

#### UNIT IV: Understanding Nature and Existence

(6)

(6)

(6)

A comprehensive understanding (knowledge) about the existence, Nature being included; the need and process of inner evolution (through self-exploration, self- awareness and self-evaluation), particularly awakening to activities of the Self: Realization, Understanding and Contemplation in the Self (Realization of Co-Existence, Understanding of Harmony in Nature and Contemplation of Participation of Human in this harmony/ order leading to comprehensive knowledge about the existence).

#### UNIT V: Understanding Human Conduct, All-encompassing Resolution and Holistic Way of Living

Understanding Human Conduct, different aspects of All-encompassing Resolution (understanding, wisdom, science etc.), Holistic way of living for Human Being with All- encompassing Resolution covering all four dimensions of human endeavor viz., realization, thought, behavior and work (participation in the larger order) leading to harmony at all levels from Self to Nature and entire Existence

#### TOTAL (L:30) : 30 PERIODS

(6)

#### TEXT BOOK:

I. R R Gaur, R Asthana, G P Bagaria, 2019 (2nd Revised Edition), A Foundation Course in Human Values and Professional Ethics. ISBN 978-93-87034-47-1, Excel Books, New Delhi.

- 1. Ivan Illich, 1974, Energy & Equity, The Trinity Press, Worcester, and Harper Collins, USA
- 2. E.F. Schumacher, 1973, Small is Beautiful: a study of economics as if people mattered, Blond & Briggs, Britain.
- 3. Sussan George, 1976, How the Other Half Dies, Penguin Press. Reprinted 1986, 1991
- 4. Donella H. Meadows, Dennis L. Meadows, Jorgen Randers, William W. Behrens III, 1972, Limits to Growth Club of Rome's report, Universe Books.
- 5. A Nagraj, 1998, Jeevan Vidya EkParichay, Divya Path Sansthan, Amarkantak.
- 6. P L Dhar, RR Gaur, 1990, Science and Humanism, Common wealth Publishers.
- 7. A N Tripathy, 2003, Human Values, New Age International Publishers
- 8. E G Seebauer & Robert L. Berry, 2000, Fundamentals of Ethics for Scientists&Engineers, Oxford University Press
- 9. M Govindrajran, S Natrajan & V.S. Senthil Kumar, Engineering Ethics (including Human Values), Eastern Economy Edition, Prentice Hall of India Ltd.
- 10. Subhas Palekar, 2000, How to practice Natural Farming, Pracheen (Vaidik) Krishi Tantra Shodh, Amravati
- II. B P Banerjee, 2005, Foundations of Ethics and Management, Excel Books
- B L Bajpai, 2004, Indian Ethos and Modern Management, New Royal Book Co., Lucknow. Reprinted 2008.

	Mapping of COs with POs / PSOs														
					P	Os							PS	Os	
COs	I	2	3	4	5	6	7	8	9	10	11	12	I	2	
Ι						2	2	3	2	2		3			
2						2	2	3	2	2		3			
3						2	2	3	2	2		3			
4						2	2	3	2	2		3			
5						2	2	3	2	2		3			
CO (W.A)						2	2	3	2	2		3			



	2	22GED	<b>)</b> 0	02	02	- I	IN <sup>-</sup>	TE	ERI	NS	SHI	IP	/	IND	<b>DU</b> S	STF	RIA	L 1	ΓR/	١N	INC	3						
																						L	Т		Ρ	С		
																						0	0		0	2		
PRE-R	EQUISITE :	NIL																										
Cours	e Objectives:	•												ersta out		•			eme	ergin	g te	chnc	logies	s in	Indu	istry		
The Stu	dent will be able										me	-						5.				Co	gniti	ve	Lev	el		
COI	Engage in Ind	ustrial a	act	ct	ctiv	vity	/ wl	/hic	ch i	is a	a co	omi	mu	unity	y se	ervio	ce.							U				
CO2	Prepare the p work.	project i	re	e	ер	ort	t, th	hre	ee r	mir	nute	e v	vide	eo a	and	the	e po	ste	r of	the				Ар	1			
CO3	Identify and s comfortable.	specify a	an	เท	n	eng	gine	eer	ring	g p	oroc	duc	ct 1	that	t ca	in n	nake	e ti	heir	life				An				
CO4	Prepare a bu product, toge	•															the	pr	орс	sed				Ар				
CO5	Identify the co	ommuni	nity	ty	ty	tha	at sl	shal	ll b	oene	efit	t fr	om	n th	e p	rod	luct.					E						

During semester breaks, students are encouraged to engage in industrial training or undergo internship in an industry related to the field of study. The duration of the activity shall be of 4 to 6 weeks. The work carried out in the semester break is assessed through an oral seminar accompanied by a written report. It is expected that this association will motivate the student to develop simple Electronic (or other) products to make their life comfortable and convert new ideas into projects.

Every student is required to complete 12 to 16 weeks of internship (with about 40 hours per week), during the Summer/Winter semester breaks. The Internships are evaluated through Internship Reports and Seminars during the VI and VIII semesters. The internships can be taken up in an industry, a government organization, a research organization or an academic institution, either in the country or outside the country, that include activities like:

- Successful completion of Internships/ Value Added Programs/Training
- Programs/ workshops organized by academic Institutions and Industries
- Soft skill training by the Placement Cell of the college
- Active association with incubation/ innovation /entrepreneurship cell of the institute
- Participation in Inter-Institute innovation related competitions like Hackathons
- Working for consultancy/ research project within the institutes
- Participation in activities of Institute's Innovation Council, IPR cell, Leadership Talks, Idea/ Design/ Innovation contests
- Internship with industry/ NGO's/ Government organizations/ Micro/ Small/Medium enterprises
- Development of a new product/ business plan/ registration of a start-up

				Ma	apping	of CC	)s with	n POs	/ PSO	S				
						PC	Ds						PS	Os
COs	Ι	2	3	4	5	6	7	8	9	10	11	12	I	2
I						2								
2										3				
3		I												
4							2	3			2			
5						2								
CO (W.A)		I				2	2	3		3	2			



#### 22BMD01- PROJECT WORK

0

#### **PRE-REQUISITE : NIL**

The Stu	<b>Course Outcomes</b> dent will be able to	Cognitive Level	Weightage of COs in End Semester Examination
соі	Engage in independent study to research literature in the identified area and consolidate the literature search to identify and formulate the engineering problem.		20 % - First Review (Internal)
CO2	Prepare the Gantt Chart for scheduling the project, engage in budget analysis, and designate responsibility for every member in the team and identify the community that shall benefit through the solution to the identified research work and also demonstrate concern for environment	An F	20 % - Second Review (Internal)
СОЗ	Identify, apply the mathematical concepts, science concepts, and engineering concepts necessary to implement the identified engineering problem, select the engineering tools /components required to reproduce the identified project, design, implement, analyze and interpret results of the implemented project	Ap, An, C	20 % - Third Review (External)
CO4	Engage in effective written communication through the project report, the one-page poster presentation, and preparation of the video about the project and the four page IEEE format of the work and effective oral communication through presentation of the project work and demonstration of the project.	Е	20 % - Third Review (External)
CO5	Perform in the team, contribute to the team and mentor/lead the team, demonstrate compliance to the prescribed standards/ safety norms and abide by the norms of professional ethics and clearly specify the outcome of the project work (leading to start-up/ product/ research paper/ patent)	Δρ. Δη	20 % - Third Review (External)

#### DESCRIPTION

Project work may be allotted to a single student or to a group of students not exceeding 3 per group. The title of project work is approved by head of the department under the guidance of a faculty member and student(s) shall prepare a comprehensive project report after completing the work to the satisfaction of the guide. The Head of the department shall constitute a review committee for project work. There shall be three reviews during the semester by the committee to review the progress. Student(s) shall make presentation on the progress made by him / her / them before the committee and evaluation is done as per Rules and Regulations

TOTAL (P: 120) = 120 PERIODS

	Mapping of COs with POs / PSOs													
	POs													Os
COs	I	2	3	4	5	6	7	8	9	10	11	12	I	2
I		3										3	3	3
2						3	3				3		3	3
3	3	3	3	3	3								3	3
4								3		3			3	3
5									3		3	3	3	3
CO (W.A)	3	3	3	3	3	3	3	3	3	3	3	3	3	3



		22BMX01 - CELL BIOL	OGY				
				L	Т	Ρ	С
				3	0	0	3
PRE-R	EQUISITE: N	IL					
		• To explore cell structure, functions an	nd types.				
		• To understand essential concepts mechanisms.	like cellular pro	cesses	s and	regula	atory
Cours	e Objectives:	• To compare and contrast cellular pr cell types.	ocesses and mech	anism	s acro	ss diffe	erent
		• To investigate recent advancements ir	n cell and molecula	r rese	arch.		
		• To gain practical knowledge in cell cul	ture techniques.				
The Stuc	C lent will be able	Course Outcomes to	Cognitive Level	in	End S	ge of G emestination	ter
соі		owledge of cell structures and their xplain biological processes.	Ар		3	0%	
CO2	Analyze differ their roles in o	ent methods of cellular transport and cell function.	An		3	0%	
CO3	Evaluate the organelles.	structure and function of key cell	E		2	.0%	
CO4	Critique ce components.	ll signaling pathways and their	E		2	.0%	
CO5	through inte	g-edge cell biology concepts effectively eractive discussions and real-world during hospital visits.	E	Int	ernal A	Assessr	nent

#### UNIT I – CELL STRUCTURE

Cells - definition, Eukaryotic cell and prokaryotic cell -differences and key organelles, Relationship and evolution of Eukaryotic cell and prokaryotic cell, plant cells and animal cells - differences and general structure - Cellular environment, tissues, various types of cell, Extra cellular matrix, cytoskeletal proteins, Cell Cycle - Mitosis and meiosis.

#### UNIT II – CELL ORGANELLES

Cell Organelles and function - Nucleus, Cytoplasm, Endoplasmic reticulum, Golgi complex, lysosomes, cell membranes, chloroplast, mitochondria - structure, importance and function.

#### UNIT III – CELLULAR TRANSPORT

Transport across cell membranes - importance, classification - Active and passive, passive transport movement of water, small lipid across membrane. Active - Na+ K+ ATPase Pump, Lysosomal and Vacuolar pumps. Cotransport - Symport, antiport - examples, Endocytosis and Exocytosis transport across prokaryotic membrane, entry of viruses and toxins.

(9)

(9)

#### UNIT IV – CELL SIGNALING AND SIGNAL TRANSDUCTION

Cell signaling - process importance, various kinds of Receptors and ligands - Examples, Different modes of action of ligands, Qualification and characterization of receptors, different modes of signal transduction and amplification with examples, signaling through G-Proteins (Monomeric and trimeric), signaling for growth factors, second messengers, protein kinases, Ca ions and cAMP molecule in signaling.

#### UNIT V – CELL CULTURE

(9)

(9)

Definition, Media preparation, Propagation of eukaryotic and prokaryotic cell, cell lines, primary cultures, stock cell cultures, maintenance of cell lines in cell culture, explants cultures, differentiation and contamination.

#### TOTAL (L:45) = 45 PERIODS

#### TEXT BOOKS:

- 1. James E Darnell, Harvey F Lodish, David Baltimore, "Molecular Biology of the Cell", W.H. Freeman publishers, 2012.
- 2. Geoffrey Cooper, "The Cell: A molecular approach", OUP USA; 8th edition, 2019.
- 3. Verma and Aggarval, "Cytology", S. Chand Publications, 2003.

#### **REFERENCES**:

- 1. Bruce Alberts, Alexander Johnson, Julian Lewis and Martin Raff, "Molecular Biology of the Cell", fifth edition, Taylor and Francis group, 2012.
- 2. De Robertis, E.D.P and DeRobertis, E.M.F. (2010), "Cell and Molecular Biology", (8th edition) Lippincott Williams and Wilkins, Philadelphia.
- 3. Gerald Karp," Cell and Molecular Biology", John Wiley and sons Inc, 2013.

#### WEB LINK:

I. https://onlinecourses.nptel.ac.in/noc20\_ee42/preview

	Mapping of COs with POs / PSOs														
						PC	Ds						PS	Os	
COs	I	2	3	4	5	6	7	8	9	10	11	12	I	2	
I	3														
2		3													
3				3											
4					3									3	
5									3		2		3		
CO (W.A)	3	3		3	3				3		2		3	3	

ll De

		22BMX02 - GENETIC ENGI	NEERING							
				L	т	Ρ	С			
				3	0	0	3			
PRE-R	EQUISITE: N	IL								
		• To understand the concepts of Genet	ics.							
		• To introduce the practice of recombine	nant DNA technolo	ogies.						
Cours	e Objectives:	<ul> <li>To solve genetic engineering problem:</li> </ul>	S.							
Cours	e e sjeenves.	<ul> <li>To design target gene expression with</li> </ul>	•	•	•		•			
		<ul> <li>To explore with genetic engineering protein expression.</li> </ul>	g techniques for a	clonin	g targ	et gen	e or			
	c	Course Outcomes	Cognitive		-	ge of (				
The Stud	lent will be able		Level			emest nation				
соі		genetic concepts and the roles of in genetic processes.	Ap	40%						
CO2	Illustrate tech create gene lil	nniques to perform gene cloning and praries.	An		4	0%				
CO3	,	hods in disease diagnosis, forensic enetic research.	An		I	5%				
CO4		pact and ethical implications of recent in genetic engineering.	E 5%							
CO5		societal, ethical and professional of genetic engineering through cussions.	E	Int	ernal A	Assessr	nent			

#### UNIT I – BASICS OF GENETICS

Biomolecules: Carbohydrates, Proteins, Lipid, Amino Acid and Nucleic Acids. Nucleic Acids: Introduction, History, DNA and RNA - Genetic Material, Types, Mutation. Chromosome, Gene, Expression of Genetic Information, Regulation of mRNA Stability.

#### UNIT II – RECOMBINANT DNA TECHNOLOGY

Gene Cloning - Concept and Basic Steps; Restriction Modification Enzymes used in Recombinant DNA Technology, Endonucleases, Ligases and Other Enzymes useful in Gene Cloning; Vectors: Plasmid, Bacteriophage and Other Viral Vectors, Cosmids, Artificial Chromosomes, Ti Plasmid, Shuttle Vectors, Expression Vectors; DNA Delivery Methods; Construction of Genomic and cDNA Libraries; Techniques for Selection, Screening and Characterization of Transformants.

#### UNIT III – ROLE OF POLYMERASE CHAIN REACTION

Concept of PCR; DNA Polymerases; Primer Designing, Linkers, Adapters, Setting up PCR Reactions; Various types of PCR; Applications of PCR in Disease Diagnostics, Forensic Sciences and Genetic Engineering.

#### UNIT IV – ADVANCED APPROACHES IN GENETIC ENGINEERING

(9)

(9)

Gene Expression in Prokaryotes & Eukaryotes, Tissue Specific Promoter, Wound Inducible Promoters, Strong and Regulatable Promoters, Promoter Analysis (EMSA and DNA Foot Printing), Gene Expression Profiling (Real Time PCR, SAGE, Differential Display, Microarray); DNA Sequencing Methods; Molecular Markers: RAPD, RFLP, AFLP, SNP; Site Directed Mutagenesis, Gene Silencing Techniques.

(9)

#### UNIT V – APPLICATIONS OF GENETIC ENGINEERING

Genetic Engineering and Biotechnology; Creation of Recombinant Microorganisms, Transgenic Plants and Animals; Cloning of Sheep (Dolly) & Other Mammals; Applications in Conservation; Therapeutic Vs. Reproductive Cloning; Ethical Issues and the Prospects for Human Cloning; Gene Therapy; DNA Drugs and Vaccines.

#### TOTAL (L:45) = 45 PERIODS

#### TEXT BOOKS:

- 1. Old RW and Primrose SB, "Principles of Gene Manipulation, An Introduction to Genetic Engineering", Blackwell Science Publications, 1993.
- 2. B. Primrose and R. M. Twyman "Principles of Genome Analysis and Genomics", 3rd Edition, Blackwell Publishing, 2022.

#### **REFERENCES:**

- 1. Patrick Faraday, "Genetic Engineering: Emerging Concepts and Technologies", Syrawood Publishers, 2018.
- 2. "The Biotech Primer: An Insider's Guide to the Science Driving the Biopharma Industry", The Biotech Primer for Non-Scientists Series, November 15, 2019.
- 3. Sandhya Mitra, "Genetic Engineering", 2nd Edition, Mcgraw Hill, 2017.
- 4. Desmond S. T. Nicholl, "An Introduction to Genetic Engineering", Cambridge University Press, 2023.

	Mapping of COs with POs / PSOs													
COs						Р	Os						PSC	Ds
COs	I	2	3	4	5	6	7	8	9	10	11	12	I	2
I	3			2										
2		3											2	
3				3										2
4	3					3		3					2	
5									3	2		3	2	
<b>CO</b> (W.A)	3	3		3		3		3	3	2		3	2	2



		22BMX03 - GENOMI	CS				
				L	Т	Ρ	С
_				3	0	0	3
PRE-R	EQUISITE: N	IIL					
Cours	e Objectives:	<ul> <li>To describe modern sequencing techn</li> <li>To apply principles of structural genories</li> <li>To evaluate the ethical implications of</li> <li>To apply functional genomics technique</li> <li>To assess the role of genomics in individuals.</li> </ul>	mics to construct c f genome sequencir ues to study gene ir	ng pro nterac	jects. tions.	·	natic
The Stud	C lent will be able	Course Outcomes to	Cognitive Level	in	End S	ge of ( emest ination	ter
соі		c sequencing technologies and tools to terpret genomic data.	Ар		4	0%	
CO2	,	importance and necessities to map and organize genomic data.	An		4	0%	
CO3	Evaluate majo impact.	r genome sequencing projects and their	E		I	5%	
CO4		nods for genomic screening and nedicine to help treat genetic disorders.	E			5%	
CO5		cements and ethical considerations in bugh seminars and discussions.	U	Int	ernal A	Assessr	nent

# **UNIT I – INTRODUCTION**

Introduction, Genomics, Sequencing Technologies: Polymerase Chain Reaction (PCR), Sanger Sequencing, High-Throughput Sequencing Technologies, Illumina, Ion Torrent, PacBio, Nanopore.

# UNIT II – STRUCTURAL GENOMICS

Eukaryotic Organelle Genomes (human and other organisms); Assigning Loci to Specific Chromosome; High Resolution Chromosome Mapping; Markers for Mapping (RFLP, Single Nucleotide Polymorphism, Microsatellite Markers, Copy Number Variation, Methods for Detection of Markers), Physical Mapping of Genome; Linkage Mapping; Using Genome Maps for Genetic Analysis - Organizational Principles of Human Genes: Application of Comparative Genomics to Understand the Molecular Mechanism.

# **UNIT III – GENOME SEQUENCING**

Whole Genome Shotgun Sequencing; Introduction to Various Databases, Genome Browsers & Associated Tools: ENSEMBL, Genecards, UCSC Genome Browser, Galaxy and their Application; Overview of Various Genome Scale Projects: Human Genome Project, Hapmap Project, 1000 Genome Projects, Expressed Sequence Tag (EST) Project; Ethical, Legal and Social Implications Addressed by The Human Genome Project; Concept of Epigenomics, Microrna, Long Non-Coding RNA; Concept of Three Dimensional Genome.

# UNIT IV – FUNCTIONAL GENOMICS

SAGE, Characterize The Proteome by ORF Analysis, Study of Gene Interactions by Yeast Two-Hybrid System, Study of Developmental Regulation by Using DNA Chips, Biomedical Genomics: Introduction to NGS-Based Targeted Re-Sequencing; Single Cell Sequencing; Experimental Design: WES, Transcriptome,

(9)

(9)

(9)

WGBS, Chip-Seq; Concept of Metabolomics; Molecular Basis of Genetic Variations Leading to Medical Disorders: Types of Genetic Variations; Identification of Human Biomarkers using Genomics; Concept of Genome-Wide Association Studies (GWAS), Related Databases and its Limitations.

# UNIT V – IMPACTS OF GENOMICS IN HEALTHCARE

(9)

Screening for Genomic Disorders: Newborn Screening, Preconception Carrier Screening; Genomics of Cardiovascular Disease and Cancer; Concept of Pharmacogenomics; Concept of Genetic Counseling; Predicting Disease in Healthy (Pre-Symptomatic) People and its Ethical Concern.

# TOTAL (L:45) = 45 PERIODS

## TEXT BOOKS:

- 1. Primrose SB and R. Twyman "Principles Of Gene Manipulation & Geneomics Blackwell Science Publications, 2006.
- 2. Principles of Genome Analysis and Genomics by S.B.Primrose and R.M.Twyman, Third Edition (Blackwell Publishing), 2003.

- 1. Ansubel FM, Brent R, Kingston RE, Moore DD, "Current Protocols In Molecular Biology", Greene Publishing Associates, NY, 1988.
- 2. Berger SI, Kimmer AR, "Methods In Enzymology", Vol 152, Academic Press, 1987.
- 3. Genomes 3 by T. A. Brown, Third Edition (Garland Science Publishing), 2007.

					Mappi	ing of (	COs w	ith PO	s / PSC	Ds				
COs						P	<b>'O</b> s						PSC	Ds
COS	Ι	2	3	4	5	6	7	8	9	10	11	12	I	2
I	3													
2		3												
3				3										
4			2	3									2	
5									3	3		3		
<b>CO</b> (W.A)	3	3	2	3					3	3		3	2	



		22BMX04 - CANCER BIO	LOGY				
				L	Т	Ρ	С
				3	0	0	3
PRE-R	EQUISITE: N	IL					
Cours	e Objectives:	<ul> <li>To import knowledge on Cancer carcinogenesis.</li> <li>To discuss about molecular cancer cell</li> <li>To introduce various therapeutic proce</li> <li>To emphasize knowledge of the histor the tumor microenvironment.</li> <li>To understand cell signaling proce transduction, and the roles of G-Prote Ca ions and cAMP.</li> </ul>	Il biology and meta cedures for treatin prical background sses including re	istasis. g carci for the ceptor	inoma. e deve s, liga	lopme nds, s	nt of signal
The Stud	C lent will be able	<b>ourse Outcomes</b> to	Cognitive Level	in	ightag End S Exami	emes	ter
соі	Analyze the fu principles of c	Indamentals of Cancer Biology and the arcinogenesis.	Ар		4	0%	
CO2	Apply therape	utic procedures for treating carcinoma.	Ap		4	0%	
CO3	Evaluate mole mechanisms.	cular cancer cell biology and metastasis	E		I	5%	
CO4	Assess the h microenvironr	nistorical development of the tumor nent.	E		Į.	5%	
CO5	and gain pract	tical knowledge to real-world scenarios ical insights into cancer biology, clinical ssigning case studies.	An	Int	ernal A	ssessr	nent

# **UNIT I – FUNDAMENTALS OF CANCER BIOLOGY**

Regulation of cell cycle, Mutations that cause changes in signal molecules, Cancer genes – Tumour suppressor genes, oncogenes and their mutations, Modulation of cell cycle in cancer, Different forms of cancers, Clinical examination, Radiological examination, Biopsy and its type, Prediction of aggressiveness of cancer, tumour markers, Molecular tools for early diagnosis.

## **UNIT II – PRINCIPLES OF CARCINOGENESIS**

Theory of carcinogenesis, Chemical carcinogenesis, Metabolism of carcinogenesis, Principles of physical carcinogenesis, X-ray radiation, Mechanisms of radiation carcinogenesis, Diet and cancer.

# UNIT III – CELLULAR TRANSPORT

Transport across cell membranes - importance, classification - Active and passive, passive transport - movement of water, small lipid across membrane. Active - Na+ K+ ATPase Pump, Lysosomal and Vacuolar pumps. Cotransport - Symport, antiport - examples, Endocytosis and Exocytosis transport across prokaryotic membrane, entry of viruses and toxins.

## UNIT IV – CELL SIGNALING AND SIGNAL TRANSDUCTION

(9)

(9)

Cell signaling - process importance, various kinds of Receptors and ligands - Examples, Different modes of action of ligands, Qualification and characterization of receptors, different modes of signal transduction and amplification with examples, signaling through G-Proteins (Monomeric and trimeric), signaling for growth factors, second messengers, protein kinases, Ca ions and cAMP molecule in signaling.

## UNIT V – CELL CULTURE

Definition, Media preparation, Propagation of eukaryotic and prokaryotic cell, cell lines, primary cultures, stock cell cultures, maintenance of cell lines in cell culture, explants cultures, differentiation and contamination.

## TOTAL (L:45) = 45 PERIODS

(9)

# TEXT BOOKS:

- 1. James E Darnell, Harvey F Lodish, David Baltimore, "Molecular Biology of the Cell", W.H. Freeman Publishers, 2012
- 2. Geoffrey Cooper, "The Cell: A molecular approach", OUP USA; 8th Edition, 2019.
- 3. Vermaand Aggarval," Cytology", S. Chand Publications, 2003.

- 1. Bruce Alberts, Alexander Johnson, Julian Lewis and Martin Raff, "Molecular Biology of the Cell", 5th Edition, Taylor and Francis group, 2012.
- 2. De Robertis, E.D.P and DeRobertis, E.M.F. (2010), "Cell and Molecular Biology", 8th Edition Lippincott Williams and Wilkins, Philadelphia.
- 3. Gerald Karp," Cell and Molecular Biology", John Wiley and sons Inc, 2013.

					Mappi	ing of (	COs w	ith PO	s / <b>PSC</b>	Ds				
<b>60</b> -						P	Os						PSC	Os
COs	I	2	3	4	5	6	7	8	9 10		11 12		I	2
Ι	3													
2			3											
3		3		3										
4				3		3							2	
5							3		3			3		
<b>CO</b> (W.A)	3	3	3	3		3	3		3			3	2	

lipi

		22BMX05 - PRINCIPLES OF TISSU		3			
				L	т	Ρ	С
				3	0	0	3
PRE-R	EQUISITE: N	IIL					
		• To study the cell types and differentia	tion.				
		• To infer knowledge on the basic conc	epts of tissue engin	eering	<u>z</u> .		
Cours	e Objectives:	• To study basics about stem cells and i	ts applications.				
		• To understand the methods and desig	n involved in tissue	engir	neering	Ţ.	
		• To study the clinical application on tis	sue repair/ enginee	ring.			
The Stud	dent will be able	Course Outcomes to	Cognitive Level	in	End S	ge of ( emest natior	ter
соі	Apply Cell Bic	ology and Tissue Engineering Principles.	Ар		4	0%	
CO2		n Cell Applications and Engineering egenerative medicine and personalized utions.	An		4	0%	
CO3		echniques in Tissue Engineering and search of novel treatments for disease	An		I	5%	
CO4		engineering approaches and design s in tissue engineering.	An		ļ	5%	
CO5	concepts in o	ir knowledge of complex scientific cell biology and tissue engineering by delivering seminars.	Ap	Int	ernal A	Assessn	nent

# **UNIT I – INTRODUCTION TO CELL BIOLOGY**

Cell Types - Progenitor Cells - Cell Growth and Differentiation - Cell Culture: Expansion - Transfer -Storage and Characterization - Cell Signalling Molecules - Growth Factors - Cell Attachment: Differential Cell Adhesion, Receptor - Ligand Binding - Cell Surface Markers.

## **UNIT II – FUNDAMENTALS OF TISSUE ENGINEERING**

History and Scope of Tissue Engineering - Tissue Organization - Tissue Types: Epithelial, Connective -Vascularity and Angiogenesis - Wound Healing - Extra Cellular Matrix: Matrix Molecules and their Ligands - Tissue Culture – Materials in Tissue Engineering.

## **UNIT III – STEM CELLS**

Definition of Stem Cells - Types of Stem Cells - Differentiation, Dedifferentiation Maturation, Proliferation, Pleuripotency and Immortalization - Sources of Stem Cells: Haematopoetic - Fetal - Cord Blood - Placenta - Bone Marrow - Primordial Germ Cells - Cancer Stem Cells - Induced Pleuripotent Stem Cells.

## **UNIT IV – ENGINEERING METHODS AND DESIGN**

Soft Lithography - Self-assembled Monolayer, Micro Contact Printing, Micro Fluidic Patterning – Laminar Flow Patterning - Cell Interaction with Polymer Scaffolds and Gels - Polymer Scaffolds Fabrications: Electro Spinning - Solvent Casting and Particulate Leaching - Micro Fabrication of Cell Seeded Scaffolds.

# UNIT V - APPLICATION OF TISSUE ENGINEERING

(9)

(9)

(9)

(9)

Replacement Engineering: Bone, Cartilage, Skin, Blood, Pancreas, Kidney, Heart Valve and Liver -Regenerative Engineering: Peripheral Nerve Regeneration, Cardiac Tissue Regeneration, Muscle Regeneration – Regulation, Commercialization and Patenting.

### TOTAL (L:45) = 45 PERIODS

#### **TEXT BOOKS:**

- 1. Robert P Lanza, Robert Langer and Joseph Vacanti, "Principles of Tissue Engineering", Academic Press, United States, 2020.
- 2. Donglu Shi and Qing Liu, "Tissue Engineering and Nanotheranostics", World Scientific Publications, Singapore, 2018.

- Gary E. Wnek, Gary L Browlin, "Encyclopedia of Biomaterials and Biomedical Engineering", Marcel Dekker Inc, New York, 2008.
- 2. R. Lanza, Anthony Atala (Eds), "Essential of Stem Cell Biology", Academic Press, USA, 2013.
- 3. R. Lanza, Anthony Atala, "Handbook of Stem Cells", Academic Press, USA, 2012.

					Mappi	ing of (	COs w	ith PO	s / <b>PSC</b>	Ds				
<b>60</b> -						P	Os						PSC	Os
COs	I	2	3	4	5	6	7	8	9	10	11	12	I	2
I	3													
2		3												
3				3										
4					2								2	
5									3	3		3		
<b>CO</b> (W.A)	3	3		3	2				3	3		3	2	



		22BMX06 - NEUROSCIE	INCE						
				L	т	Ρ	С		
				3	0	0	3		
PRE-R	EQUISITE: N	IL							
Cours	e Objectives:	<ul> <li>To understand the basics of nervous</li> <li>To characterize neuronal cells.</li> <li>To identify the effects of neuronal fu</li> <li>To select suitable testing methods for</li> </ul>	nctions and neural	disora	ders.				
		<ul> <li>To apply theoretical knowledge to re</li> </ul>	, .		01.				
The Stud	dent will be able	Course Outcomes	Cognitive Level	We in	End S	ge of ( emest ination	ter		
соі	the central an	wledge of the structure and function of d peripheral nervous systems, including cules and neurotransmitters.	Ар		4	0%			
CO2		onal structures, synaptic functions and neurotransmitters and hormones.	An		4	0%			
CO3	,	causes and features of common nd psychiatric disorders.	An		I	5%			
CO4	Assess the bastudy neurosc	asic research tools and techniques to ience.	E			5%			
CO5	neuroanatomy	ical knowledge of the nervous system, and neurophysiology to analyze and rld case studies related to neurological	An	Internal Assessment					

# **UNIT I – INTRODUCTION TO NERVOUS SYSTEM**

Nervous system: Introduction, Central and peripheral nervous system, Signalling molecules, First growth factor, First Neuro transmitters in brain, functional organization, Synaptic potentials and Receptor potentials.

# UNIT II – NEURO ANATOMY

Structures and functions of neurons, Synapse: function, signals produced by neurons, Sensors function, Glial cells, molecular and cellular organization of neuronal differentiation, characterization of neuronal cells.

# UNIT III - NEUROPHYSIOLOGY AND NEUROPHARMACOLOGY

Resting and action potentials; Mechanism of action potential conduction; Voltage dependent channels; nodes of Ranvier; Chemical and electrical synaptic transmission. Synaptic transmission, neurotransmitters and their release; fast and slow neurotransmission; characteristics of neurites; hormones and their effect on neuronal function.

## **UNIT IV – NEUROLOGICAL DISORDERS**

Pathogenesis, Genetic basis of neurological disorders, Psychiatric Disorders: Psychiatric epidemiology, Unipolar depression, Bipolar depression, Seasonal affective disorder, Panic disorder, Autism, Stroke, Huntington disease.

# UNIT V – BEHAVIOUR SCIENCE

### Approved by Twelfth Academic Council

(9)

(9)

(9)

(9)

Neuronal mechanism of behaviour, Animal behaviour, Behaviour in various environments, Behavioural and cognitive neuroscience, Behavioural studies using animal model, Testing motor functions, Grip Strength Test, Testing Cognitive Functions, Learning and memory related test.

# TOTAL (L:45) = 45 PERIODS

## TEXT BOOKS:

- I. Georg Goldenberg, Bruce L. Miller, "Neuropsychology and Behavioral Neurology" Handbook of Clinical Neurology, Elsevier libgen.lc., 2008.
- 2. Michael J. Aminoff, Handbook of Clinical Neurology, Elsevier, London, 2012.

- 1. Mason P., Medical Neurobiology, Oxford University Press, 2011.
- 2. Mathews G.G. Neurobiology, 2nd edition, Blackwell Science, UK, 2000.
- 3. Gordon M. Shepherd G.M, and Shepherd Neurobiology, 3rd Edition Oxford University Press, USA, 1994.

					Mappi	ing of (	COs w	ith PO	s / <b>PSC</b>	Os				
<b>60</b> -						P	Os						PSO	Os
COs	I	2	3	4	5	6	7	8	9	10	11	12	I	2
I	3													
2		3												
3				3										
4					2									2
5						3	3					3		
<b>CO</b> (W.A)	3	3		3	2	3	3					3		2



		22BMX07 - NUCLEAR ME	DICINE				
				L	Т	Ρ	С
				3	0	0	3
PRE-R	EQUISITE: N	IIL					
		• To understand the concepts of physic	s used in nuclear m	nedicin	e.		
		<ul> <li>To understand the construction and medicine instruments.</li> </ul>	principle of opera	tion c	of vario	ous nu	clear
Cours	e Objectives:	<ul> <li>To study the diagnostic applications of</li> </ul>	f nuclear medicine				
		<ul> <li>To study the therapeutic applications</li> </ul>					
		<ul> <li>To analyze radiation safety procedure</li> </ul>					
The Stud	<b>C</b> lent will be able	Course Outcomes	Cognitive Level	in	End S	ge of ( emes natio	ter
соі	Apply diagno radionuclides conditions.	stic and therapeutic techniques using to diagnose and treat medical	Ap		4	0%	
CO2	Illustrate th radioactivity medicine.	e principles and mechanisms of and radiation interaction in nuclear	An		4	0%	
СОЗ	effectively, i	nuclear medicine instrumentation ncluding gamma cameras, radiation electronic systems.	An		I	5%	
CO4	and ethical	implement radiation safety protocols standards in the use of radioactive ealthcare environments.	E		ļ	5%	
CO5	,	mation, identify key issues and propose tions in complex biomedical contexts case studies.	An	Int	ernal A	Assessr	nent

## UNIT I – BASICS OF NUCLEAR MEDICINE

Radioactivity and Interaction of Radiation; Alpha, Beta and Gamma Emission, Laws of Radioactive Decay, Mechanisms of Radioactive Delay, Radiation Intensity and Exposure, Decay Schemes and Energy Levels, Compton Scattering, Pair Productions, Particle Interactions.

## UNIT II - NUCLEAR MEDICINE INSTRUMENTATION

Construction and Principle Operation of Gamma Camera, Rectilinear Scanner, Basic Principles of Pulse Height Analyzer, Radiation Detectors-Ionization Chamber, Geiger Muller Counter, Semiconductor Detectors, Scintillation Detectors, Electronic Instrumentation for Radiation Detection System.

## UNIT III – DIAGNOSTIC APPLICATIONS OF RADIONUCLIDE

(9)

(9)

(9)

PET-CT, Single Photon Emission Computed Tomography (SPECT), Radio Iodine Therapy for Thyrotoxicosis, Differentiated Thyroid Cancers, Palliative Treatment for Bone Metastasis - 32P and 89 Strontium Dosage

# UNIT IV – THERAPEUTIC APPLICATIONS OF RADIONUCLIDE

Intravascular Particulate Radio Nuclide Therapy, Receptor Targeted Therapy, 1311- MIBG Therapy, Targeted Internal Radiation in HCC: 90 Y, Radio - Synovectomy using Yttrium

## UNIT V – RADIATION SAFETY

Radiation Protection in Different Nuclear Isotope Therapy Procedures, Management of Radiation Accidents, Radiation Effect on Pregnancy and Fertility, Diagnosis, Evaluation and Treatment of Radiation Overexposure, Instruments used in Radiation Survey & Monitoring, Handling of Radioactive Patients, Role of National and International Bodies in Radiation Safety, ICRP Recommendations, BARC Regulations Regarding Limits of Radiation Exposure.

## TEXT BOOKS:

- 1. Simon Cherry, James Sorenson and Michael Phelps. "Physics in Nuclear Medicine", 4th Edition, Elsevier Saunders, 2012.
- 2. Essential Nuclear Medicine Physics, Rachel A Powsner and Edward R Powsner, 2nd Edition, Blackwell publishing, 2006.

#### **REFERENCES:**

- 1. Max. H. Lombardi, "Radiation Safety in Nuclear Medicine", 2nd Edition, CRC Press, Florida, USA, 1999.
- 2. Fred A Mettler and Milton J Guiberteau, "Essentials of Nuclear Medicine and Molecular Imaging", 7th Edition, Elsevier, 2018.
- 3. Harvey Ziessman, Janis O Malley and James Thrall, "Nuclear Medicine", 4th Edition, Elsevier, 2013.
- 4. Pete Shackett, "Nuclear Medicine Technology", 2nd Edition, Lipkott William Wilkkins, USA, 2008.
- 5. Jennifer Prekeges, "Nuclear Medicine Instrumentation", 2nd Revised Edition, John and Barelett Publishers, Inc USA, 2012.
- 6. Christian, Paul E., and Kristen M. Waterstram-Rich. Nuclear Medicine and PET/CT-E-Book: Nuclear Medicine and PET/CT-E-Book. Elsevier Health Sciences, 2013.

				1	<b>1</b> appin	g of C	Os wit	th POs	; / PSC	s				
COs							POs						PS	SOs
COS	I	2	3	4	5	6	7	8	9	10	11	12	Ι	2
I	3			2										
2	3	2												
3			2	2									2	
4		2			2			3						
5						3	2			2				
<b>CO</b> (W.A)	3	2	2	2	2	3	2	3		2			2	

(9)

(9)

TOTAL (L:45) = 45 PERIODS

	22	BMX08 - RADIOTHERAPY BASICS	S & APPLICATIO	ON			
				L	Т	Ρ	С
				3	0	0	3
PRE-R	EQUISITE: N	IL					
Cours	e Objectives:	<ul> <li>To provide a knowledge on the intera</li> <li>To infer knowledge on the principle lasers, and laser-tissue interactions.</li> <li>To analyze the various techniques and for medical applications.</li> <li>To have a better understanding about</li> <li>To understand dosimetric concepts a radiation therapy.</li> </ul>	es and application d instruments used radiation monitori	s of o I in ra ing ins	optical diatior strume	radiat 1 dosim nts.	netry
The Stud	C lent will be able	Course Outcomes to	Cognitive Level	in	End S	ge of ( emest ination	ter
СОІ		nowledge of sources, properties and of non-ionizing radiation in medical	Ар		4	0%	
CO2	Analyze Inte Biological Tiss	eractions Between Radiation and ues.	An		4	0%	
CO3		utilize various radiation detection and hniques for accurate measurement and cal practices.	-				
CO4	and underst	fective radiation monitoring techniques and key parameters for radiation nning in clinical settings.	E		Į	5%	
CO5	0	nts from expert talks to enhance their and problem-solving skills in medical ications.	An	Int	ernal A	Assessr	nent

# **UNIT I – REVIEW OF NONIONISING RADIATION PHYSICS IN MEDICINE**

Different Sources of Non Ionising Radiation -Their Physical; Properties - First Law of Photochemistry - Law of Reciprocity - Electrical Impedance and Biological Impedance - Principle and Theory of Thermography – Applications.

# UNIT II – TISSUE OPTICS

Various Types of Optical Radiations - UV, Visible and IR Sources - Lasers: Theory and Mechanism - Laser Surgical Systems - Measurement of Fluence from Optical Sources - Optical Properties of Tissues – Theory and Experimental Techniques - Interaction of Laser Radiation with Tissues – Photothermal -Photochemical – Photoablation – Electromechanical Effect.

# UNIT III – PRINCIPLES OF RADIATION DETECTION AND DOSIMETERS

Principles of Radiation Detection – Properties of Dosimeters - Theory of Gas Filled Detectors – Ion Chamber Dosimetry Systems - Free Air Ion Chamber – Parallel Plate Chamber - Ionization Chamber – Proportional Chamber - GM Counter – Condenser Type Chambers and Thimble Chambers Working and Different Applications – Film Dosimetery Luminescence Dosimetry – Semiconductor Dosimetry – Gel Dosimetry – Radiographic and Radiochromic Films – Scintillation Detections.

## **UNIT IV – RADIATION MONITORING INSTRUMENTS**

(9)

(9)

Introduction – Operational Quantities for Radiation Monitoring – Area Survey Meters – Ionization Chambers – Proportional Counters – Neutron Area Survey Meters – GM Survey Meters – Scintillation Detectors – Personal Monitoring – Film Badge – TLD – Properties of Personal Monitors – Radio photo Luminescent Glass Dosimetry System – OSLD.

### **UNIT V – RADIATION TREATMENT PLANNING PARAMETERS**

(9)

Build-up, Central Axis Depth Doses for Different Energies and their Determination - Tissue Air Ratio, Tissue Maximum Ratio and Tissue Phantom Ratio - their Relationship - Back Scatter Factor – Phantom Scatter Factor – Collimator Scatter Factor - Source to Surface Distance – Dependence of SSD.

# TOTAL (L:45) = 45 PERIODS

## TEXT BOOKS:

- I. F M Khan, "Physics of Radiation Therapy", 3rd Edition, Liippincott Williams & Wilkins, USA, 2003.
- 2. W. R. Hendee, "Medical Radiation Physics", Year Book Medical Publishers Inc., London, 2003.

- I. E. B. Podgorsak, "Radiation Oncology Physics: A Handbook for teachers and students", IAEA publications 2005.
- 2. F. M. Khan, "The Physics of Radiation Therapy", 3rd Edition, Lippincott Williams and Wilkins, U.S.A., 2003.

					Mappi	ing of (	COs w	ith PO	s / PSC	Ds				
COs						Р	Os						PSC	Os
COS	I	2	3	4	5	6	7	8	9	10	11	12	I	2
I	3													
2				3										
3			3											
4		3	3										3	
5						3	3					3		I
<b>CO</b> (W.A)	3	3	3	3		3	3					3	3	Ι

		22BMXII - COMMUNICATIO	N SYSTEMS							
				L	Т	Ρ	С			
				3	0	0	3			
PRE-R	EQUISITE : N	NIL								
Cours	e Objectives:	<ul> <li>To infer knowledge on variou techniques</li> </ul>			-	modul	ation			
The Stud	<b>C</b> lent will be able	To study the principles behind va Course Outcomes to	Cognitive Level	We in	<sup>g.</sup> Eightag End S Exami	emes	ter			
соі	Demonstrate and reception	the performance of various transmission techniques.	Ap		2	0%				
CO2		coding techniques to convert real time suitable for transmission and reception.	Ap		4	0%				
CO3	O3 Analyze the various types of analog modulation An 20%									
CO4	Examine the preceivers.	performance of different transmitters and	An		2	0%				
CO5		in interdisciplinary teams, providing lutions, and embracing lifelong learning.	U	Int	ernal A	ssessr	nent			

# **UNIT I – ANALOG MODULATION**

Amplitude Modulation – AM, DSBSC, SSBSC, VSB – Angle Modulation – PM and FM – Modulators and Demodulators.

# **UNIT II – RECEIVER CHARACTERISTICS**

Noise Sources and Types – Noise Figure and Noise Temperature – Noise in Cascaded Systems – Single Tuned Receivers – Super Heterodyne Receivers.

# **UNIT III – INFORMATION THEORY**

Measure of Information - Entropy - Source Coding Theorem - Discrete Memoryless Channels - Lossless, Deterministic, Noiseless, BEC, BSC – Mutual Information – Channel Capacity – Shannon-Fano Coding, Huffman Coding, Run Length Coding, LZW Algorithm.

## **UNIT IV – BANDPASS SIGNALING**

Geometric Representation of Signals – Correlator and Matched Filter – ML Detection – Generation And Detection, PSD, BER of Coherent BPSK, BFSK, QPSK - Principles of QAM - Structure of non-coherent receivers - BFSK, DPSK.

## **UNIT V – ERROR CONTROL CODING TECHNIQUES**

Channel Coding Theorem - Linear Block Codes - Hamming Codes - Cyclic Codes (CRC) -Convolutional Codes - Viterbi Decoding (Soft/Hard Decision Decoding).

## TOTAL (L:45) = 45 PERIODS

(9)

(9)

- (9)
- (9)

## **TEXT BOOKS**:

- I. B. P. Lathi, "Modern Digital and Analog Communication Systems", 3rd Edition, Oxford University Press, 2007.
- 2. H Taub, D L Schilling and G Saha, "Principles of Communication Systems", 3rd Edition, TMH, 2007.
- 3. S. Haykin, "Digital Communications", John Wiley, 2005.

- I. H P Hsu, Schaum, "Outline Series, Analog and Digital Communications", TMH, 2006.
- 2. B. Sklar, "Digital Communications Fundamentals and Applications", 2nd Edition, Pearson Education, 2007.

				Μ	apping	g of CC	<b>)</b> s with	POs /	PSOs					
						РС	Ds						PS	Os
COs	I	2	3	4	5	6	7	8	9	10	11	12	I	2
I	3												I	
2	3													
3			3											
4				3										
5						I			2			2	I	I
CO (W.A)	3		3	3		I			2			2	Ι	I



		22BMX12 - MEDICAL O	PTICS				
				L	Т	Ρ	С
				3	0	0	3
PRE-R	EQUISITE: N	IL					
Cours	e Objectives:	<ul> <li>To introduce the basic instrumentation</li> <li>To acquire knowledge about the properties of tissues.</li> <li>To understand the practical applications.</li> <li>To understand the practical applications.</li> <li>To understand the phenomenon applications of optics related to the properties of optics related to the phenomenon applications.</li> </ul>	physical propertie dications of optic ications of optics of laser tissue int	es of s rel relat eract	light ated ated ated to	to sui diagn	rgical ostic
The Stud	<b>C</b> lent will be able	ourse Outcomes to	Cognitive Level	in	End S	ge of ( emes inatio	ter
соі	Explain about optics.	essential instruments used in medical	Ap		3	0%	
CO2	Apply appropr	iate Laser for surgical applications.	Ар		3	0%	
CO3	Apply optics of therapeutic ap	oncept for Non-thermal diagnostic and plications.	Ap		2	.0%	
CO4	Analyze the visualizing its s	optical properties of tissues for tructure.	An		2	0%	
CO5		locument the case study on usage of I Therapeutic equipments.	An	Int	ernal A	Assessr	nent

## **UNIT I – INSTRUMENTATION IN PHOTONICS**

Review of Basic Properties of Light - Reflection, Refraction, Scattering, Fluorescence and Phosphorescence. Instrumentation for Absorption, Scattering and Emission Measurements, Excitation Light Sources – High Pressure Arc Lamp, LEDs, Lasers. Optical Filters. Optical Detectors - Time Resolved and Phase Resolved Detectors, Optical Tweezers.

# **UNIT II – OPTICAL PROPERTIES OF THE TISSUES**

Light Transport Inside the Tissue, Optical Properties of Tissue. Laser Characteristics as applied to Medicine and Biology - Laser Tissue Interaction - Chemical, Thermal, and Electro mechanical. Photo Ablative Processes.

# **UNIT III – SURGICAL APPLICATIONS OF LASERS**

Lasers in Ophthalmology - Dermatology - Dentistry - Urology - Otolaryngology - Tissue Welding.

## **UNIT IV – NON-THERMAL DIAGNOSTIC APPLICATIONS**

(9)

Optical Coherence Tomography, Elastography, Laser Induced Fluorescence (LIF)-Imaging, FLIM Raman Spectroscopy and Imaging, FLIM – Holographic and Speckle Application of Lasers in Biology and Medicine.

(9)

(9)

# UNIT V – THERAPEUTIC APPLICATIONS

Phototherapy, Photodynamic Therapy (PDT) - Principle and Mechanism - Oncological and Nononcological Applications of PDT - Biostimulation Effect – Applications - Laser Safety Procedures.

# TOTAL(L:45) = 45PERIODS

(9)

# TEXTBOOKS:

- 1. Markolf H. Niemz, "Laser-Tissue Interaction Fundamentals and Applications", Springer, 2007.
- 2. Paras N. Prasad, "Introduction to Bio photonics", A. John Wiley and sons, Inc. Publications, 2003.

- 1. Helena Jelinkova, "Lasers for Medical Applications: Diagnostics, Therapy and Surgery", 1st Edition, Woodhead Publishing, 2013.
- 2. Mark E. Brezinski, "Optical Coherence Tomography: Principles and Applications", Academic Press, 2006.
- 3. R. Splinter and B.A. Hooper, "An Introduction to Biomedical Optics", Taylor and Francis, 2007.
- 4. Tuan Vo Dinh, "Biomedical Photonics Handbook", CRC Press LLC, 2014.

					Mappi	ng of C	COs w	ith PO	s / <b>PSC</b>	Ds				
COs						Р	Os						PSC	Ds
COS	I	2	3	4	5	6	7	8	9	10	11	12	I	2
I	3		2											
2		3		2										
3		3				2								2
4		3				2							2	
5				2	2									
<b>CO</b> (W.A)	3	3		3		2			3			2	2	2

		22BMX13 - BODY AREA N	ETWORKS				
				L	Т	Ρ	С
				3	0	0	3
PRE-R	EQUISITE: N	IL					
		• To know about BAN network.					
		• To know the hardware requirement	nt of BAN.				
Cours	e Objectives:	• To understand the various commu	nication standards.				
		• To understand the communication	and security aspec	ts in t	he BAI	N.	
		To know the applications of BAN i	n the field of medic	ine.			
		Course Outcomes	Cognitive			ge of <b>C</b>	
The Stud	lent will be able		Level			emest	
					Exami	natior	า
сог		portance and role of body area	Ap		3	0%	
	networks.		- F				
CO2	Analyze the va	arious components used for BAN.	An		3	0%	
	· · · · ·						
CO3		emonstrate the various communication security aspects.	An		2	0%	
		security aspects.					
CO4		nced monitoring systems for diverse	An		2	0%	
	healthcare app	Dilcations.					
CO5	Demonstrate	and communicate effectively the	Ap	Int	ornal (	Assessn	nont
	various applica	ations of BAN.	P		ernai P	1335331	ient

# **UNIT I – INTRODUCTION BAN**

Definition, BAN and Healthcare, Technical Challenges - Sensor Design, Biocompatibility, Energy Supply, Optimal Node Placement, Number of Nodes, System Security and Reliability, BAN Architecture – Introduction.

## UNIT II – HARDWARE FOR BAN

Processor - Low Power MCUs, Mobile Computing MCUs, Integrated Processor with Radio Transceiver, Memory, Antenna - PCB Antenna, Wire Antenna, Ceramic Antenna, External Antenna, Sensor Interface, Power Sources - Batteries and Fuel Cells for Sensor Nodes.

# UNIT III – WIRELESS COMMUNICATION AND NETWORK

RF Communication in Body, Antenna Design and Testing, Propagation, Base Station - Network topology – Stand-alone BAN, Wireless Personal Area Network Technologies - IEEE 802.15.1, IEEE P802.15.13, IEEE 802.15.14, Zigbee.

# UNIT IV - COEXISTENCE ISSUES WITH BAN

Interferences – Intrinsic - Extrinsic, Effect on Transmission, Counter Measures - on Physical Layer and Data Link Layer, Regulatory Issues - Medical Device Regulation in USA and Asia, Security and Self-protection - Bacterial Attacks, Virus Infection, Secured Protocols.

# UNIT V – APPLICATIONS OF BAN

Monitoring Patients with Chronic Disease, Hospital Patients, Elderly Patients, Cardiac Arrythmias Monitoring, Multi patient Monitoring Systems, Multichannel Neural Recording, Gait Analysis, Sports Medicine, Electronic Pill.

# TOTAL(L:45) = 45PERIODS

(9)

(9)

(9)

(9)

## TEXTBOOKS:

- 1. Mehmet R. Yuce and Jamil Y .Khan, "Wireless Body Area Networks Technology, Implementation, and Applications", Pan Stanford Publishing Pte. Ltd., Singapore, 2012
- 2. Sandeep K.S. Gupta, Tridib Mukherjee and Krishna Kumar Venkata Subramanian, "Body Area Networks Safety, Security, and Sustainability", Cambridge University Press, 2013.

- 1. Zhang, Yuan-Ting, "Wearable Medical Sensors and Systems", Springer, 2013.
- 2. Guang-ZhongYang, "Body Sensor Networks", 2<sup>nd</sup> Edition, Springer, 2014.
- 3. Annalisa Bonfiglio, Danilo De Rossi, "Wearable Monitoring Systems", Springer, 2011.

					Марр	oing of	Cos w	ith Po	s / PSC	)s				
<b>60</b> -						F	os						PSC	Ds
COs	I	2	3	4	5	6	7	8	9	10	11	12	I	2
I	3													
2		3												
3					3									
4				3									3	
5									3		2	2		
<b>CO</b> (W.A)	3	3		3	3				3		2	2	3	



		22BMX14 - MEDICAL WEARA	BLE DEVICES				
				L	Т	Ρ	С
				3	0	0	3
PRE-R	EQUISITE: N						
		• To understand about the various measurements.	sensors used for	r phy	siologi	cal sy	stem
		<ul> <li>To gain knowledge about bio signal a methods for human systems.</li> </ul>	acquisition method	s and	signal	proce	ssing
Cours	e Objectives:	<ul> <li>To know the energy harvesting from</li> <li>To understand the affiliation of wirele</li> </ul>		and B	AN in	Tele h	ealth
		technology.				l ele li	curch
		<ul> <li>To understand various application technology.</li> </ul>	s of wearable de	evices	in T	ele h	ealth
	c	Course Outcomes	Cognitive		eighta End S	-	
The Stuc	lent will be able	to	Level		End S Exami		
соі	Explain variou physiological s	s sensors used for measurements in systems.	Ар		3	0%	
CO2		io signal acquisition methods and signal action and signal actions for human systems.	An		3	0%	
CO3	Analyze the us wearable devi	sage of optimized energy techniques for ces.	An		2	0%	
CO4	Analyze the w Tele health te	rireless communication and BAN in chnology.	An		2	0%	
CO5		tively to communicate as an individual se study on wireless health systems.	Ap	Int	ernal A	Assessr	nent

## **UNIT I – SENSORS**

Need for Wearable Systems, Sensors for Wearable Systems – Inertia Movement Sensors, Respiration Activity Sensor, Inductive Plethysmography, Impedance Plethysmography, Pneumography, Wearable Ground Reaction Force Sensor, GSR, Radiant Thermal Sensor, Wearable Motion Sensors, CMOS – Based Biosensors, E-Textiles, Bio compatibility.

# UNIT II – SIGNAL PROCESSING

Wearability Issues – Physical Shape and Placement of Sensor, Technical Challenges – Sensor Design, Signal Acquisition, Constraint on Sampling Frequency for Reduced Energy Consumption, Light Weight Signal Processing, Rejection of Irrelevant Information, Data Mining.

# **UNIT III – ENERGY HARVESTING FOR WEARABLE DEVICES**

Solar Cell, Vibration Based, Thermal Based, Human Body as a Heat Source for Power Generation, Hybrid Thermoelectric Photovoltaic Energy Harvests, Thermopiles.

## **UNIT IV – WIRELESS HEALTH SYSTEMS**

(9)

- (9)
- (9)

Need for Wireless Monitoring, Definition of Body Area Network, BAN and Healthcare, Technical Challenges – System Security and Reliability, BAN Architecture – Introduction, Wireless Communication Techniques.

#### UNIT V – APPLICATIONS OF WEARABLE SYSTEMS

(9)

Medical Diagnostics, Medical Monitoring – Patients with Chronic Disease, Hospital Patients, Elderly Patients, Multi parameter Monitoring, Neural Recording, Gait Analysis, Sports Medicine, Smart Fabrics.

## TOTAL(L:45)=45PERIODS

## TEXTBOOKS:

- Edward Sazonov and Michael R Neuman, "Wearable Sensors: Fundamentals, Implementation and Applications", Academic Press, USA, 2014.
- 2. Annalisa Bonfiglio and Danilo De Rossi, "Wearable Monitoring Systems", Springer, 2011.

- 1. Sandeep K.S. Gupta, Tridib Mukherjee and Krishna Kumar Venkatasubramanian, "Body Area Networks Safety, Security, and Sustainability," Cambridge University Press, 2013.
- 2. Andreas Lymberis and Danilo de Rossi, "Wearable eHealth Systems for Personalized Health Management – State of the Art and Future Challenges", IOS press, The Netherlands, 2004.
- 3. Hang, Yuan-Ting, "Wearable Medical Sensors and Systems", Springer, 2013.
- 4. Mehmet R. Yuce, Jamil Y. Khan, "Wireless Body Area Networks Technology, Implementation and Applications", Pan Stanford Publishing Pvt. Ltd, Singapore, 2012.
- 5. Guang-ZhongYang, "Body Sensor Networks", 2<sup>nd</sup> Edition, Springer, 2014.

					Марр	ing of	COs w	ith PO	s / PSC	Os				
<b>60</b>						F	POs						PS	Os
COs	I	2	3	4	5	6	7	8	9	10	11	12	I	2
I	3	2											2	
2		3											2	
3			3											2
4		2		3									2	
5														
<b>CO</b> (W.A)	3	2.3	3	3					3	3		2	2	2



		22BMX15 - TELEMEDICINE ANI	D MEDICAL Io	Т			
				L	т	Ρ	С
				3	0	0	3
PRE-R	EQUISITE: N	IL					
Cours	e Objectives:	<ul> <li>To learn the key principles for tele telemedicine.</li> <li>To know telemedical standards.</li> <li>To understand telemedical technolog</li> <li>To understand aspects of IoT in tele</li> <li>To gain knowledge on application of</li> </ul>	gy and mobile telen medicine.	nedici		nologi	es in
The Stuc	<b>C</b> lent will be able	<b>Course Outcomes</b> to	Cognitive Level	in	End S	ge of ( emes natio	ter
соі		volution, principles, and communication of telemedicine technology.	Ap		3	0%	
CO2	Apply mobile healthcare del	telemedicine technologies for effective ivery.	Ap		3	0%	
CO3	Analyze data s telemedicine.	security standards and protocols used in	An		I	5%	
CO4	Assess the im on healthcare	pact of IoT and telehealth technologies services.	Е		ļ	5%	
CO5		lependent/team learning, Communicate l engage in lifelong learning.	Ар	Int	ernal A	Assessr	nent

# **UNIT I – TELEMEDICAL TECHNOLOGY**

Evolution of Telemedicine, Functional Diagram of Telemedicine System, Telemedicine, Telehealth, Tele care, Organs of Telemedicine, Principles of Multimedia, PSTN, POTS, ANT, ISDN, Internet, Air/ Wireless Communications, Types of Antenna, Integration and Operational Issues, Communication Infrastructure for Telemedicine. Mobile Hand Held Devices and Mobile Communication. Internet Technology and Telemedicine using World Wide Web (www). Clinical Data – Local and Centralized.

#### **UNIT II – TELEMEDICAL STANDARDS**

Data Security and Standards - Mechanisms of Encryption, Phases Of Encryption. Protocols: TCP/IP, ISO-OSI, Standards to followed DICOM, HL7, H. 320 series (Video phone based ISBN) T. 120, H.324 (Video phone based PSTN), Video Conferencing, Real-time Telemedicine Integrating Doctors / Hospitals, Clinical Laboratory Data, Radiological Data, and Other Clinically Significant Biomedical Data, Administration of Centralized Medical Data, Security and Confidentially of Medical Records and Access Control, Cyber Laws related to Telemedicine.

## **UNIT III – MOBILE TELEMEDICINE**

Tele radiology: Definition, Basic parts, Tele pathology, Multimedia Databases, Color Images of Sufficient Resolution, Dynamic Range, Spatial Resolution, Compression Methods, Interactive Control of Color, Medical Information Storage and Management for Telemedicine - Patient Information Medical History, Test Reports, Medical Images Diagnosis and Treatment. Hospital Information System - Doctors, Paramedics, Facilities Available. Pharmaceutical Information System.

## UNIT IV - INTRODUCTION TO IoT

#### Approved by Twelfth Academic Council

(9)

(9)

(9)

Introduction to Internet of Things (IoT). Review of CC3200 Core and its Architecture, Introduction to Advanced ARM Cortex M4 Architecture, Peripherals Overview, User API, Power Challenges with IoT, CC3200 Simple Link Applications, Starting with Code Composer Studio V6. Various Wireless Protocols and its Applications: ZigBee, Bluetooth Low Energy, 6LowPAN, Wi-Fi.

# **UNIT V – APPLICATIONS OF TELEHEALTH TECHNOLOGY**

(9)

Telemedicine Access to Health Care Services – Health Education and Self-care - Introduction to Robotics Surgery, Telesurgery, Telecardiology, Teleoncology, Telemedicine in Neurosciences -Electronic Documentation - e-health Services - Security and Interoperability - Telemedicine Access to Health Care Services - Introduction to WLAN, WLAN Parameters, AP/STATION Modes and its Security Types, Socket Connection, WLAN AP and WLAN STATION Configuration Settings.

# TOTAL(L:45) = 45PERIODS

## **TEXTBOOKS**:

- 1. R. S. Khandpur, "Telemedicine Technology and Applications (mhealth, Telehealth and ehealth)", PHI Learning Pvt. Ltd., Delhi, 2017.
- 2. Wootton, R., Craig, J., and Patterson, V., "Introduction to Telemedicine", Royal Society of Medicine Press Ltd., Taylor & Francis, 2006.

- 1. Latifi, R, "Current Principles and Practices of Telemedicine and e-Health", IOHS Press, Washington DC, 2008.
- 2. Bashshur, R. L. and Shannon G. W., "History of Telemedicine", New Rochelle NY: Mary Ann Liebert Publishers, 2009.
- 3. Victor Lyuboslavsky, "Telemedicine and Telehealth 2.0: A Practical Guide for Medical Providers and Patients", 1st Edition, Create Space Independent Publishing Platform, 2015.

					Mappi	ing of (	COs w	ith PO	s / PSC	Ds				
<b>CO</b> -						Р	Os						PS	Os
COs	I	2	3	4	5	6	7	8	9	10	11	12	I	2
I	3													
2	2	3												
3			3		2									2
4				3										
5									3	2		3		
<b>CO</b> (W.A)	2.5	3	3	3	2				3	2		3		2

		22BMX16 - MEDICAL INFO	RMATICS				
				L	Т	Ρ	С
				3	0	0	3
PRE-R	EQUISITE: N	IL					
Cours	e Objectives:	<ul> <li>To learn ICT applications in meinformatics.</li> <li>To understand the theories and pusters in the light of medical standa</li> <li>To know medical data formats an systems for data acquisition and stor</li> <li>To introduce the basics of bioinform the standards in proper health care of</li> <li>To understand the recent trends in results.</li> </ul>	ractices adopted in ards. d recent trends in rage. matics, resources in delivery.	n Hos n Hos n the	spital   spital	nform	ation ation
The Stud	C lent will be able	<b>ourse Outcomes</b> to	Cognitive Level	in	End S	ge of ( emes inatio	ter
соі		applications of GRID and cloud personalized e-health services and	Ap		4	0%	
CO2		structure and functional capabilities of natics and hospital information systems.	An		4	0%	
CO3		stems for the acquisition, storage, and of medical data.	An		I	5%	
CO4		development and impact of medical luding IEEE 11073, HL7, DICOM, and	E		ļ	5%	
CO5		study as an individual to present a case nar on advanced topics.	С	Int	ernal A	Assessr	nent

## **UNIT I – MEDICAL INFORMATICS**

Introduction - Medical Informatics – Bioinformatics – Health Informatics - Structure of Medical Informatics – Functional Capabilities of Hospital Information System - On-line Services and Off – Line Services - History taken by Computer, Dialogue with the Computer.

#### **UNIT II – MEDICAL STANDARDS**

Evolution of Medical Standards – IEEE 11073 - HL7 – DICOM – IRMA - LOINC – HIPPA – Electronics Patient Records – Healthcare Standard Organizations – JCAHO (Join Commission on Accreditation of Healthcare Organization) – JCIA (Joint Commission International Accreditation) - Evidence Based Medicine - Bioethics.

## **UNIT III – MEDICAL DATA ACQUISITION AND STORAGE**

Plug-in Data Acquisition and Control Boards – Data Acquisition using Serial Interface - Medical Data Formats – Signal, Image and Video Formats – Medical Data bases - Automation in Clinical Laboratories -Intelligent Laboratory Information System - PACS, Data mining.

## UNIT IV – HEALTH INFORMATICS

(9)

(9)

(9)

Bioinformatics Databases, Bio-information Technologies, Semantic Web and Bioinformatics, Genome Projects, Clinical Informatics, Nursing Informatics, Public Health Informatics - Education and Training.

# UNIT V – RECENT TRENDS IN MEDICAL INFORMATICS

(9)

Medical Expert Systems, Virtual Reality Applications in Medicine, Virtual Environment - Surgical Simulation – Radiation Therapy and Planning – Telemedicine – Virtual Hospitals - Smart Medical Homes – Personalized e-Health Services – Biometrics - GRID and Cloud Computing in Medicine.

### **TEXTBOOKS**:

## TOTAL(L:45) = 45 PERIODS

- 1. R. D. Lele, "Computers in Medicine: Progress in Medical Informatics", Tata McGraw Hill Publishing Computers Ltd., New Delhi, 2005.
- 2. Mohan Bansal, "Medical Informatics", Tata McGraw Hill Publishing Computers Ltd., New Delhi, 2003.

#### **REFERENCES:**

I. Mathivanan. N, "PC-Based Instrumentation", Prentice Hall of India Pvt. Ltd., New Delhi, 2007.

- 2. Yi Ping Phoebe Chen, "Bioinformatics Technologies", Springer International Edition, New Delhi, 2007.
- 3. Orpita Bosu and Simminder Kaur Thukral, "Bioinformatics Databases, Tools and Algorithms", Oxford University Press, 2007.

					Mappi	ng of C	COs wi	ith PO	s / PSC	)s				
COs						P	<b>'O</b> s						PSOs	
COS	I	2	3	4	5	6	7	8	9	10	11	12	I	2
I			2	3										
2		3												
3			3		2									2
4	3	3												
5									3		2	2		
<b>CO</b> (W.A)	3	3	2.5	3	2				3		2	2		2



		22BMX17 - MEDICAL TEX	XTILES				
				L	Т	Ρ	С
				3	0	0	3
PRE-R	EQUISITE: N	IIL					
Cours	e Objectives:	<ul> <li>Provide students with a foundati including their properties, classi healthcare.</li> <li>Equip students with the knowledg textiles, and their innovative uses relevant legal and ethical aspects.</li> </ul>	fications, and va	anced	appl mate	ication rials, s	s in smart
The Stud	<b>C</b> lent will be able	<b>Course Outcomes</b> to	Cognitive Level	in	End S	ge of ( emes inatio	ter
соі	applications, garments, si	e-based systems for various medical including bandages, compression utures, implantables, extracorporeal drug delivery textiles.	Ар		4	0%	
CO2	methods of r	properties, applications, and testing medical textiles, including antimicrobial fibrous materials and super absorbent	An		4	0%	
СОЗ	•	e use of textile sensors and electronics ktiles, and address the legal and ethical d.	An		I	5%	
CO4		properties, applications and role of n tissue engineering.	E		!	5%	
CO5	Document ar various smart	nd present the comparative study of textiles.	E	Int	ernal A	Assessr	nent

## **UNIT I – INTRODUCTION**

Medical textiles, classification, current market scenario in international and national level, government initiatives; antimicrobial fibres and finishes; nano fibrous materials and films; super absorbent polymers; operating room garments; personal health care and hygiene products and their testing methods; applications of non, wovens in medicine; textiles in infection prevention control.

## UNIT II – BIOPOLYMERS

Biopolymers: classification and their properties, requirements, and applications, testing methods; In vitro tests, direct contact, agar diffusion & elution methods, in vivo assessment of tissue compatibility. Tissue engineering: properties and materials of scaffolds, relationship between textile architecture and cell behavior, applications of textile scaffolds in tissue engineering.

# UNIT III – IMPLANTABLES, NON - IMPLANTABLES AND DRUG DELIVERY

Bandages, types, properties and applications; compression garments, types, properties and applications; sutures: types and properties; implantable textiles: hernia mesh , vascular prostheses , stents; Extra corporeal materials: Cartilage nerves , liver ligaments, kidney, tendons, cornea; Drug delivery textiles: Classification, mechanism various fabrication methods, characterization , applications.

# UNIT IV – WOUND CARE AND REUSABLE MEDICAL TEXTILES

(9)

(9)

(9)

## **UNIT V – SMART MEDICAL TEXTILES AND LEGAL ISSUES**

Smart textiles , types, characteristics , smart textiles in wound care; applications of phase change and shape memory materials , monitoring pregnancy, children and cardio patients , mobile health monitoring; electronics in medical textiles; Smart textiles in rehabilitation and applications; textile sensors for healthcare; legal and ethical values involved in the medical textile materials.

## TOTAL (L:45) = 45 PERIODS

(9)

## **TEXT BOOKS:**

- 1. Joon B. Park., and Joseph D. Bronzino., Biomaterials, Principles and Applications, CRCPress, Boca Raton London, New York, Washington, D.C. 2002.
- 2. Anand S.C., Kennedy J.F., Miraftab M., and Rajendran S., Medical Textiles and Biomaterials for Health Care, Wood head Publishing Ltd., 2006.
- 3. Horrocks A R, Anand S C , Handbook of Technical Textiles, Woodhead Publishing and Textile Institute, USA, 2000.

- 1. Adanur S., Wellington Sears Handbook of Industrial Textiles , Technomic Publishing Co. Inc., Lancaster Pennylvania, 1995, ISBN 1, 56676, 340, 14.
- 2. Michael Szycher and Steven James Lee, Modern Wound Dressing: A Systematic Approach to Wound Healing , Journal of Biomaterials Applications, 1992.

					Марр	ing of	COs w	ith PO	s / PSC	Os					
<b>60</b>		POs													
COs	I	I         2         3         4         5         6         7         8         9         10         11         12									I	2			
I			3	3											
2	3	3													
3				3									2		
4		3		3											
5									3	2		2			
<b>CO</b> (W.A)	3	3	3	3					3	2		2	2		

line

		22BMX18 - VIRTUAL REA	ALITY				
				L	Т	Ρ	С
				3	0	0	3
PRE-R	EQUISITE: NIL						
Cours	• se Objectives: •	To learn the key components and c including input and output devices. To understand the different types kinematic, physical, behavior modelin To assess the impact of VR on users issues, usability, and side effects like of To develop practical skills in VR pro- models, creating shapes, and desig systems. To explore various applications of V robotics, real-time tracking, gaming,	of modeling in V ng, and model man s, including perform cyber sickness. ogramming with Ja gning animated 3 VR technology in	/R, inc ageme mance, mance, D spr fields	luding nt. health , incluc ites a such a	geoma a and s ling loa nd pa s medi	etric, afety ading rticle
he Stuc	<b>Cou</b> dent will be able to	rse Outcomes	Cognitive Level	We in	eightag End S Exami	ge of Gemes	ter
COI		wledge of the components and /irtual Reality (VR) systems including devices.	Ap		4	0%	
CO2	Implement VR pr using Java 3D and	ogramming concepts and techniques I other tools.	Ap		4	0%	
CO3		ing techniques in VR, including ematics, physical, and behavior	An		I	5%	
CO4		ctors in VR systems, including user alth and safety issues, and usability.	E		5	5%	
CO5		ely to communicate as an individual utcome of the implemented work in	С	Int	ernal A	ssessr	nent

UNIT I – INTRODUCTION	(9)
The Three I's of Virtual Reality - Commercial VR Technology and the Five Classic Components System – Input. Devices :(Trackers, Navigation, and Gesture Interfaces): Three-Dimensional Trackers, Navigation and Manipulation-Interfaces and Gesture Interfaces-Output Devices: C Displays-Sound Displays & Haptic Feedback	Position
UNIT II – MODELING	(9)
Geometric Modelling - Kinematics Modelling- Physical Modelling - Behavior Modelling - Model Mana	gement.

# UNIT III – HUMAN FACTORS

Methodology and Terminology - User Performance Studies - VR Health and Safety Issues - Usability of Virtual Reality System - Cyber Sickness - Side Effects of Exposures to Virtual Reality Environment.

## UNIT IV – VR PROGRAMMING

(9)

Introducing Java 3D - Loading and Manipulating External Models - Using a Lathe to make Shapes. 3D Sprites - Animated 3D Sprites - Particle Systems.

# UNIT V – APPLICATIONS

Medical Applications - Robotics Applications - Advanced Real Time Tracking - Other Applications - Games, Movies, Simulations, Therapy.

#### TOTAL (L:45) = 45 PERIODS

(9)

#### **TEXT BOOKS**:

- 1. C. Burdea & Philippe Coiffet, "Virtual Reality Technology", 2nd Edition, Gregory, John Wiley & Sons, Inc., 2008.
- 2. Andrew Davison, "Killer Game Programming in Java", Oreilly SPD, 2005.

- I. John Vince, "Introduction to Virtual Reality", Springer-Verlag Ltd., 2004.
- 2. William R.Sherman and Alan B.Craig, "Understanding Virtual Reality Interface, Application, Design", The Morgan Kaufmann Series, 2003.

					Mappi	ing of <b>(</b>	COs w	ith PO	s / <b>PSC</b>	Ds					
<b>()</b>		POs													
COs	I	2	3	4	5	6	7	8	9	10	11	12	I	2	
I	3														
2					3									3	
3		3													
4			3			3									
5					3				3	3		3			
<b>CO</b> (W.A)	3	3	3		3	3			3	3		3		3	



		22BMX21 - SOFT COMPU	JTING				
				L	Т	Ρ	С
		•		3	0	0	3
PRE-R	EQUISITE: N						
Cours	e Objectives:	<ul> <li>To understand the basics of artific learning methods</li> <li>To learn how to design and use practical biomedical problems.</li> <li>To introduce the concepts of fuzz decisions with uncertain data</li> <li>To understand genetic algorithms a biomedical problems</li> <li>To explore hybrid computing technologic, and genetic algorithms.</li> </ul>	different types o zy logic and how and how they can	f neu it car optim neural	ral ne n help nize sc netw	in m blution	s for aking s for fuzzy
The Stud	<b>C</b> lent will be able	Course Outcomes to	Cognitive Level	in	ightag End S Exami	emes	ter
соі		l neural networks and learning methods edical problems.	Ap		4	0%	
CO2	architectures,	effectiveness of various neural network fuzzy logic systems and genetic real-world biomedical applications.	An		4	0%	
СОЗ	neural netwo	d computational systems combining rks, fuzzy logic and genetic algorithms biomedical solutions.	E		I	5%	
CO4	improvements engineering.	ne performance and potential s of computational models in biomedical	E		ļ	5%	
CO5		considerations and societal impacts of nputational techniques through seminars ns.	E	Int	ernal A	Assessr	nent

# **UNIT I – INTRODUCTION TO ARTIFICIAL NEURAL NETWORKS**

(9)

(9)

(9)

Characteristics - Learning Methods – Taxonomy – Evolution of Neural Networks – Mcculloch - Pitts Neuron - Linear Separability - Hebb Network - Supervised Learning Network: Perceptron Networks -Adaptive Linear Neuron, Multiple Adaptive Linear Neuron.

# **UNIT II – TYPES OF NEURAL NETWORKS**

BPN, RBF, TDNN - Associative Memory Network: Auto-Associative Memory Network, Hetero-Associative Memory Network, BAM, Hopfield Networks, Iterative Autoassociative Memory Network & Iterative Associative Memory Network – Unsupervised Learning Networks: Kohonen Self Organizing Feature Maps, LVQ – CP Networks, ART Network. Case Studies On Biomedical Applications.

# UNIT III – FUZZY LOGIC

Membership Functions: Features, Fuzzification, Methods of Membership Value Assignments -Defuzzification: Lambda Cuts - Methods - Fuzzy Arithmetic and Fuzzy Measures: Fuzzy Arithmetic -Extension Principle - Fuzzy Measures - Formation of Rules-Decomposition of Rules, Fuzzy Inference Systems - Overview of Fuzzy Expert System - Fuzzy Decision Making. Case Studies on Biomedical Applications.

### UNIT IV – GENETIC ALGORITHM

Genetic Algorithm and Search Space - General Genetic Algorithm, Operators - Generational Cycle, Stopping Condition, Constraints. Classification, Genetic Programming, Multilevel Optimization, Real Life Problem, Advances In GA. Case Studies on Biomedical Applications.

# **UNIT V – HYBRID SOFT COMPUTING TECHNIQUES**

(9)

(9)

Neuro-fuzzy Hybrid Systems - Genetic Neuro Hybrid Systems - Genetic Fuzzy Hybrid and Fuzzy Genetic Hybrid Systems - Simplified Fuzzy ARTMAP. Case Studies on Biomedical Applications.

# TOTAL (L:45) = 45 PERIODS

### TEXT BOOKS:

- 1. Laurene V. Fausett, "Fundamentals of Neural Networks: Architectures, Algorithms and Applications" Pearson Education, 2010.
- 2. S. N. Sivanandam and S.N.Deepa, "Principles of Soft Computing", Wiley India Pvt. Ltd, 2011.
- 3. J. S. R. Jang, C.T. Sun and E.Mizutani, "Neuro-Fuzzy and Soft Computing", Pearson Education 2004.

- 1. S. Rajasekaran and G. A .Vijayalakshmi Pai, "Neural Networks, Fuzzy Logic and Genetic Algorithm: Synthesis & Applications", Prentice-Hall of India Pvt. Ltd., 2006.
- 2. George J. Klir, Ute St. Clair, Bo Yuan, "Fuzzy Set Theory: Foundations and Applications", Prentice Hall, New Delhi. 1997.
- 3. Simon Haykin, "Neural Networks Comprehensive Foundation", 2nd Edition, Pearson Education, 2005.

					Mappi	ing of (	COs w	ith PO	s / <b>PSC</b>	Ds					
<b>CO</b> -		POs													
COs	I	2	3	4	5	6	7	8	9	10	11	12	I	2	
I	3	3													
2				3	3										
3			3			3									
4				3			2						2		
5									3	2		2			
<b>CO</b> (W.A)	3	3	3	3	3	3	2		3	3		3	2		



2	2BMX22 - PA	TTERN RECOGNITION TECHNIQ	UES AND ITS A	PPLI	САТ	IONS	
				L	т	Ρ	С
				3	0	0	3
PRE-R	EQUISITE: N	IL					
		• To understand pattern recognition an	d classification tech	nnique	s.		
		• To introduce clustering methods for a	unsupervised learni	ng and	d class	ificatior	า.
Cours	e Objectives:	• To study about feature extraction and	d structural pattern	recog	gnition	•	
Course	e Objectives.	• To equip students with knowledge	of Hidden Marko	ov Mo	dels (	HMM)	and
		Support Vector Machines (SVM).					
		• To explore recent advances and pract	tical applications of	•		•	
	c	Course Outcomes	Cognitive		<b>U</b>	ge of C	
The Stud	ent will be able		Level			emest	
I					-xam	inatior	ו
COI	Apply Advance	ed Pattern Recognition Techniques.	Ap		4	0%	
600	Analyze and	Solve Complex Problems Using				<b>0</b> 0/	
CO2	/	Machine Learning Algorithms.	An		4	0%	
CO3		medical Applications of Pattern	E		I	5%	
	Recognition.						
CO4	Design and De	evelop Pattern Classification Systems.	С		ļ	5%	
			-		•	•	
605	•	dern pattern recognition tools and					
CO5	techniques assignments.	in practical scenarios through	С	Int	ernal A	Assessn	nent

UNIT I – PATTERN CLASSIFIER	(9)
Overview of Pattern recognition – Discriminant functions – Supervised learning – Parametric estim Maximum Likelihood Estimation – Bayesian parameter Estimation – Problems with Bayes approach– classification by distance functions – Minimum distance pattern classifier.	
UNIT II – CLUSTERING	(9)
Clustering for unsupervised learning and classification – Clustering concept –Hierarchial clu Partitional clustering- k-means algorithm – Validity of Clusters.	istering,
UNIT III – FEATURE EXTRACTION AND STRUCTURAL PATTERN RECOGNITION	(9)
KL Transforms – Feature selection through functional approximation – Binary selection -Elements or grammars - Syntactic description - Stochastic grammars - Structural representation.	f formal
UNIT IV – HIDDEN MARKOV MODELS AND SUPPORT VECTOR MACHINE	(9)
State Machines – Hidden Markov Models – Training – Classification – Support vector Machine – Selection.	Feature
UNIT V – RECENT ADVANCES AND APPLICATIONS	(9)

Fuzzy logic – Fuzzy Pattern Classifiers – Case Study Using Fuzzy Pattern Classifiers CAD system in breast cancer detection, ECG signal classification, Fingerprint recognition, cell cytology classification.

## TOTAL (L:45) = 45 PERIODS

#### **TEXT BOOKS:**

- I. Andrew Webb, —Stastical Pattern Recognition, Arnold publishers, London, 2002.
- 2. C.M.Bishop, —Pattern Recognition and Machine Learning, Springer, 2006.
- 3. Earl Gose, Richard Johnsonbaugh Steve Jost, —Pattern Recognition and Image Analysis, Prentice Hall of India Pvt Ltd., New Delhi, 1996.

- 1. M. Narasimha Murthy and V. Susheela Devi, —Pattern Recognition, Springer 2011.
- 2. Robert J.Schalkoff, —Pattern Recognition Statistical, Structural and Neural Approaches, John Wiley & Sons Inc., New York, 1992.
- 3. R.O.Duda, P.E.Hart and D.G.Stork, —Pattern Classification, John Wiley, 2001.
- 4. S.Theodoridis and K.Koutroumbas, —Pattern Recognition, 4th Ed., Academic Press, 2008.

	Mapping of COs with POs / PSOs													
COs		POs												
COs	I	1         2         3         4         5         6         7         8         9         10         11         12											I	2
I	3													
2				3										
3		3					3						3	
4			3											
5					3				3			2		3
<b>CO</b> (W.A)	3	3	3	3	3		3		3			2	3	3

Mr.

	22	2BMX23 - MACHINE LEARNING F	OR HEALTHCA	RE			
				L	т	Ρ	С
				3	0	0	3
PRE-R	EQUISITE: N	IL					
		• To provide a comprehensive unders	tanding of supervis	ed lear	ning t	echniq	ues.
		• To introduce unsupervised learning	methods				
Cours	e Objectives:	• To equip with the skills to evaluate selection techniques	e machine learning	g algor	ithms	and m	nodel
		• To delve into advanced topics in ma	chine learning.				
		• To explore scalable machine learning	g approaches.				
The Stuc	dent will be able	C <b>ourse Outcomes</b> to	Cognitive Level	in	End S	ge of ( emestination	ter
соі		machine learning techniques for data attern recognition.	Ap		4	0%	
CO2	Illustrate scala	ble machine learning solutions.	Ap		4	0%	
CO3		ications in healthcare for improved d treatment strategies.	An		I	5%	
CO4		performance, conduct model selection for effective decision-making.	E		ļ	5%	
CO5	concepts three proficiency in	ractical application of machine learning ough assignments, fostering hands-on n algorithm implementation, model I real-world problem-solving.	Ар	Inte	ernal A	Assessr	nent

## **UNIT I – SUPERVISED LEARNING**

Basic Methods: Distance-Based Methods, Nearest-Neighbours, Decision Trees, Naive Bayes Linear Models: Linear Regression, Logistic Regression, Generalized Linear Models Support Vector Machines, Nonlinearity and Kernel Methods-Beyond Binary Classification: Multi-Class/Structured Outputs, Ranking.

## **UNIT II – UNSUPERVISED LEARNING**

Clustering: K-means/Kernel K-means, Dimensionality Reduction: PCA and kernel PCA, Matrix Factorization and Matrix Completion, Generative Models (Mixture Models and Latent Factor Models)

# UNIT III – EVALUATING ALGORITHMS

Machine Learning Algorithms and Model Selection, Introduction to Statistical Learning Theory, Ensemble Methods, Boosting, Bagging, Random Forests.

## UNIT IV – SPARSE MODELING AND ESTIMATION

Modeling Sequence/Time-Series Data, Deep Learning and Feature Representation Learning. Medical applications case study.

(9)

(9)

(9)

## 178 | Page

# UNIT V – SCALABLE MACHINE LEARNING

Online and Distributed Learning, A Selection from Some Other Advanced Topics, e.g., Semi-Supervised Learning, Active Learning, Reinforcement Learning, Inference in Graphical Models, Introduction to Bayesian Learning and Inference, Healthcare Applications Case Study.

# TOTAL (L:45) = 45 PERIODS

## **TEXT BOOKS**:

- 1. Kevin Murphy, "Machine Learning: A Probabilistic Perspective", MIT Press, 2012.
- 2. Trevor Hastie, Robert Tibshirani, Jerome Friedman, "The Elements of Statistical Learning", Springer 2009.

# **REFERENCES:**

- 3. Christopher Bishop, "Pattern Recognition and Machine Learning", Springer, 2007.
- 4. Arvin Agah, "Medical Applications of Artificial Intelligence", CRC Press, 2017.

					Mappi	ng of C	COs w	ith PO	s / <b>PSC</b>	Ds				
<b>60</b>	POs													Os
COs	I	2	3	4	5	6	7	8	9	10	11	12	I	2
I	3	3												
2			3		3									
3			3	3										
4			3	3									2	
5									3			2		2
<b>CO</b> (W.A)	3	3	3	3	3				3			2	2	2

M. M.

22BMX24 - ARTIFICIAL INTELLIGENCE IN HEALTHCARE												
				L	Т	Ρ	С					
				3	0	0	3					
PRE-REQUISITE: NIL												
Course Objectives:		<ul> <li>To understand AI fundamentals, its future and intelligent agents, focusing on problem-solving in healthcare.</li> <li>To explore various search strategies and optimization problems, including constraint satisfaction and case studies.</li> <li>To infer knowledge on learning methods, rule-based systems, decision tree learning and AI applications in medical diagnosis.</li> <li>To discuss first-order predicate logic, Prolog programming and reasoning systems, with relevant case studies.</li> <li>To study intelligent agent architecture, communication, negotiation and biomedical applications of multi-agent systems.</li> </ul>										
The Stud	lent will be able	Cognitive Level	Weightage of COs in End Semester Examination									
соі	Apply the kr regulatory cc applications in	Ap	40%									
CO2	Apply AI algo and personaliz	Ap	40%									
СОЗ	Analyze robo using Al techn and patient o medical proce	15%										
CO4	Assess Al-dri Signal Process	E	5%									
CO5	Evaluate cutti biomedical eng	E	Internal Assessment									

# UNIT I – EXPLORATION OF ARTIFICIAL INTELLIGENCE

Overview of Artificial intelligence - Definition - Future of Artificial Intelligence - Behavioral Characteristics of Intelligent Agents - Typical Intelligent Agents - Problem Solving Approach to healthcare problems.

## **UNIT II – PROBLEM SOLVING METHODS**

Problem solving Methods - Search Strategies- Uninformed - Informed - Heuristics - Local Search Algorithms and Optimization Problems - Searching with Partial Observations - Constraint Satisfaction Problems - Constraint Propagation - Backtracking Search. Case studies.

## UNIT III – AI DECISION TREE

Learning methods, Rule-based systems- Decision tree learning- Reinforcement learning. Al in Medical diagnosis.

## UNIT IV – KNOWLEDGE REPRESENTATION

### Approved by Twelfth Academic Council

(9)

(9)

(9)

## UNIT V – SOFTWARE AGENTS

Architecture for Intelligent Agents - Agent communication - Negotiation and Bargaining - Argumentation among Agents - Trust and Reputation in Multi-agent systems. Biomedical applications.

# TOTAL (L:45) = 45 PERIODS

(9)

### **TEXT BOOKS**:

- 1. M. Tim Jones, "Artificial Intelligence: A Systems Approach", Jones and Bartlett Publishers, Inc.; First Edition, 2015 Reprint. ISBN-13: 978-9380298139.
- 2. Nils J. Nilsson, "The Quest for Artificial Intelligence", Cambridge University Press, 2009. ISBN-13: 978-0521122931.

- 1. William F. Clocksin and Christopher S. Mellish, "Programming in Prolog: Using the ISO Standard", 5th Edition, Springer, 2012 Reprint. ISBN 978-3-642-55481-0, DOI 10.1007/978- 3-642-5548.
- Ian Millington, John Funge, "Artificial intelligence for Games", 2nd Edition, Morgan Kaufmann Publishers, CRC Press, 2012, ISBN: 978-0-12-374731-0.
- 3. S. Russell and P. Norvig, "Artificial Intelligence: A Modern Approach", 3rd Edition, Prentice Hall, 2016. ISBN-1537600311, 97-81537600314.
- 4. David L. Poole and Alan K. Mackworth, "Artificial Intelligence: Foundations of Computational Agents", Cambridge University Press, 2010. ISBN-13: 978-0521519007.

Mapping of COs with POs / PSOs														
COs	POs									PSC	PSOs			
	I	2	3	4	5	6	7	8	9	10	11	12	I	2
I	3		3					3						
2	3	3												
3			3	3		3							3	
4		3												
5							3							3
<b>CO</b> (W.A)	3	3	3	3		3	3	3					3	3

		22BMX25 - DEEP LEARNING T	ECHNIQUES				
				L	Т	Ρ	С
				3	0	0	3
PRE-R	EQUISITE: N						
Cours	e Objectives:	<ul> <li>To Apply Machine Learning Alg Problems.</li> <li>To Implement Deep Learning Archit</li> <li>To Analyze and Optimize Convolution</li> <li>To Develop Efficient Recurrent N Sequential Data.</li> <li>To Design and Implement Autoent Synthesis.</li> </ul>	ectures for Effectiv onal Neural Netwo eural Networks a	e Dat orks fo nd Re	a Class or Corr ecursive	sificatic oplex T e Nets	on. Tasks s for
The Stud	lent will be able	C <b>ourse Outcomes</b> to	Cognitive Level	in	End S	ge of ( emest nation	ter
COI	Apply Basic M	achine Learning Algorithms.	Ap		4	0%	
CO2	Apply the kn Data Analysis.	owledge of Deep Learning Models for	Ар		4	0%	
CO3	Interpret Tecl	nniques for Sequential Data Analysis.	An		I	5%	
CO4	Assess Neura	Network Performance.	E		I.	5%	
CO5	assignments,	nplex problems through structured applying sequential data analysis ch as RNNs and LSTM networks.	An	Int	ernal A	Assessr	nent

#### **UNIT I – MACHINE LEARNING BASICS**

Learning algorithms, Maximum likelihood estimation, Building machine learning algorithm, Basic Machine Learning Algorithms: Naive Bayes, Support Vector Machine, Decision Tree, Random Forest, Neural Networks - Multilayer Perceptron, Back-propagation algorithm and its variants stochastic gradient decent, Curse of Dimensionality.

#### UNIT II – DEEP LEARNING ARCHITECTURES

Machine Learning and Deep Learning, Representation Learning, Width and Depth of Neural Networks, Activation Functions: RELU, LRELU, ERELU, Unsupervised Training of Neural Networks, Restricted Boltzmann Machines, Auto Encoders, Deep Learning Applications.

#### UNIT III – CONVOLUTIONAL NEURAL NETWORKS AND TRANSFER LEARNING (9)

Architectural Overview, Motivation, Layers, Filters, Parameter sharing, Regularization, Popular CNN Architectures ResNet, AlexNet, Applications Transfer learning Techniques, Variants of CNN DenseNet, PixelNet.

# UNIT IV – SEQUENCE MODELING RECURRENT AND RECURSIVE NETS

(9)

(9)

Recurrent Neural Networks, Bidirectional RNNs, Encoder decoder sequence to sequence architectures BPTT for training RNN, Long Short Term Memory Networks, Neural style transfer in Keras.

# UNIT V – AUTOENCODERS AND DEEP GENERATIVE MODELS

Under complete Auto encoder, Regularized Autoencoder, stochastic Encoders and Decoders, Contractive. Encoders - Deep Belief networks, Boltzmann Machines, Deep Boltzmann Machine, Generative Adversarial Networks.

### TOTAL (L:45) = 45 PERIODS

(9)

#### TEXT BOOKS:

- 1. Ian Good fellow, Yoshua Bengio and Aaron Courville, Deep Learning, MIT Press, 2017.
- 2. Josh Patterson, Adam Gibson Deep Learning: A Practitioner's Approach, O'Reilly Media, 2017.
- 3. Umberto Michelucci Applied Deep Learning. A Case-based Approach to Understanding Deep Neural Networks press, 2018.

- 4. Kevin P. Murphy Machine Learning: A Probabilistic Perspective, The MIT Press, 2012.
- 5. Ethem Alpaydin, Introduction to Machine Learning, MIT Press, Prentice Hall of India, Third Edition 2014.

					Mapp	ing of (	COs w	ith PO	s / PSC	Ds										
<b>60</b> -						P	Os						PSOs							
COs	I	I         2         3         4         5         6         7         8         9         10         11         12										12	I	2						
I	3																			
2		3																		
3				3										3						
4	3			3																
5									3			2								
<b>CO</b> (W.A)	3	3		3					3			2		3						



		22BMX26 - MACHINE V	ISION						
				L	Т	Р	С		
				3	0	0	3		
PRE-R	EQUISITE: N	IL							
Cours	e Objectives:	<ul> <li>To understand the basics and applica</li> <li>To apply image filtering techniques to</li> <li>To assess the performance of variou</li> <li>To study dynamic vision processes li</li> <li>To analyze methods for recognizing</li> </ul>	o improve image qu s edge detection m ke motion detectio	uality. lethod n and	tracki	•	s.		
The Stud	dent will be able	c <b>ourse Outcomes</b> to	Cognitive Level	in	End S	ge of C emest natior	er		
соі		tional concepts of machine vision to terpret visual data effectively.	Ap		4	0%			
CO2	tasks, includin	prehensive solutions for dynamic vision g motion detection, object tracking and ruction from visual data.	An	An 40%					
СОЗ	in various	rformance of edge detection algorithms contexts, employing metrics and o measure accuracy and robustness.	E		I	5%			
CO4		select appropriate techniques for image d filtering to optimize image quality and re extraction.	E	E 5%					
CO5	knowledge of	practical skills needed to apply the machine vision concepts in real-world bugh assignments.	С	Int	ernal A	Assessn	nent		

#### **UNIT I – MACHINE VISION FUNDAMENTALS**

Machine Vision- Relationships to Other Fields-Role of Knowledge-Image Geometry-Perspective Projection-Coordinate Systems-Levels of Computation - Thresholding, Geometric Properties, Size, Position, Orientation, Projections, Run-Length Encoding, Binary Algorithms, Morphological Operators, Optical Character Recognition.

# **UNIT II – REGION AND FILTERING BASED PROCESSING**

Regions and Edges - Region Segmentation - Region Representation - Split and Merge - Region Growing - Image Filtering - Histogram Modification - Linear Systems - Linear Filters - Median Filter - Gaussian Smoothing

# UNIT III - EDGE DETECTION

Gradient - Steps in Edge Detection - Comparison- Second Derivative Operators: Laplacian Operator, Second Directional Derivative, Laplacian of Gaussian, Image Approximation - Gaussian Edge Detection, Canny Edge Detector - Subpixel Location Estimation - Edge Detector Performance - Methods for Evaluating Performance - Figure of Merit - Sequential Methods - Line Detection.

# **UNIT IV – DYNAMIC VISION**

Change Detection - Change Detection - Segmentation using Motion - Motion Correspondence - Image flow - Segmentation using a Moving Camera - Tracking - Shape from Motion

(9)

(9)

- (9)

#### UNIT V – OBJECT RECOGNITION

System Components - Complexity of Object Recognition - Object Representation: Observer-Centered Representations, Object-Centered Representations - Feature Detection - Recognition Strategies: Classification, Matching, Feature Indexing - Verification: Template Matching, Morphological Approach, Symbolic, Analogical Methods.

### TOTAL (L:45) = 45 PERIODS

#### **TEXT BOOKS**:

- 1. Ramesh Jain, Ramesh C Jain, Machine Vision, pp., McGraw Hill, 1995.
- 2. Fabio Solari, Manuela Chessa, Silvio P. Sabatini, Machine vision Applications and Systems, BoD Books on Demand, 2012.
- 3. J. Shi and C. Tomasi, Good Features to Track. In IEEE Conference on Computer Vision and Pattern Recognition, 1994.

#### **REFERENCES:**

- 1. D. G. Lowe, Distinctive Image Features from Scale-Invariant Keypoints. In International Journal of Computer Vision, 2004.
- 2. D. Comaniciu and P.Meer, Robust analysis of feature spaces: Color image segmentation. IEEE.
- 3. Conference on Computer Vision and Pattern Recognition, June 1997, 750-755.

					Mappi	ing of <b>(</b>	COs w	ith PO	s / <b>PSC</b>	Ds				
<b>60</b> 2						Р	Os						PSOs	
COs	I	2	3	4	5	6	7	8	9	10	11	12	I	2
I	3													
2			3		3								2	
3		3		3										2
4			3											2
5				2	2									
CO (W.A)	3	3	3	3	3				3			2	2	2

line

		22BMX27 - BIOMETRIC S	YSTEM				
				L	Т	Ρ	С
				3	0	0	3
PRE-R	EQUISITE: N	IL					
Cours	e Objectives:	<ul> <li>To understand the general principle underlying trade-offs.</li> <li>To study the technologies of finger</li> <li>To study the technologies of face r</li> <li>To study the technologies of iris.</li> <li>To study the technologies of biometrics systems.</li> </ul>	print. recognition and han	d geoi	metry.		
The Stud	dent will be able	C <b>ourse Outcomes</b> to	Cognitive Level	in	End S	ge of ( emestination	ter
соі	Explain Vario Applications.	us Biometric Technologies and their	Ap		4	0%	
CO2		ric recognition techniques to recognize ometric features.	An		4	0%	
CO3	Analyze biome	etric system performance.	An		I	5%	
CO4	•	ration strategies and security s in combining biometric modalities for nentication.	,				
CO5		erging trends in biometrics, including systems and security implications, lectures.	С	Int	ernal A	Assessr	nent

# **UNIT I – INTRODUCTION TO BIOMETRICS**

Introduction and back ground – biometric technologies – passive biometrics – active biometrics – Biometric characteristics, Biometric applications – Biometric Authentication systems- Taxonomy of Application Environment, Accuracy in Biometric Systems- False match rate- False non match rate- Failure to enroll rate- Derived metrics-Biometrics and Privacy.

#### **UNIT II – FINGERPRINT TECHNOLOGY**

History of fingerprint pattern recognition - General description of fingerprints- fingerprint sensors, fingerprint enhancement, Feature Extraction- Ridge orientation, ridge frequency, fingerprint matching techniques- correlation based, Minutiae based, Ridge feature based, fingerprint classification, Applications of fingerprints, Finger scan- strengths and weaknesses, Evaluation of fingerprint verification algorithms.

#### **UNIT III – FACE RECOGNITION AND HAND GEOMETRY**

Introduction to face recognition, face recognition using PCA, LDA, face recognition using shape and texture, face detection in color images, 3D model based face recognition in video images, Neural networks for face recognition, Hand geometry – scanning – Feature Extraction – classification.

# UNIT IV – IRIS RECOGNITION

Introduction, Anatomical and Physiological underpinnings, Iris sensor, Iris representation and localization-Daugman and Wilde's approach, Iris matching, Iris scan strengths and Weaknesses, System performance, future directions.

(9)

(9)

(9)

# UNIT V – VOICE SCAN AND MULTIMODAL BIOMETRICS (9)

Voice scan, speaker features, short term spectral feature extraction, Mel frequency cepstral coefficients, speaker matching, Gaussian mixture model, NIST speaker Recognition Evaluation Program, Introduction to multimodal biometric system – Integration strategies – Architecture – level of fusion – combination strategy, examples of multimodal biometric systems, Securing and trusting a biometric transaction – matching location – local host - authentication server – match on card (MOC).

# TOTAL (L:45) = 45 PERIODS

#### **TEXT BOOKS**:

- 1. James Wayman& Anil Jain, "Biometric Systems- Technology Design and Performance Evaluation", SPRINGER (SIE), 1st Edition, 2011.
- 2. Paul Reid, "Biometrics for Network Security", Pearson Education, 2004.
- 3. S.Y. Kung, S.H. Lin, M.W., "Biometric Authentication: A Machine Learning Approach", Prentice Hall, 2004.

- 3. Nalini K Ratha, Ruud Bolle, "Automatic fingerprint recognition system", Springer, 2003.
- 4. L C Jain, I Hayashi, S B Lee, U Halici, "Intelligent Biometric Techniques in Fingerprint and Face Recognition", CRC Press, 1st Edition, 1999.
- 5. John Chirillo, Scott Blaul, "Implementing Biometric Security", John Wiley & Sons, 2003.

					Mappi	ing of <b>(</b>	COs w	ith PO	s / <b>PSC</b>	Os				
COs						Р	Os						PSC	Os
COS	I	2	3	4	5	6	7	8	9	10	11	12	I	2
I	3													
2		3												
3				3										
4						3								
5					3							2		3
<b>CO</b> (W.A)	3	3		3	3	3						2		3

lidi

	22BMX2	28 - BRAIN COMPUTER INTERFACE	AND APPLIC	ΑΤΙΟ	ONS		
				L	Т	Р	С
				3	0	0	3
PRE-R	EQUISITE: N	IL					
Cours	e Objectives:	<ul> <li>To understand the basics of BCI system EEG signal processing.</li> <li>To gain knowledge on various brain BCIs.</li> <li>To analyze different techniques for example applications.</li> <li>To apply various methods for transle commands.</li> <li>To explore practical applications of B and specific case studies.</li> </ul>	signals and neur xtracting features lating brain signa	al acti s from I featu	ivities n brain ures in	releva signal	nt to s for ntrol
The Stud	lent will be able t	Course Outcomes	Cognitive Level	in	End S	ge of ( Semes inatio	ter
соі		undamental principles, structures and f BCI systems.	Ар		4	0%	
CO2		preprocess EEG signals effectively, fact removal and signal enhancement	An		4	0%	
CO3	Interpret BCI and functional	applications for external device control restoration.	An		I	5%	
CO4	methods such for BCI data a		E		ļ	5%	
CO5	including neur through case	vorld applications of BCI technology, oprosthetics and mobile robot control, studies to evaluate the implementation successes of BCI systems.	E	Int	ernal A	Assessr	nent

# UNIT I – INTRODUCTION TO BCI

Fundamentals of BCI – Structure of BCI system – Classification of BCI – Invasive, Non-invasive and Partially invasive BCI – EEG signal acquisition - Signal Preprocessing – Artifacts removal.

# UNIT II - ELECTROPHYSIOLOGICAL SOURCES

Sensorimotor activity – Mu rhythm, Movement Related Potentials – Slow Cortical Potentials-P300 - Visual Evoked Potential - Activity of Neural Cells - Multiple Neuromechanisms.

# UNIT III – FEATURE EXTRACTION METHODS

Time/Space Methods – Fourier Transform, PSD – Wavelets – Parametric Methods – AR, MA, ARMA models – PCA – Linear and Non-Linear Features.

#### UNIT IV – FEATURE TRANSLATION METHODS

(9)

- (9)
- (9)

(9)

Linear Discriminant Analysis – Support Vector Machines - Regression – Vector Quantization– Gaussian Mixture Modeling – Hidden Markov Modeling – Neural Networks.

# UNIT V – APPLICATIONS OF BCI

Functional restoration using Neuroprosthesis - Functional Electrical Stimulation, Visual Feedback and control - External device control, Case study: Brain actuated control of mobile Robot.

#### TOTAL (L:45) : 45 PERIODS

(9)

#### **TEXT BOOKS**:

I. Bernhard Graimann, Brendan Allison and Gert Pfurtscheller, "Brain-Computer Interfaces: Revolutionizing Human-Computer Interaction", Springer, 2010.

- 1. R. Spehlmann, "EEG Primer", Elsevier Biomedical Press, 1981.
- 2. Fred A Mettler, Milton J Guiberteau, "Essentials of Nuclear Medicine and Molecular Imaging" 7th Edition, Elseiver, 2018.
- 3. Arnon Kohen, "Biomedical Signal Processing", Vol I and II, CRC Press Inc, Boca Rato, Florida, 1986.
- 4. Bishop C.M., "Neural Networks for Pattern Recognition", Oxford, Clarendon Press, 1995.

				٦	<b>1</b> appin	ng of C	Os wit	h POs	/ PSO	S				
COs							POs						PSOs	
COS	I	2	3	4	5	6	7	8	9	10	11	12	I	2
I	3													
2			3	3										
3		3												
4					3									3
5						3		3				2		
<b>CO</b> (W.A)	3	3	3	3	3	3		3				2		3

UNDV-

		22BMX31 - BIOMECHA	NICS				
				L	Т	Ρ	С
				3	0	0	3
	EQUISITE: N	<ul> <li>To understand the fundamental stress, and strain in fluids and non</li> <li>To analyze different types of fluit flow conditions.</li> <li>To explore the development and nature of turbulence.</li> <li>To evaluate friction loss, velocity the human circulatory system.</li> <li>To apply control theory and metal stress and s</li></ul>	n-fluids. id flows and meas d behavior of the l r distribution, and	ure vi bound	scosity ary lay flow c	r in va ver and dynami	rious 1 the cs in
The stuc	<b>C</b> dent will be able	focusing on myocardial mechanics Course Outcomes to	and fluid dynamics Cognitive Level	We in	ightag End S	ves. ge of ( emes natio	ter
COI		owledge of the mechanical properties of biological materials such as bones, oft tissues.	Ap		3	0%	
CO2	Analyze humar biomechanical	n motion dynamics and kinematics using principles.	An		3	0%	
CO3	Interpret bic practical applic	omechanical analysis techniques in ations.	An		2	0%	
CO4	Assess joint human movem	mechanics and their implications for ent.	E		2	0%	
CO5	studies, analy	nanical principles through detailed case zing real-world scenarios to deepen and problem-solving skills.	Ap	Int	ernal A	Assessr	nent

#### UNIT I – INTRODUCTION

Definition and perspective of biomechanics, Kinematic concept for analysing human motion, Kinetic concepts for analyzing human motion, Linear kinetics of human movement, Equilibrium, Angular kinetics of human movement, Anthropometry.

# UNIT II – BIOMECHANICS OF SOLIDS AND FLUIDS

Constitutive Equation, Stress, strain, viscoelasticity, models of viscoelasticity, Flow properties of blood, dynamics of fluid flow in cardiovascular system, Rheology of blood in micro vessels, Bio viscoelastic solids, Lubrication of joints.

# UNIT III – BIOMECHANICS OF HARD AND SOFT TISSUES

Bone: structure, composition, mechanical properties, anisotropy, fracture mechanisms – pseudo elasticity, Structure, function, mechanical properties of: skin, ligaments, skeletal muscles and tendons, Constitutive equations for soft tissues.

#### UNIT IV – BIOMECHANICS OF JOINTS

(9)

(9)

(9)

Kinetics and kinematics of joints, Skeletal joints, mechanics of the elbow, mechanics of shoulder, mechanics of spinal column, mechanics of hip, mechanics of knee, mechanics of ankle.

# UNIT V – ORTHOPAEDIC APPLICATIONS

Gait analysis, Qualitative biomechanical analysis to: improve technique, understand injury development, Amputations and prosthetics, prosthetic components, Introduction to 3D printing, Introduction to accelerometer.

# TOTAL(L:45) = 45 PERIODS

(9)

#### TEXT BOOKS:

- 1. Y.C.Fung, Bio-Mechanics, Mechanical Properties of Tissues, Springer-Verilog, 1993.
- 2. C. Ross Ether and Craig A. Simmons, Introductory Biomechanics from cells to organisms, Cambridge University Press, New Delhi, 2007.
- 3. Susan J Hall, Basics of Biomechanics, McGraw Hill Publishing.co. New York, 8th Edition, 2019.

- 1. Dhanjoo N. Ghista, Orthopaedic Mechanics, Academic Press, 1990.
- 2. Joseph D.Bronzino, Biomedical Engineering Fundamentals, Taylor& Francis, Fourth edition, 2015.
- 3. John Enderle, Susanblanchard, Joseph Bronzino, Introduction to Biomedical Engineering, Elsevier, Third edition, 2011.

				M	lapping	g of CC	Os with	POs /	PSOs					
						PC	Ds						<b>PSO</b> s	
COs	I	2	3	4	5	6	7	8	9	10	11	12	I	2
I	3	3						3						
2	3													
3				3										
4			3											
5							3					2		2
CO (W.A)	3	3	3	3			3	3				2		2

		22BMX32 - ERGONOMIC	S						
				L	Т	Ρ	С		
				3	0	0	3		
PRE-R	EQUISITE: N	IL							
Cours	e Objectives:	<ul> <li>To get exposed to principles of visual ca</li> <li>To learn the mechanics of muscle physic</li> <li>To learn spatial compatibility and the control response.</li> <li>To know about the measurements and</li> <li>To be familiar with the mathematical m devices using case studies.</li> </ul>	ology and signifi relation betwe proportions of t	en co the hu	ntrol man b	orders ody.	and		
The stud	lent will be able	Course Outcomes to	Cognitive Level	Veightage of CC in End Semester Examination					
соі		omic principles to optimize workplace and interfaces.	Ap	40%					
CO2	, , ,	ological responses and ergonomic factors orkplace efficiency.	An		4	0%			
CO3	Evaluate the in performance a	mpact of ergonomic design on human and safety.	E		I	5%			
CO4	Assess ergon and ergonomi	omic solutions integrating human factors c principles.	E	E 5%					
CO5	principles an discussions,	erdisciplinary perspectives on ergonomic nd their applications through group enhancing their understanding and real-world contexts.	С	Int	ernal A	Assessr	nent		

# **UNIT I - VISUAL AND AUDITORY ERGONOMICS**

Process of seeing – visual capabilities – factors affecting visual acuity and contrast sensitivity – human factor aspects of hard copy text and computer screen text, factors in selecting graphic representations symbols, qualitative visual display – process of hearing – principles of auditory display. Measures for monitoring control & mitigation.

# UNIT II - MUSCLE PHYSIOLOGY

Muscle physiology – muscle metabolism – respiratory response – joint motion study – measure of physiological in-efficiency and energy consumption – work rest cycles – aspects of manual and posture study, material handling (MMH) Bio-mechanical recommended limits of MMH.

# UNIT III - CONTROLS AND DISPLAYS

Spatial compatibility and physical arrangement of displays and controls - Design of displays and controls - movement capability – rotary controls and rotor displays movement of displays orientation of the operator and movement relationships control orders and control responses – human limitations in tracking task.

# UNIT IV - ANTHROPOMETRY

Anthropometry – anthropometric design principles – Physical work load and energy expenditure - work space envelope – factors in design of work space surfaces – principles of seat design – principles of control panel. ergonomic implications. Organization classification of human errors theories of accident causation-reducing accidents by altering behavior.

(9)

(9)

(9)

# UNIT V - CASE STUDIES

Biomedical Application, Design optimization of Medical Equipment, Ergonomic Keyboard Design for Carpal Tunnel Syndrome, Standing Desk Implementation for Workplace Ergonomics.

# TOTAL(L:45) = 45 PERIODS

#### **TEXT BOOKS**:

- 1. Pascale Carayon, "Handbook of Human Factors and Engineering", 2nd Edition, CRC Press, 2011.
- 2. Martin Helander, "Guide to Human Factors and Ergonomics", 2nd Edition, CRC Press, 2005
- 3. Benjamin W.Niebel, "Motion and Time Study", Richard, D. Irwin Inc., 7th Edition, 2002.

- 1. Shrawan Kumar, "Biomechanics in Ergonomics", 2nd Edition, CRC Press2007.
- 2. George Kanawaty, "Introduction to work study", ILO, 3rd Edition, Oxford & IBH Publishing, 2001
- 3. Stephen Pheasant, Christine M. Haslegrave, Bodyspace: Anthropometry, Ergonomics and the Design of Work, CRC Press, 2005.

				M	lapping	g of CC	<b>)</b> s with	POs /	PSOs					
						PC	Ds						PS	Os
COs	I	2	3	4	5	6	7	8	9	10	11	12	I	2
I	3	3												
2				3										
3			3			2		2						
4			3										2	
5									3	3				
CO (W.A)	3	3	3	3		2		2	3	3			2	

		22BMX33 - FINITE ELEMENT	ANALYSIS				
				L	Т	Ρ	С
				3	0	0	3
PRE-R	EQUISITE: N	IL					
Cours	e Objectives:	<ul> <li>To analyze and model engineer methods.</li> <li>To formulate and solve beam and methods.</li> <li>To develop and apply higher-ord stress problems.</li> <li>To evaluate elasticity equations a plane stress, plane strain, and fluid</li> <li>To solve non-linear finite elemetric applications.</li> </ul>	d 2D scalar proble der and isoparame nd implement finit I mechanics.	ems us etric e e elen	ing fini Iement	te elei ts to j	ment olane s for
The stu	<b>C</b> dent will be able	<b>Course Outcomes</b> to	Cognitive Level	in	eightag End S Exami	emes	ter
соі		ematical models to analyze how ructures behave.	Ap		3	0%	
CO2	Analyze and computer mo	enhance biomechanical systems using dels.	An		3	0%	
CO3		effects of different conditions on I check the accuracy of simulations.	An		2	0%	
CO4	Assess mode enhance prod	els for engineering applications to uct design.	E		2	0%	
CO5	finite element	munication skills and critically analyze analysis concepts through researching g seminar topics.	An	Int	ernal A	ssessr	nent

# **UNIT I - INTRODUCTION TO MODELLING**

Historical Background, Mathematical Modelling of field problems in Engineering, Governing Equations, Natural and Essential Boundary conditions - Basic concepts of the Finite Element Method. One Dimensional Second Order Equations, Discretization, element types- Linear and Higher order Elements Derivation of Shape functions and Stiffness matrices and force vectors.

#### UNIT II - BEAM ELEMENTS AND SCALAR PROBLEM IN TWO DIMENSION

Fourth Order Beam Equation Transverse deflections, Natural frequencies of beams and longitudinal vibration. Second Order 2D Equations involving Scalar Variable Variation Formulation Finite Element Formulation Triangular Elements Shape functions and element matrices and vectors. Application to Field Problems in Bio mechanics, Quadrilateral elements.

# UNIT III - APPLICATIONS TO FIELD PROBLEMS

Higher order elements. Natural co-ordinate systems Iso parametric elements Shape functions for isoparametric elements One, two and three dimensions Serendipity elements Numerical integration and application to plane stress problems transformation in coordinates- Jacobian of transformation order of convergence- numerical integration example problems- shape functions in natural coordinates rectangular elements- Lagrange family.

(9) tions

(9)

# UNIT IV - NON-LINEAR ANALYSIS

Introduction to Nonlinear problems, some solution methods, computational procedure, simple material nonlinearity, stress stiffening, contact interfaces, problems of gaps and contact, geometric nonlinearity, modelling considerations.

#### UNIT V - IMPACT ANALYSIS

Mechanical properties of biological and commonly used biomedical engineering materials, Critical reviews of finite element analysis in biomechanical research. Modelling and force analysis of musculoskeletal systems, Stress calculations.

#### TOTAL(L:45) = 45 PERIODS

### **TEXT BOOKS**:

- 1. King-Hay Yang, Basic Finite Element Method as Applied to Injury Biomechanics, Elsevier Academic Press. 2017.
- 2. Connie McGuire, Finite Element Analysis: Biomedical Aspects, NY Research press, 2015.
- 3. Moratal D., Finite Element Analysis from Biomedical Applications to Industrial Developments, InTech Publisher, 2014.

#### **REFERENCES:**

- I. J N Reddy, Finite element methods, Tata Mc Graw Hill, 2003.
- 2. Seshu, Text Book of finite element analysis, Prentice Hall, New Delhi, 2003.

				M	lapping	g of CC	Ds with	POs /	PSOs					
						PC	Ds						PS	Os
COs	Ι	2	3	4	5	6	7	8	9	10	11	12	I	2
I	3													
2		3												
3				3										
4			3										3	
5									2	3		2		
CO (W.A)	3	3	3	3					2	3		2	3	

(9)

		22BMX34 - PHYSIOLOGICAL M	ODELLING					
				L	Т	Ρ	С	
				3	0	0	3	
PRE-R	EQUISITE: N	IL						
Cours	e Objectives:	<ul> <li>To explain the application of Physio</li> <li>To formulate the methods and te dynamic models</li> <li>To describe the dynamic models, si of physiological models using softwa</li> <li>To describe nonlinear models of ph</li> <li>5. To compute the Simulation of ph</li> </ul>	echniques for an imulate and visua are iysiological syster	nalysis Ilize, d ns.	and s	ynthes		
The stu	dent will be able	Course Outcomes	Cognitive Level	We in	End S	ge of ( emestination	ter	
соі	represent div	application of mathematical models to verse physiological systems, including near and compartmental models.	Ар		4	0%		
CO2	simulate and a	e tools like Open CV and MATLAB to nalyze physiological processes, enhancing and practical application in biomedical nealthcare.	Ap		ļ	5%		
CO3	techniques su	rsiological systems using advanced ch as block diagram analysis, Volterra mpartmental modeling.						
CO4	physiological s	dynamics and control mechanisms of ystems, including their responses in both ed loop configurations.	E	15%				
CO5	Illustrate the S	imulation of physiological systems.	Ap	Int	ernal A	Assessr	nent	

#### **UNIT I - INTRODUCTION TO PHYSIOLOGICAL MODELING**

Approaches to modelling: The technique of mathematical modelling, classification of models, characteristics of models. Time invariant and time varying systems for physiological modelling. Introduction to physiology (homeostasis, cell biology) Modelling physical systems, linear models of physiological systems, the Laplace transform, Transfer functions and block diagram analysis Physiology.

#### **UNIT II - MODELING OF DYNAMIC PHYSIOLOGICAL SYSTEM**

Dynamic systems and their control, modelling and block diagrams, the pupil control systems (Human Eye), general structure of control systems, the dynamic response characteristics of the pupil control system, open & close loop systems instability, automatic aperture control.

#### UNIT III - NONLINEAR MODELS OF PHYSIOLOGICAL SYSTEMS

(9)

(9)

(9)

Nonparametric Modelling-Volterra Models. Wiener Models. Efficient Volterra Kernel Estimation. Parametric Modelling - Basic Parametric Model Forms and Estimation Procedures- Volterra Kernels of Nonlinear Differential Equations. Discrete-Time Volterra Kernels of NARMAX Models.

# UNIT IV - COMPARTMENTENTAL PHYSIOLOGICAL MODEL

Modeling the body as compartments, behaviour in simple compartmental system, pharmacokinetic model, and multi compartmental system. Physiological modelling: Electrical analogy of blood vessels, model of systematic blood flow and model of coronary circulation. Mathematical modelling of the system: Thermo regulation, Thermoregulation of cold bloodedness& warm bloodedness, the anatomy of thermo regulation, lumping & partial differential equations, heat transfer examples, mathematical model of the controlled process of the body.

#### **UNIT V - SIMULATION OF PHYSIOLOGICALSYSTEMS**

Simulation of physiological systems using Open CV / MATLAB software. Biological receptors: -Introduction, receptor characteristics, transfer function models of receptors, receptor and perceived intensity. Neuromuscular model, Renal System, Drug Delivery Model.

#### TOTAL(L:45) = 45 PERIODS

(9)

#### **TEXT BOOKS**:

- 1. Michel C Khoo, "Physiological Control Systems -Analysis, simulation and estimation", Prentice Hall of India, 2001.
- 2. Marmarelis, "Nonlinear Dynamic Modeling of Physiological Systems", Wiley-IEEE Press, 2004.

- 1. Benjamin C Kuo, "Automatic control systems", Tenth Edition, McGraw-Hill Education, 2017.
- MinruiFei, Shiwei Ma, Xin Li, Xin Sun, Li Jia and Zhou Su, "Advanced Computational Methods in Life System Modeling and Simulation", Springer, 2017.
- DavidTWestwick, Robert E. Kearney, Identification of Nonlinear PhysiologicalSystems, Wiley-IEEE Press, 2003.

				Μ	apping	g of CC	<b>)</b> s with	POs /	PSOs					
						РС	Ds						PS	Os
COs	I	2	3	4	5	6	7	8	9	10	11	12	I	2
I	3													
2		3												
3				3										
4					3		2							3
5					3									3
CO (W.A)	3	3		3	3		2							3

lipi

		22BMX35 - CARDIOVASCULAR E	NGINEERING						
				L	Т	Ρ	С		
				3	0	0	3		
PRE-R	EQUISITE: N	IL							
		To Understand Cardiovascular Fund	ctions.						
		To Analyze Cardiac Events and Cyc	les.						
Cours	e Objectives:	To infer knowledge on Cardiac Exc	itation and Regul	ation.					
		To Assess Cardiac Output Methods	S.						
		To Evaluate Hemodynamics Princip	les.						
The stu	dent will be able	Course Outcomes to	Cognitive Level	in	End S	ge of C emest natior	ter		
соі	hemodynamics cardiovascular	ledge of cardiac physiology and to assess and monitor patients' health, aiding in the diagnosis and ardiac conditions.	Ар		4	0%			
CO2		w treatments and interventions using physiology principles.	An		4	0%			
CO3	Interpret clini decisions.	cal data and use it to inform medical	An		I	5%			
CO4		Il devices by using principles of cardiac traction and hemodynamics.	E	5%					
CO5	device testing	esearch-based report, analyzing medical to comprehend the causes of heart neir connection to suitable treatments.	An	Int	ernal A	ssessn	nent		

# UNIT I - OVERVIEW OF THE CARDIOVASCULAR SYSTEM

Functions of the cardiovascular system, Circulation of blood, Central control of the cardiovascular system.

#### **UNIT II – CARDIAC CYCLE**

Mechanical events, Arterial cycle and central venous pressure cycle, Clinical aspects of human cardiac cycle.

#### **UNIT III - CARDIAC EXCITATION AND CONTRACTION**

Mechanism of contraction, Sinoatrial node function, cardiac conduction system, Atrioventricular node function, Autonomic regulation of the heart rate.

# **UNIT IV – ASSESSMENT OF CARDIAC OUTPUT**

Fick principle, Thermodilution and indicator dilution methods, Pulse Doppler methods, miscellaneous methods.

#### **UNIT V – HEMODYNAMICS**

#### Approved by Twelfth Academic Council

(9)

(9)

(9)

(9)

Relationship between pressure, flow and resistance, Frank-Starling law, Preload, after load and contractility, Control of stroke volume and cardiac output

#### TOTAL(L:45) = 45 PERIODS

#### **TEXT BOOKS**:

- 1. Susan J Hall, Basics of Biomechanics, McGraw Hill Publishing.co. New York, 8th Edition, 2018.
- 2. Dhanjoo N.Ghista, Orthopaedic Mechanics, Academic Press, 2014.

- 1. Joseph D.Bronzino, Biomedical Engineering Fundamentals, Taylor& Francis, 2006.
- 2. John Enderle, Susanblanchard, Joseph Bronzino, Introduction to Biomedical Engineering, Elsevier, 2005.

				M	lapping	g of CC	<b>)</b> s with	POs /	PSOs					
						РС	Ds						PS	Os
COs	I	2	3	4	5	6	7	8	9	10	11	12	I	2
I	3	3				2								
2			3					2					2	
3				3										
4				3										
5				3			3					2		
CO (W.A)	3	3	3	3		2	3	2				2	2	



		22BMX36 - REHABILITATION E	NGINEERING					
				L	т	Ρ	С	
				3	0	0	3	
PRE-R	REQUISITE: N	IL						
		• To explain the need for medical a	ids.					
		• To understand the sensory rehabi	litation systems.					
Cours	se Objectives:	• To learn the use of orthopedic pr	osthetics and orth	otics i	n reha	bilitatio	on.	
		• To understand virtual reality in re	habilitation.					
		• To have an understanding of reha	bilitation medicine	and ac	lvocac	у.		
The stu	<b>C</b> Ident will be able	ourse Outcomes e to	Cognitive Level	in	End S	ge of C emest inatior	ter	
соі	rehabilitation	owledge of roles and functions of the team and the principles of community- tation to enhance proper delivery of	Ар		4	0%		
CO2	and substitutio	eering concepts in sensory augmentation on, including visual, auditory and tactual velop effective sensory aids.	An		4	0%		
CO3	robotics to de	ern tools such as virtual reality and evelop innovative rehabilitation systems nobility recovery.	An	15%				
CO4	functional ele rehabilitation u	opedic prosthetics, orthotics and ctrical stimulation systems for motor using engineering principles.	E	5%				
CO5	advancements	ghts into rehabilitation engineering by engaging with industry experts, cademic knowledge with real-world	С	Int	ernal A	Assessn	nent	

#### **UNIT I - INTRODUCTION TO REHABILITATION**

Definition - Impairments, disabilities and handicaps, Primary and secondary disabilities, Activities of daily living, Appropriate Technology, Residual function. Rehabilitation. Rehabilitation team – members and their functions. Rehabilitation care –Need for proper delivery of rehabilitation care, Community based rehabilitation and its aspects.

# UNIT II - ENGINEERING CONCEPTS IN SENSORY AUGMENTATION AND (9) SUBSTITUTION

Sensory augmentation and substitution- Visual system: Visual augmentation, Tactual vision substitution, and Auditory vision substitution. Auditory system- Auditory augmentation, Hearing aids, cochlear implants, visual auditory substitution, tactual auditory substitution. Tactual system - Tactual augmentation, Tactual substitution.

# **UNIT III - ORTHOPEDIC PROSTHETICS AND ORTHOTICS**

(9)

(9)

(9)

Engineering concepts in motor rehabilitation, Artificial limbs- body powered, externally powered and controlled orthotics and prosthetics, Myoelectric hand and arm prosthetics. Functional Electrical Stimulation Systems-Restoration of hand function, restoration of standing and walking, Hybrid Assistive Systems (HAS).

#### UNIT IV - VIRTUAL REALITY

Introduction to virtual reality, Virtual reality-based rehabilitation, Hand motor recovery systems with Phantom haptics, Robotics and Virtual Reality Applications in Mobility Rehabilitation.

#### **UNIT V - REHABILITATION MEDICINE AND ADVOCACY**

(9)

Physiological aspects of Function recovery, psychological aspects of Rehabilitation therapy, Legal aspect available in choosing the device and provision available in education, job and in day-to-day life.

#### TOTAL(L:45) = 45 PERIODS

#### **TEXT BOOKS**:

- I. Joseph D Bronzino, "The Biomedical Engineering Handbook". 2nd edition, CRC Press, 2000.
- 2. Robinson C.J, "Rehabilitation Engineering", CRC Press, 2006.

- I. Sashi S Kommu, "Rehabilitation Robotics", 1st edition, CRC Press, 2007.
- 2. Sunder, "Textbooks of Rehabilitation", Jaypee Brothers Medical Publishers Pvt. Ltd, New Delhi, 2nd Edition, Reprint 2007.
- 3. Horia- Nocholai Teodorecu, L.C.Jain, "Intelligent systems and technologies in rehabilitation Engineering", CRC; December 2000.
- 4. Etienne Grandjean, Harold Oldroyd, "Fitting the task to the man", Taylor & Francis, 1988.
- 5. Keswick. J., "What is Rehabilitation Engineering, Annual Reviews of Rehabilitation", Springer Verlag, New York, 1982.
- 6. Warren E. Finn, Peter G. Lopressor, "Handbook of Neuroprosthetic Methods", CRC, 2002.
- 7. Roy A Cooper (Editor), Hisaichi Ohnabe (Editor), Douglas A. Hobson (Editor), "An Introduction to Rehabilitation Engineering (Series in Medical Physics and Biomedical Engineering" CRC Press, 2000.

				М	apping	g of CC	<b>)</b> s with	POs /	PSOs					
						PC	Ds						PS	Os
COs	I	2	3	4	5	6	7	8	9	10	11	12	I	2
I	3													
2		3												
3			3	3										
4					3									3
5							3					3		
CO (W.A)	3	3	3	3	3		3					3		3



	2	2BMX37 - PROSTHETIC AND ORT	HOTIC DEVICE	S					
				L	Т	Ρ	С		
				3	0	0	3		
PRE-R	EQUISITE: N	IL							
		To apply suitable assistive technol	<b>e</b> , ( )						
		<ul> <li>To analyze sensory impairment of aiding devices.</li> </ul>	of vision and heari	ng and	d sugg	est sui	table		
Cours	e Objectives:	• To explore recent advancements		0,		organs			
		• To evaluate an assistive device for	<b>e e</b> 1						
		<ul> <li>To assess the performance of an parameters.</li> </ul>	implant design bas	sed or	n its p	ertorm	ance		
The stud	<b>C</b> lent will be able	<b>ourse Outcomes</b> to	Cognitive Level	in	End S	ge of <b>C</b> emest natior	ter		
соі	and virtual r	wledge of the advanced control systems eality applications in the context of ologies and healthcare innovations.	Ap 40%						
CO2		wledge on advanced assistive devices to hcare outcomes and patient quality of	An	40%					
CO3	,	I challenges through the integration of stive technologies and effective implant							
CO4		cient implant design principles and to address complex healthcare needs.	E	5%					
CO5	perspectives a evaluate socie	ndustry insights, analyze diverse and enhance communication skills to etal, health, safety, legal, and cultural ssional engineering practice.	E	Int	ernal A	Assessn	nent		

# **UNIT I – ASSISTIVE TECHNOLOGY FOR MOBILITY**

Basic assessment and evaluation for mobility, Control systems, navigation in virtual space by wheelchairs, Wheel chair seating and pressure ulcers, Fuzzy logic expert system for automatic tuning of myoelectric prostheses, Intelligent prosthesis.

# UNIT II – ASSISTIVE TECHNOLOGY AND SENSORY IMPAIRMENTS

Visual and auditory impairment, assessment methods, Libraille, GRAB, mathematical Braille, Augmentative and alternative methods for hearing impairment, Use of multimedia technology to help hard of hearing children, Haptic as a substitute for vision.

# UNIT III – ASSIST DEVICES FOR VITAL ORGANS AND ADVANCEMENTS IN TECHNOLOGY

Cardiac assist devices, Intra-Aortic Balloon Pump (IABP), auxiliary ventricles, Dialysis for kidneys, Intermittent positive pressure breathing (IPPB) type assistance for lungs, Latest use of assistive technology for chronic heart diseases and healthcare, Information technology, telecommunications, new media in assisting healthcare, Future trends in assistive technology, virtual reality based training system for disabled children.

**UNIT IV – PRINCIPLES OF IMPLANT DESIGN** 

(9)

(9)

Principles of implant design, cardiac implants, Clinical problems requiring implants for solution, Permanent versus absorbable devices, the missing organ and its replacement, Tissue engineering, scaffolds, cells and regulators criteria for materials selection, Case study of organ regeneration.

#### UNIT V - IMPLANT DESIGN PARAMETERS AND ITS SOLUTION

(9)

Biocompatibility, local and systemic effects of implants, Design specifications for tissue bonding and modulus matching, Degradation of devices, natural and synthetic polymers, corrosion, wear and tear, Implants for Bone, Devices for nerve regeneration, dental and otologic implants.

#### TOTAL(L:45) = 45 PERIODS

# **TEXT BOOKS:**

- I. Yadin David, Wolf W. von Maltzahn, Michael R. Neuman, Joseph.D, Bronzino, Clinical Engineering, CRC Press, 1st edition, 2010.
- 2. Kenneth J. Turner, Advances in Home Care Technologies: Results of the match Project, Springer, 1st edition, 2012.

- 1. Gerr, M. Craddock, Assistive Technology-Shaping the future, IOS Press, 1st edition, 2003.
- 2. Marion. A. Hersh, Michael A. Johnson, Assistive Technology for visually impaired and blind,

				M	lapping	g of CC	<b>)</b> s with	POs /	PSOs					
						PC	Ds						PSOs	
COs	I	2         3         4         5         6         7         8         9         10         11         12												2
I	3													
2				3									2	
3		3		3										
4			3			3								
5						3	3	3						
CO (W.A)	3	3	3	3		3	3	3					2	

Springer Science & Business Media, 1st edition, 2010.

lipe

		22BMX38 - HAPTIC	S				
				L	т	Ρ	С
				3	0	0	3
PRE-R	REQUISITE: N	IL					
Cours	se Objectives:	<ul> <li>To comprehend the fundament somatosensory system, motor system.</li> <li>To design and evaluate haptic devices</li> <li>To understand and assess hap ergonomic barriers.</li> <li>To implement and analyze compt focusing on rendering and stability</li> <li>5. To explore and apply haptic to telemedicine, rehabilitation, and explore and apply haptic to telemedicine, rehabilitation, and explore and apply haptic to telemedicine, rehabilitation, and explore and apply haptic to telemedicine.</li> </ul>	tem, and muscle p ices with a focus o otic sensors and utational haptics for c. echnology in medi	hysiolo n hum actua or var cal ap	ogy. an fact ators, tious a	tors. addre pplicat	ssing ions,
The stu	<b>C</b> Ident will be able	ourse Outcomes to	Cognitive Level	in	End S	ge of ( emestination	ter
соі		wledge on the fundamentals of human tion and its application in interface	Ap		4	0%	
CO2	Analyze hapti actuator techn	c systems using various sensor and ologies.	An		4	0%	
CO3		ced haptic rendering techniques and dologies in virtual environments.	E		I	5%	
CO4		cations of haptics in medical simulation, virtual reality and other emerging fields.	E			5%	
CO5	demonstrating	eminars effectively on haptics, deep understanding and critical analysis ancements and applications.	E	Int	ernal A	Assessr	nent

# UNIT I - INTRODUCTION(9)Touch, Sense of Touch, Perception of world through touch, Haptics, Tactile system, Tactile receptors,<br/>Sensory and Motor specialization of Hand, Haptic perception, Haptic Illusion, Tactile and Haptic Displays,<br/>Haptic exploration, Concepts and terminologies.

#### **UNIT II - HUMAN HAPTIC PERCEPTION**

Introduction, Touch and cognition, Human Haptic system: Mechanical structure of Arm, Hand haptics system, Human sensory system, The motor system, Haptic cognition, Haptic exploration, Concept of Illusion, Human perceptual parameters for Haptics: Interface development, Perception Thresholds.

# **UNIT III - MACHINE HAPTICS**

Introduction, Haptic Interfaces: Robotic perspective, Haptic interface system, HAVE sensor: Electromechanic sensors, Optical sensors, Capacitive sensor, Resistive sensor, Force sensors, strain gauge sensors, Magnetic sensor, HAVE actuators: Magnetic Levitation Devices, Nonholonomic devices, Magnetic sensors and parallel mechanisms, performance specifications: physical attributes, special attributes and temporal attributes.

(9)

# UNIT IV - COMPUTER HAPTICS

Introduction, Haptic rendering subsystems, Polygon, based representation and scene graph, collision detection techniques and bounding volumes, control methods for Haptic systems: Impedance control architecture, Feed, forward impedance control architecture, positive feedback Impedance control architecture, Hybrid compensation Impedance control architecture, Admittance control architecture.

# **UNIT V - HAPTICS APPLICATIONS**

Introduction, Haptics for Medical Applications: Surgical simulation, stoke based rehabilitation, support of the visually impaired, Tele, surgery, Media: Haptic broadcasting. E, commerce, Video games, other application: Mobile Haptics, Haptics and VR, Introduction to Wearable Haptic devices.

### TOTAL(L:45) = 45 PERIODS

### **TEXT BOOKS**:

- I. Lynette Jones, Haptics, The MIT Press, 2018.
- 2. Abdulmotaleb El Saddik, Mauricio Orozco, Mohamad Eid, Jongeun Cha, Haptics Technologies: Bringing Touch to Multimedia, Springer Science & Business Media, 2011.
- 3. Tom Bruno, Wearable Technology: Smart Watches to Google Glass for Libraries, Rowman & Littlefield Publishers, Lanham, Maryland, 2015.

#### **REFERENCES:**

- 1. Hiroyuki Kajimoto, Masashi Konyo, Shoichi Hasegawa, Takuya Nojima, Ki-Uk Kyung, Haptic Interaction: Science, Engineering and Design. (2017). Switzerland: Springer Nature Singapore.
- 2. Abdulmotaleb El Saddik, Mauricio Orozco, Mohamad Eid, Jongeun Cha, Haptics. Technologies Bringing Touch to Multimedia, Springer, 2011.

				М	apping	g of CC	<b>Ds wit</b> h	POs /	PSOs					
						PC	Ds						PS	Os
COs	I	2	3	4	5	6	7	8	9	10	11	12	I	2
I	3													
2		3												
3				3										
4					3									3
5									3	2				
CO (W.A)	3	3		3	3				3	2				3

(9)

	22BMX41 - H	OSPITAL PLANNING, ORGANIZA		NAG	EME	NT	
				L	Т	Ρ	С
				3	0	0	3
PRE-R	EQUISITE: N	IL .					
Cours	e Objectives:	<ul> <li>To learn about the sole proprietor management and evolution.</li> <li>To know about the importance of forecasting techniques and decision</li> <li>To understand the pattern of staff the training of organizational and ca</li> <li>To infer knowledge on the basic m to social marketing.</li> <li>To know about system development information systems in hospital.</li> </ul>	hospital managen -making process. fing, selection an areer developmer arketing in health	nent al d recr nt. secto	nd the uiting r with	proce proces a prin	ss of ss to ciple
The stu	dent will be able	Course Outcomes e to	Cognitive Level	in	End S	ge of ( emest nation	ter
соі		the hospital environment contributes to of quality patient care and overall patient	Ар		4	0%	
CO2		essential elements required for effective ing and management.	An		4	0%	
CO3		v considerations in the planning and hospital services to ensure efficient and ations.	An		I	5%	
CO4		e functional requirements necessary for h-quality patient care within a hospital	An		5	5%	
CO5		nmunication skills and critically analyze gement concepts through seminars.	An	Inte	ernal A	ssessr	nent

# UNIT I – FORMS OF ORGANISATION

Sole Proprietorship, Partnership, Company - Public and Private Sector Enterprises, Principles of Management, Evolution of Management.

# UNIT II - PRINCIPLE OF HOSPITAL MANAGEMENT

Importance of Management and Hospital, Management Control Systems. Forecasting Techniques Decisionmaking Process.

# UNIT III – STAFFING

Staffing Pattern in Hospitals, Selection, Recruiting Process, Training of Staff, Organizational Structures, Career Development.

# UNIT IV – MARKETING AND MANAGEMENT

Basic Concepts Marketing, Principles of Social Marketing, Social Marketing in Health Sector, Consumer Behavior and Research Health, Advertising in Health Sector, Relevance of e-marketing of Health Care Services.

(9)

(9)

(9)

# UNIT V – COMPUTER IN HOSPITAL

System Development Life Cycle, Reasons to use Computers in Hospital, Main Categories of Information Systems in Hospitals.

# TOTAL(L:45) = 45 PERIODS

### TEXT BOOKS:

- 1. G. D. Kunders, "Hospitals: Facilities Planning and Management", Tata Mc Graw Hill Education, New Delhi, 2004.
- 2. Goyal R.C., "Human Resource Management in Hospital", Prentice Hall of India Pvt. Ltd., New Delhi, 2000.

#### **REFERENCES:**

- 1. Nauhria R.N. and Rajnish Prakash, "Management & Systems", New Delhi Wheeler Publishing, 1995.
- 2. Syed Amin Tabish, "Hospitals & Nursing Homes: Planning, Organisations & Management", Jaypee Brothers Medical Publishers (P) Limited, 2003.

				M	lapping	g of CC	Ds with	n POs /	PSOs					
						PC	Os						PS	Os
COs	I	2	3	4	5	6	7	8	9	10	11	12	I	2
I		3												
2	3			3										
3			3											
4			3										3	
5									3	3				
CO (W.A)	3	3	3	3					3	3			3	

Marin

	22BMX42 - HOSPITAL ARCHITECTURE				
		L	Т	Ρ	С
		3	0	0	3
PRE-R	EQUISITE: NIL				
Cours	<ul> <li>To gain knowledge on various framework and system.</li> <li>To know all the facets of hospital planning</li> <li>To learn the newest findings in the area of hospit</li> <li>To implement the perspectives in constructing hospit</li> <li>To be studious in hospital planning activities cover</li> </ul>	al plannir ospital sta	ng. andard	s.	
The stu	Course OutcomesCognitivedent will be able toLevel	in	End S	ge of <b>(</b> emest inatior	ter
соі	Apply principles of healthcare facility planning to optimize design and functionality of hospital Ap environments.		4	0%	
CO2	Illustrate best practices in hospital facility management, including waste management and infrastructure maintenance, to support quality patient care.		4	0%	
СОЗ	Explain about healthcare service planning to enhance operational effectiveness across administrative, An medical, and support services.		I	5%	
CO4	Evaluate and implement standards and norms in hospital design and construction to ensure safety and E efficiency.			5%	
CO5	Deduce advanced strategies and methodologies in hospital planning and management from seminar An discussions.	In	ternal A	Assessn	nent

#### **UNIT I – INTRODUCTION TO HEALTH CARE SYSTEM**

International and National Level Policy Framework for Healthcare Facilities – Types of Healthcare Facilities based on Public and Private Ownership, Bed Size and Type of Health Care Services based on Outpatient, Inpatient and Diagnostic Care - Organizational, Function and Structure of the Hospital.

#### UNIT II – HOSPITAL PLANNING

Principles of Planning, Regionalization, Hospital Planning Team, Planning Process, Size of the Hospital, Site Selection, Hospital Architect, Architect Report, Equipping a Hospital, Interiors & Graphics, Construction & Commissioning, Planning for Preventing Injuries, Electrical Safety.

#### UNIT III – PLANNING & DESIGNING OF DIFFERENT SERVICES IN HOSPITALS

Planning and Designing of Administrative Services, Medical and Ancillary Services, Nursing Services, Supportive Services, Public Areas and Staff Services, Hospital Services of Training Methods and their Benefits - Executive Development Programme – Common Practices - Benefits, Self-development - Knowledge Management.

(9)

(9)

# UNIT IV – STANDARDS AND NORMS FOR HOSPITALS

Design and Construction Standards for the Hospitals namely BIS – India and JCAHO, AIA and NHS – General Guidelines and Standard for Out-patient Area, In-patient Area and Diagnostic Area in the Hospitals. Voluntary & Mandatory Standards, General Standards, Mechanical Standards, Electrical Standards, Standard for Centralized Medical Gas System, Standards for Biomedical Waste.

#### UNIT V – FACILITIES FOR SUPPORTIVE SERVICES

Transport, Information System, Communication, Food Services, Mortuary, Heating Ventilation and Air Conditioning, Medical Gases, House Keeping, Laundry.

### TOTAL(L:45) = 45 PERIODS

#### **TEXT BOOKS**:

- 1. G.Kunders, "Hospitals Facilities Planning & Management", Tata McGraw Hill Education, 2004.
- 2. Purnima Sharma, Sangeet Sharma, Nerendra Malhotra, Jaideep Malhotra, "Step by Step Hospital Designing and Planning", 2nd Edition, Jaypee Brothers-Medical Publishers, New Delhi, 2010.

#### **REFERENCES**:

- 1. S.K.Gupta, S.kant, R.Chandrashekhar, S.Satpathy, "Modern trends in Planning and Designing of Hospitals: Principles and Practice", Jaypee Brothers-Medical publishers, New Delhi, 2007.
- 2. Sa Tabish, "Hospital and Nursing Homes Planning, Organisation and Management", Jaypee Brothers-Medical Publishers, New Delhi, 2003.

				Μ	apping	g of CC	<b>)</b> s with	POs /	PSOs					
						РС	Os						PS	Os
COs	I	2	3	4	5	6	7	8	9	10	11	12	I	2
I	3												2	
2				3										2
3		3				3								
4		3												
5									3	3		2		
CO (W.A)	3	3		3		3			3	3		2	2	2

Unde

(9)

	228	MX43 - FINANCE MANAGEMEI	NT IN HOSPIT	ALS			
				L	Т	Ρ	С
				3	0	0	3
PRE-R	EQUISITE: N	IL					
Cours	e Objectives:	<ul> <li>To learn the scope and goal of fination.</li> <li>To infer knowledge on the basic accounting</li> <li>To develop skills in analyzing vaccounting.</li> <li>To understand the basic budgetal analysis</li> <li>To enhance skills in decision-mal preparation of final accounts.</li> </ul>	principles and pro arious technical a ry control in cost	ocesse nd an and ve	alytica olume	l tools with p	s for profit
The stu	<b>C</b> dent will be able	ourse Outcomes e to	Cognitive Level	in	eightag End S Exami	emes	ter
соі		al management principles to optimize cation in healthcare organizations.	Ap		4	0%	
CO2		cial statements to evaluate healthcare mance and support decision-making.	An		4	0%	
СОЗ		st accounting techniques to control expenses and enhance efficiency in trings.	An		L	5%	
CO4		tegic financing decisions to promote ity and growth in healthcare contexts.	E		5	5%	
CO5		, , ,	E	Int	ernal A	ssessr	nent

# **UNIT I – INTRODUCTION**

(9)

(9)

(9)

Finance Function – Meaning – Definition - Scope of Finance Function- Executive Functions & Incidental Functions - Scope and Goal of Financial Management in Hospitals – Profit Maximization & Wealth Maximization.

# UNIT II – ACCOUNTING TECHNIQUES

Types of Accounting, Hospital Accounting - Financial Book Keeping, Book Keeping Obligations. Accounting Concepts & Conventions – Final Accounts: Trading – Profit & Loss Accounts - Balance Sheet.

# UNIT III – COSTING IN HOSPITALS

Nature & Scope of Cost Accounting – Cost Analysis & Classification - Cost Calculation, Significance of Internal Billing in Hospital - Necessary for Internal & External Controlling Cost, Cost Unit Calculation.

# UNIT IV – MANAGEMENT ACCOUNTING

Budgeting & Budgetary control – Cost – Volume – Profit Analysis.

#### **UNIT V – FINANCING DECISIONS**

Cost of Capital & Capital Structure – Sources of Short Term Finance: Management of Working Capital – Sources of Long Term Finance: Share Capital, Debentures - Corporate Debit Capacity.

## TOTAL(L:45) = 45 PERIODS

#### **TEXT BOOKS:**

- 1. G R Kulkarni, P Satyashankar, Libert Anil Gomes, "Financial Management for Hospital", 2009.
- 2. I M Pandey Vikas, "Financial Management", Publishing Co., 1999.
- 3. Jaypee Brothers "Administration", Medical Publishers Pvt. Limited, 01-Jul-2009.

#### **REFERENCES:**

- 1. James C.Vanhorne, "Financial Management and Policy", 9th Edition, Prentice Hall of India Pvt. Ltd., New Delhi, 1995.
- 2. Michael Nowicki, "The Financial Management of Hospitals and Healthcare Organizations", Health Administration Press, 2008.
- 3. Prasanna Chandra, "Financial Management", 1st Edition, Tata McGraw Hill Publishing Co. Ltd., New Delhi.

				M	lapping	g of CC	Os with	POs /	PSOs					
						PC	Ds						PS	Os
COs	I	2	3	4	5	6	7	8	9	10	11	12	I	2
I	3										3			
2		3									3			
3				3							3		3	
4			3								3			
5						3	3				3			
CO (W.A)	3	3	3	3		3	3				3			

(9)

	22BMX44	- HUMAN RESOURCES MANA	GEMENT IN H	OSF	ITAL	-	
				L	Т	Ρ	С
				3	0	0	3
PRE-R	EQUISITE: NI	L					
Cours	e Objectives:	<ul> <li>To know about the evolution of h</li> <li>To infer knowledge on the organ human resource requirements.</li> <li>To be studious on the type development programme.</li> <li>To encompass the strategy of em To acquaint various methods involution</li> </ul>	izational job desigr of training meth ployee sustainability	n and i nod i y.	the for n the		0
The stu	<b>C</b> dent will be able	<b>ourse Outcomes</b> to	Cognitive Level	in	End S	ge of C emest inatior	ter
соі		ameworks to ensure compliance with ealthcare HRM practices.	Ap		4	0%	
CO2		erse recruitment strategies to align abilities with organizational goals.	An		4	0%	
CO3		comprehensive appraisal systems to ee performance effectively.	An		I	5%	
CO4		tegic HRM theories to optimize effectiveness in healthcare.	E		ļ	5%	
CO5		ntemporary HRM strategies through enhance organizational efficiency and agement.	U	Int	ernal A	Assessn	nent

#### **UNIT I – PERSPECTIVES OF HUMAN RESOURCE MANAGEMENT**

Evolution of Human Resource Management - Importance of Human Factor, Objectives of Human Resource Management - Human Resource Policies - Need for HRD/HRM in Healthcare Organization - Computer Applications in Human Resource Management.

#### UNIT II – THE CONCEPT OF BEST FIT EMPLOYEE

Organizational Job Design - Job Description - Job Analysis - Job Rotation-job Evaluation- Man-power Planning- Importance of Human Resource Planning, Forecasting of Human Resource Requirements -Selection Procedures - Test, Validation, Interviews, Recruitment, Medical Examination.

# UNIT III – TRAINING & EXECUTIVE DEVELOPMENT

Types of Training Methods and their Benefits - Executive Development Programme – Common Practices - Benefits, Self-development - Knowledge Management.

# UNIT IV – SUSTAINING EMPLOYEE INTEREST

(9)

(9)

(9)

#### **UNIT V – PERFORMANCE APPRAISAL**

(9)

Importance of Performance Appraisal - Methods of Performance Evaluation - Traditional Methods – Modern Methods – Feedback – Promotion – Demotion – Transfer. Implications of Job Change. The Control Process, Methods and Requirements of Effective Control System.

# TOTAL(L:45) = 45 PERIODS

#### **TEXT BOOKS**:

- 1. D. K. Sharma, R. C. Goyal, "Hospital Administration and Human Resource Management", PHI Learning Pvt. Ltd., 2013.
- 2. Decenzo and Robbins, "Human Resource Management", Wiley & Sons, Singapore, 1999.

- 1. Mamoria C.B. and Mamoria S., "Personnel Management", Himalaya Publishing Company, 1997.
- 2. R.C.Goyal, "Human Resource Management in Hospitals", Prentice Hall of India, 2000.
- 3. Walter J. Flynn, Robert L. Mathis, John H. Jackson, "Healthcare Human Resource Management", 2006.

				Μ	lapping	g of CC	<b>)</b> s with	POs /	PSOs					
						PC	Ds						PS	Os
COs	I	2	3	4	5	6	7	8	9	10	11	12	I	2
I	3			3		3								
2	3	2												
3				3				3						
4			3											2
5									3	3		2		
CO (W.A)	3	2	3	3		3		3	3	3		2		2

	22BMX4	- HEALTH POLICY AND E		AGEN	1ENT	-	
				L	Т	Р	С
				3	0	0	3
PRE-R	EQUISITE: N	L					
		• To learn about the various h	,				
		• To infer knowledge on vario	•				
Course	e Objectives:	To introduce the equipment     To anlighten students on	9				
Cours	e Objectives.	<ul> <li>To enlighten students on hospitals.</li> </ul>	logistics support and	reliad	iiity re	equirec	1 IOF
		<ul> <li>To protect equipment from</li> </ul>	electromagnetic interfe	rences			
			0				
	C	ourse Outcomes	Cognitive		•	ge of (	
The stu	dent will be able		Level			emes inatio	
соі	(EMI) manage	oles of Electromagnetic Interfere ment to safeguard hospital equipm erational integrity.			4	0%	
CO2		ve equipment maintenance strategie tings using systematic approaches.	s in An		4	0%	
CO3	, .	ic support systems to ensure reliab of hospital equipment.	ility An		I	5%	
CO4	Evaluate nation healthcare de	nal health policies and their impact ivery systems.	on E			5%	
CO5		tegic decision-making in healthe through insights from health po		Int	ernal A	Assessr	nent

# UNIT I – HEALTH SYSTEM

Health Organization of the Country, the State and Cities, Health Financial System, Teaching cum Research Hospitals, General Hospital, PHC Reference System, Ambulatory Care.

#### **UNIT II – NATIONAL HEALTH POLICY**

Need for Evaluating a Health Policy, Need for providing Primary Health Care, Health Education, Health Insurance, Health Legislation, Inter Sectoral Co-operation.

#### UNIT III – EQUIPMENT MAINTENANCE MANAGEMENT

Organizing the Maintenance Operation, Biomedical Equipment Procurement Procedure, Proper Selection, Compatibility, Testing and Installation, Purchase and Contract Procedure, Trained Medical Staff, Proper use of Equipment and Operating Instructions. Maintenance Job Planning, Preventive Maintenance, Maintenance Budgeting, Contract Maintenance.

# UNIT IV – LOGISTIC SUPPORT & RELIABILITY

(9)

(9)

(9)

Maintenance Equipment and Tools, Failure Analysis, Spare Parts and Maintenance Materials. Reliability Fundamentals.

#### UNIT V – EMI IN HOSPITAL EQUIPMENT

Principles of EMI, Computation of EMI, Method of Suppressing and Isolating the Unit from Interference.

#### TOTAL(L:45) = 45 PERIODS

(9)

#### **TEXT BOOKS**:

- 1. Antony Kelly, "Maintenance Planning & Control", Butterworth, London 1984.
- 2. Binseng Wang, "Medical Equipment Maintenance: Management and Oversight", Morgan & Claypool Publishers, 2012

- 1. Hans Pleiff Veradammann, "Hospital Engineering in Developing Countries", First edition, GTZ Report Eschborn, 1986.
- 2. Keith Willson, Keith Ison, Slavik Tabakov, "Medical Equipment Management", CRC Press, 2013.
- 3. R. C. Goyal, "Human Resource Management in Hospitals", Prentice Hall of India, New Delhi, 2000.

				M	lapping	g of CC	<b>)</b> s with	POs /	PSOs					
						РС	Ds						PS	Os
COs	I	2	3	4	5	6	7	8	9	10	11	12	I	2
I	3						3							
2		3		3										
3				3					3					2
4	3					3								2
5									3	3				
CO (W.A)	3	3		3		3	3		3	3				2

1000

		22BMX46 - HOSPITAL WASTE M	IANAGEMENT				
				L	Т	Ρ	С
				3	0	0	3
PRE-R	EQUISITE : N	41L					
Cours	se Objective:	To provide students with a compreh management, including types of hospi practices for waste segregation, handling environmental and public health impacts of	tal waste, regulat g, treatment, and o	ory dispos	framev al, as	vorks, well a	best
The Stu	dent will be able	<b>Course Outcomes</b> e to	Cognitive Level	in	End S	ge of ( emestination	ter
соі		nowledge to categorize and segregate te including biomedical waste, human vage waste.	Ар		3	0%	
CO2		d implement effective management · biomedical waste, human waste and	Ар		3	0%	
CO3		arious types of infections, and assess the ction control committees in managing ns.	An		2	0%	
CO4		y measures for healthcare personnel in ement and infection control settings.	in An 20%				
CO5	through the a	medical waste management practices analysis of case studies and demonstrate g by creating an informative poster	E	Int	ernal A	Assessr	nent

# UNIT I - HOSPITAL WASTE

Definition. Classification, Categories, Sources, Routes, Associated Diseases, Risks, Control of Hazards, Associated Problems in India; Need, Objective and Importance of Bio Medical Waste Management Programme in Health Care Facilities; Steps in Management of BMW.

# **UNIT II - CONTROL OF HOSPITAL ACQUIRED INFECTION**

Types of Infection; Common Nosocomial Infection and their Causative Agents; Prevention of Hospital Acquired Infection; Role of Central Sterile Supply Department; Infection Control Committee; Monitoring and Control of Cross-Infection; Staff Health.

# UNIT III - BIOMEDICAL WASTE MANAGEMENT

Meaning, Categories of Biomedical Wastes; Disposal of Biomedical Waste Products; Incineration and its Importance; Standards for Waste Autoclaving, Micro Waving and Deep Burial; Segregation, Packaging, Transportation and Storage.

#### UNIT IV - HUMAN WASTE DISPOSAL AND SEWAGE DISPOSAL

(9)

(9)

(9)

(9)

Diseases carried from Excreta; Sanitation Barrier; Methods of Excreta Disposal; Sewage Wastes: Meaning, Composition; Aims of Sewage Disposal; Decomposition of Organic Matter; Modern Sewage Treatment; Drawbacks of Improper Disposal of Wastes; Solid and Liquid Waste Disposal.

### UNIT V - SAFETY AND PROTECTIVE MEASURE

Principles of Safe Handling; Personal Protective Devices and other Protective Measures; Occupational Safety; Training for Doctors, Nurses, Nodal Officers and Waste Management Analyzers.

### TOTAL (L:45) = 45 PERIODS

#### **TEXT BOOKS**:

- 1. Anantpreet Singh & Kaur Sukhjit, "Bio-medical Waste Disposal", Jaypee Brothers Medical Publishers Pvt. Ltd, 2012.
- 2. James T. Tweedy, "Healthcare Hazard Control and Safety Management", 3rd Edition, CRC Press, 2014.

#### **REFERENCES**:

- I. Bahera. P.K, "Sustainable Bio-medical Waste Management", Dominant Publishers & Distributors, 2009.
- 2. Sharma, "Holistic Approach to Hospital Waste Management", Department of Hospital Administration AlIMS, New Delhi, 2006.

				M	lapping	g of CC	<b>Ds wit</b> h	POs /	PSOs					
						PC	Ds						PS	Os
COs	I	2	3	4	5	6	7	8	9	10	11	12	I	2
I	3												2	
2			3										2	
3		3												2
4		3												2
5				3		3			3	3				2
CO (W.A)	3	3	3	3		3			3	3			2	2

U.D.

	2	2BMX47 - PATIENT SAFETY AN	ID STANDARI	DS					
				L	Т	Ρ	С		
				3	0	0	3		
PRE-R	EQUISITE: N	IL							
Cours	e Objectives:	<ul> <li>To apply safety procedures in hea</li> <li>To apply safety norms in difference according to their working environed</li> <li>To analyze the Health care orgation of different levels to implement sates</li> <li>To analyze the regulatory standar</li> <li>To outline the accreditation perstandards.</li> </ul>	erent departments nments nization structure Ifety. ds for medical devi	in h and th	ne resp intena	oonsibi nce.	lities		
The stu	<b>C</b> dent will be able	<b>Course Outcomes</b> e to	Cognitive Level	Weightage of C in End Semest Examination					
соі	Illustrate pre managing heal	paredness and response strategies for thcare crises.	Ap 40%						
CO2	healthcare w	nplexity science principles to manage orkflows effectively, improving quality clinical settings.	An		4	0%			
CO3	Assess patie healthcare de	nt safety protocols across diverse partments.	E		I	5%			
CO4	standards for	adhere to international regulatory medical device maintenance and safety, opliance with ISO and national health	E		5	5%			
CO5		study findings to evaluate and enhance actices and policies.	An	Int	ernal A	ssessr	nent		

### UNIT I – INTRODUCTION

Guidelines and safety practices for improving patient safety, Human error and patient safety, safer care, patients for patient safety, Human factors, patient safety from the perspective of medical residents, patient safety in the world, Infection prevention and control, Adverse event investigation and Risk assessment.

# **UNIT II – PATIENT SAFETY IN DIFFERENT HEALTHCARE DEPARTMENTS**

Patient safety in Intensive care and Anaesthesiology, Safe surgery, Emergency department clinical risk, obstetric safety patient, patient safety in internal medicine, risks in oncology and radiation therapy, patient safety in orthopaedics and Traumatology, patient safety in paediatrics, patient safety in paediatrics and ophthalmology.

# UNIT III – HEALTH ORGANIZATION

Community and Primary Care, Complexity Science as a Frame for Understanding the Management and Delivery of High Quality and Safer Care, Measuring Clinical Workflow to Improve Quality and Safety, shift work Organization, Non-technical Skills in Healthcare, Medication Safety, Digital Technology and Usability, Coping with the COVID-19 Pandemic: Roles and Responsibilities for Preparedness.

(9)

(9)

# **UNIT IV – REGULATORY STANDARDS FOR MEDICAL DEVICE MAINTENANCE**

International Standards, Medical Device Directive 93/42/EEC, Medical Electrical Equipment ISO 60601, Safety Testing of Medical Devices ISO 62353, Medical Device Inspection ISO17020. Indian Standards, National Health Mission, Biomedical Equipment Management and Maintenance Program (BMMP), ISO 9001-2008, AERB Compliance, Radiation protection.AE(RP)R-2004, Safety Code AE/RF-MED/SC-3.

## UNIT V - HOSPITAL ACCREDITATION AND SAFETY STANDARDS

Accreditation, JCI Accreditation & its Policies. Life Safety Standards- Protecting Occupants, Protecting the Hospital and Individuals from Fire, Smoke, and Heat. Managing Hazardous Medical Material and Waste, Laboratory and Radiation safety, Health and safety hazards of shift work. Patient Safety, Human factors, Reliability, Evidence based Medicine, Root cause Analysis.

## TOTAL(L:45) = 45 PERIODS

# **TEXT BOOKS:**

- I. Donaldson L, Ricciardi W, Sheridan S, Tartaglia R, editors. Textbook of Patient Safety and Clinical Risk Management [Internet].
- 2. Cham (CH): Springer; 2021. PMID: 36315660.

### **REFERENCES:**

- 1. William Charney, Handbook of Modern Hospital Safety, CRC Press, 2nd Edition, 2009.
- 2. Almira Badnjevic, Mario Cifrek, Ratko Magjarevic, Zijad Dzemic, Inspection of Medical Devices: For Regulatory Purposes, Springer Nature, 2018.

	Mapping of COs with POs / PSOs													
						PC	Ds						PSOs	
COs	Ι	2	3	4	5	6	7	8	9	10	11	12	I	2
I		3						3						
2				3		3								
3	3					3								
4		3		3			3							
5									3			3		2
CO (W.A)	3	3		3		3	3	3	3			3		2



218 | Page

(9)

		22BI	MX48 - MEDICAL DEVICE R	REGULATIONS	5					
					L	т	Ρ	С		
					3	0	0	3		
PRE-R	EQUISITE: N	IL								
		•	To understand the basic concepts	of medical device	regula	tions.				
		•	To apply the global policies on me	edical device regula	tions.					
Cours	e Objectives:	•	To analyze implications of the reg	ulations.						
		•	To analyze the Standards and Reg	ulations used for m	nedical	l devic	es.			
		•	To analyze the software and Qua	lity system regulation	on.					
The stu	<b>C</b> dent will be able		Outcomes	Cognitive Level	in	End S	ge of ( emest inatior	er		
COI			reliability engineering to enhance medical devices.	Ap	40%					
CO2			frameworks and compliance bal medical device manufacturing.	An		4	0%			
CO3			anagement systems for medical ing adhering to international	An		I	5%			
CO4			f software regulations on medical and compliance.	E			5%			
CO5		on of	sights to enhance comprehension global medical device regulations	An	Int	ernal A	Assessn	nent		

### UNIT I – INTRODUCTION

Defining the device, Overview of quality function deployment, Business proposal Reliability: Definition, Quality Vs Reliability Vs Unreliability, Types of Reliability, Optimizing reliability, Reliability's effects on medical devices. Concept of Failure: Causes of Failure, Practical aspects of failure, Failure rates, Hardware failure, Software Failure. Safety and Risk Management: Medical device safety and risk management, Effectiveness/performance of medical devices, Phases in the life span of a medical device.

### **UNIT II – DRUG MANUFACTURING PRACTICES**

Global Harmonization Task Force (GHTF): Objectives, Scope of the four GHTF study groups, Benefits of the GHTF, Global Medical Device Nomenclature (GMDN) The Food and Drug Administration: Device classification, Registration and listing, The 510 (k) Process, Declaration of conformity, The PMA application, Investigational Device Exemptions (IDEs), Good Manufacturing Practices (GMPs).

### **UNIT III – MEDICAL DEVICE DIRECTIVES**

The European Union: European Directives, European Standardization Bodies, European Standards Development Process, Other European Standards Considerations, Conformity Assessment and Testing, European Organization for Testing and Certification. The Medical Devices Directives: Process, Choosing the appropriate directive, Identifying the applicable essential requirements.

### **UNIT IV – STANDARDS AND REGULATIONS**

Standards and Regulation: Voluntary and mandatory standards, Standards development process, Conformity assessment with standards, National and international standards systems, Identification of standards, Current trends in the use of standards in medical device regulations. The ISO 9000 Series of

(9)

(9)

(9)

Standards.

### UNIT V – SOFTWARES AND QUALITY SYSTEM REGULATIONS

(9)

Software and Quality system regulation: Software as a Technology, Domestic and International Software Regulations and Standards. Design controls, Document controls, Purchasing controls, Identification and traceability, Production and process controls, Acceptance activities, Non-conforming product, Corrective and preventive action.

### TOTAL(L:45) = 45 PERIODS

### **TEXT BOOKS**:

- Michael Cheng, Medical Device Regulations Global Overview and Guiding Principles, World Health Organization, 2003.
- 2. Des O'Brien, Medical Device Regulations Roadmap A Beginners Guide, Create Space Independent Publishing Platform, 2017.
- 3. Aakash Deep, Medical Device Regulations A Complete Guide, Elsevier Science, 2022.

### **REFERENCES:**

- Jack Wong, Raymond Tong, Jenny Stanford Publishing Handbook of Medical Device Regulatory Affairs in Asia, Second Edition, 2018.
- 2. G.R Higson, Medical Device Safety, The Regulation of Medical Devices for Public Health and Safety, 2001.

	Mapping of COs with POs / PSOs													
						PC	Ds						PSOs	
COs	I	2	3	4	5	6	7	8	9	10	11	12	I	2
I	3													
2		3												
3				3		3								
4		3			3									2
5												3		
CO (W.A)	3	3		3	3	3						3		2

		22BMX51 - BIO-MEMS TECH	INOLOGY				
				L	Т	Ρ	С
				3	0	0	3
PRE-R	EQUISITE: N	IL					
Cours	e Objectives:	<ul> <li>To explore the principles and ap the healthcare industry.</li> <li>To understand the fundamental principles (MOEMS) and their applie</li> <li>To analyze the properties and applications, and emerging technology applications, and emerging technology in microsystem fabrication.</li> </ul>	rinciples of Micro-C cations. blications of microfl ogies for clinical m logies.	Dpto E luidic s onitor d tech	Electro system ing, la nologie	mecha s. b-on-a es invo	nical -chip olved
The stu	<b>C</b> dent will be able	<b>Course Outcomes</b> e to	Cognitive Level	in	End S	ge of <b>C</b> emest natior	ter
соі		ed microsystem technologies to solve allenges effectively.	Ap		4	0%	
CO2		nicromachining techniques to fabricate microsystems tailored for healthcare	An		4	0%	
CO3	Assess micro clinical use.	fluidic systems and BioMEMS devices for	E		I	5%	
CO4		select appropriate MEMS/Microsystems I applications.	E		5	5%	
CO5		understanding and application among y fostering interactive discussions.	Ap	Int	ernal A	ssessn	nent

### **UNIT I – MEMS IN HEALTHCARE**

MEMS and Microsystems- Introduction - Typical MEMS and Microsystem Products - Application of Micro-System in Healthcare Industry – Working Principles of Microsystems Micro-Sensors – Micro-Actuation - MEMS with Micro Actuation– Micro Accelerators.

### **UNIT II – FUNDAMENTALS OF MOEMS**

Micro-Opto Electromechanical Systems: Fundamental Principle of MOEMS Technology, Advantages - Light Modulators, Beam Splitter – Micro-Lens, Micro-Mirrors - Digital Micro-Mirror Device, Grating Light Valve, Optical Switch, Waveguide and Tuning.

### UNIT III – MICROFLUIDIC SYSTEMS

Microfluidics- Introduction and Fluid Properties, Applications of MFS- Fluid Actuation Methods-Electrophoresis, Dielectrophoresis, Electrowetting, Optoelectrowetting, Electroosmosis Flow, Electrothermal Flow, Thermocapillary Effect- Microfluidic Channel- Microdispenser- Microneedle-

(9)

(9)

Microfilter

### UNIT IV – BioMEMS

Introduction to Biomems, Biomems for Clinical Monitoring, Lab on A Chip, DNA Sensors, E-Nose, E-Tongue. Microsystem Approaches to PCR, MEMS Based Implantable Drug Delivery System, Emerging Biomems Technology.

### UNIT V – MICROMACHINING

(9)

(9)

Micro System Technology-Photolithography-X-Ray Lithography-Etching-Deposition-Material Properties-Thin Film Process-Clean Room-Laser Deposition-Thin Film Diode-Transistor- FET-ISFET. Software Tools for Design, Analysis and Testing.

### TOTAL(L:45) = 45 PERIODS

### **TEXT BOOKS**:

- 1. Tai-Ran Hsu, "MEMS & Microsystems- Design, Manufacture and Nanoscale Engineering", 2nd Edition John Wiley & Sons, 2008.
- 2. Nitaigour Premchand Mahalik, "MEMS", 2 nd Reprint Tata McGraw Hill, 2008.

#### **REFERENCES:**

- 1. Albert Folch, "Introduction to Bio mems", 1st Edition, CRC Press, 2012.
- 2. N.P.Mahalik, "Micro Manufacturing & Nanotechnology", Springer, 2006.
- 3. Sergey Edward Lysherski, "Nano and Micro-electromechanical systems". CRCPress.2005.
- 4. Wanjun Wang, Steven A. Soper, "BioMEMS Technologies and Applications", CRC Press. 2006.
- 5. Abraham P. Lee, James L. Lee, "BioMEMS and Biomedical Nano technology", Vol.I, Springer, 2006.

				M	lapping	g of CC	Ds with	POs /	PSOs					
						PC	Ds						PSOs	
COs	I	2	3	4	5	6	7	8	9	10	11	12	I	2
I	3												2	
2			2											
3		3		3										2
4			3	3										
5							2					3		
CO (W.A)	3	3	2.5	3			2					3	2	2

		22BMX52 - NANOTECHNOLOGY	IN MEDICINE						
				L	Т	Ρ	С		
				3	0	0	3		
PRE-R	EQUISITE: N	IL							
Cours	e Objectives:	<ul> <li>To introduce fundamental princ nanotechnology.</li> <li>To explore the intersection betwee</li> <li>To familiarize with emerging areas in</li> </ul>	en biology and nan	otechi	nology.		s of		
		• To infer knowledge in diagnostic ch	•						
		• To apply nanotechnology appropria	ately in medical app	licatio	ons.				
The stuc	<b>C</b> dent will be able	Course Outcomes to	Cognitive Level	in	End S	ge of ( emest natior	ter		
соі		owledge of fundamental principles and olved in nanotechnology.	Ap 40%						
CO2	biomedical ap	notechnology based solutions for plications, focusing on drug delivery, rgical interventions.	An		4	0%			
CO3		fectiveness of nanotechnology in cancer Iding drug delivery mechanisms and Iniques.	An		I	5%			
CO4	of nanomateri and effective u		E		ļ	5%			
CO5		ugh expert talks' perspective on the nd environmental impacts of gy.	U	Int	ernal A	Assessn	nent		

### UNIT I – NANOSTRUCTURES

Preparation, Properties and Characterization - Self-Assembling Nanostructure - Vesicular and Micellar Polymerization-Nanofilms - Metal Nanoparticles - Lipid Nanoparticles - Nanoemulsion - Molecular Nanomaterials: Dendrimers.

### UNIT II – NANOTECHNOLOGY IN BIOMEDICAL INDUSTRY

Reconstructive Intervention and Surgery- Nanomaterials in Bone Substitutes and Dentistry – Implants and Prosthesis -in Vivo Imaging- Genetic Defects and Other Disease States — Nanorobotics in Surgery – Nanocarriers: Sustained, Controlled, Targeted Drug Delivery Systems.

### UNIT III – NANOTECHNOLOGY IN CANCER THERAPY

Cancer Cell Targeting and Detection- Polymeric Nanoparticles for Cancer Treatment – Mechanism of Drug Delivery to Tumors -Advantages and Limitations - Multifunctional Agents - Cancer Imaging – Magnetic Resonance Imaging- Cancer Immunotherapy.

### **UNIT IV – NANOTECHNOLOGY IN COSMETICS**

Polymers in Cosmetics: Film Formers – Thickeners – Hair Colouring – Conditioning Polymers: Conditioning, Cleansing – Silicons – Emulsions – Stimuli Responsive Polymeric Systems - Formulation of Nano Gels, Shampoos, Hair-Conditioners -Micellar Self-Assembly Sun-Screen Dispersions for UV Protection – Color Cosmetics.

(9)

(9)

(9)

### UNIT V – NANOTOXICITY

Nanotoxicology- Introduction, Dose Relationship- Hazard Classification-Risk Assessment and Management - Factors Affecting Nano Toxicity- Dermal Effects of Nanomaterials, Pulmonary, Neuro and Cardiovascular Effects of Nanoparticles - Gene–Cellular and Molecular Interactions of Nanomaterials.

### TOTAL(L:45) = 45 PERIODS

### **TEXT BOOKS**:

- 1. Springer Handbook of Nanotechnology- Ed. by, Springer-Verlag 2004.
- 2. Nanobiotechnology: Concepts, Applications and Perspectives, CM. Niemeyer C A. Mirkin, (Eds), Wiley, 2004.
- 3. Jo Anne Shatkin, "Nanotechnology: Health and Environmental Risks", 2nd Edition, CRC Press, 2013.
- 4. Sarah E. Morgan, Kathleen O. Havelka, Robert Y. Lochhead "Cosmetic Nanotechnology: Polymers and Colloids in Cosmetics", American Chemical Society, 2006.

### **REFERENCES:**

- 1. Tuan VoDinh, "Nanotechnology in Biology and Medicine: Methods, Devices and Applications", CRC Press, 2007.
- 2. C.N.R. Rao, A. Muller, A. K. Cheetham (Eds), "The Chemistry of Nanomaterials: Synthesis, Properties and Applications", Wiley-VCH Verlag 2004.
- 3. Matthew Hull and Diana Bowman, "Nanotechnology: Environmental Health and safety, Risks, Regulation and Management", Elsevier, 2010.

				M	apping	g of CC	<b>)</b> s with	POs /	PSOs						
		POs													
COs	Ι	2	3	4	5	6	7	8	9	10	11	12	I	2	
I	3														
2			3												
3				3									2		
4		3				3									
5							3					3			
CO (W.A)	3	3	3	3		3	3					3	2		

	22BMX53 - ROBOTICS IN HEALTHCARE				
		L	Т	Р	С
		3	0	0	3
PRE-R	REQUISITE: NIL				
Cours	<ul> <li>To understand the foundational principles, p kinematic analysis of robots for determining positi</li> <li>To explore the mechanics of parallel robots, ap differential motions, and analyze forces in multirobots.</li> <li>To design trajectory plans in joint and Cartesian control systems using controllers.</li> <li>To analyze sensor characteristics, apply image procession.</li> </ul>	ons. oply Jacc degree-c spaces, i ocessing	bian n of-free mplem	natrice dom ([ ient mo	s for DOF)
	To examine applications in biomedical engineering		eighta	ge of (	COs
The stu	Course OutcomesCognitiveIdent will be able toLevel		End S Exam		
COI	Apply the knowledge of robotic technologies, including design, control, and kinematics, to addressApengineering problems.Ap		4	0%	
CO2	Analyze the role and functioning of sensors, actuators and vision systems in robotic applications.		4	0%	
CO3	Explaintheroboticsolutionsforbiomedicalengineeringchallenges,suchasrehabilitationandAnsurgical applications.		I	5%	
CO4	Compare findings on robotic applications in An An			5%	
CO5	Reportoncomprehensiveunderstandingandapplicationofroboticsystems,incorporatingApprinciplesofdesign,control,andpracticalapplications.ofdesign,control,and	In	ternal /	Assessr	nent

UNIT I – BASIC CONCEPTS	(9)
Brief history - Types of Robot–Technology-Robot classifications and specifications- Design and	Control
issues- Various manipulators – Sensors - work cell - Programming languages.	
UNIT II – DIRECT AND INVERSE KINEMATICS	(9)
Mathematical representation of Robots - Position and orientation - Homogeneous transform	ation -
Various joints - Representation using the Denavit Hattenberg parameters - Degrees of Freedom -	Direct
kinematics - Inverse kinematics - SCARA robots- Solvability – Solution methods - Closed form solu	ition.
UNIT III – PATH PLANNING, MANIPULATOR DIFFERENTIAL MOTION AND STATICS	(9)
Definition-Joint space technique of p-degree polynomial-Cubic polynomial-Cartesian space techni	nique -
Parametric descriptions - Straight line and circular paths - Position and orientation planning - Line	ear and
angular velocities-Manipulator Jacobian-Prismatic and rotary joints–Inverse -Wrist and arm singu	ularity -
Static analysis - Force and moment Balance.	

# UNIT IV – SENSORS, IMAGE PROCESSING AND ANALYSIS WITH VISION (9)

Sensor Characteristics, Position, Velocity, Acceleration, Force, Pressure and Torque, Microswitches, Visible and IR, Touch, Proximity, Range Finders, Sniff, Vision, Transforms – Fourier, Hough, Resolution, Quantization, Sampling, Image Processing, Segmentation, Region Growing and Splitting, Operations, Object Recognition, Depth, Specialized Lighting, Compression, Colour Images, Heuristics.

#### UNIT V – APPLICATIONS

(9)

Applications in Biomedical Engineering – Bio Engineering Biologically Inspired Robots, Neural Engineering, Application in Rehabilitation – Interactive Therapy, Bionic Arm, Clinical and Surgical – Gynaecology, Orthopaedics, Neurosurgery.

## TOTAL(L:45) = 45 PERIODS

### **TEXT BOOKS**:

1. S. B. Niku, "Introduction to Robotics, Analysis, Control, Applications", Pearson Education, 2020

- 2. Robert Schilling, "Fundamentals of Robotics-Analysis and control", Prentice Hall of India, 2003.
- 3. Fu Gonzales and Lee, "Robotics", McGraw Hill, 1987.
- 4. J Craig, "Introduction to Robotics", Pearson Education, 2005.

### **REFERENCES:**

1. Grover, Wiess, Nagel and Oderey, "Industrial Robotics", McGraw Hill, 2012.

- 2. Klafter, Chmielewski and Negin, "Robot Engineering", Prentice Hall Of India, 1989.
- 3. Mittal, Nagrath, "Robotics and Control, Tata McGraw Hill publications, 2003.

4. Bijay K. Ghosh, Ning Xi, T.J. Tarn, "Control in Robotics and Automation Sensor – Based integration", Academic Press, 1999.

5. Mikell P. Groover, Mitchell Weiss, "Industrial robotics, technology, Programming and Applications", McGraw Hill International Editions, 1986.

6. Richard D. Klafter, Thomas A. Chmielewski and Michael Negin, "Robotic engineering - An Integrated Approach", Prentice Hall Inc, Englewoods Cliffs, NJ, USA, 1989.

	Mapping of COs with POs / PSOs													
		POs												
COs	I	2	3	4	5	6	7	8	9	10	11	12	I	2
I	3													
2		3											2	
3			3											
4				3										
5							3					3		
CO (W.A)	3	3	3	3			3					3	2	

U.D.

	22E	MX54 - ADVANCED HEALTHCAR	E SYSTEM DES	IGN			
				L	т	Ρ	С
				3	0	0	3
PRE-R	REQUISITE: N	IL					
Cours	se Objectives:	<ul> <li>To analyze wearable devices and r</li> <li>To evaluate digital radiology syste</li> <li>To investigate health care networ</li> <li>To critique the requirements, reg</li> <li>To assess standards and interop security and privacy.</li> </ul>	ms and medical ima king and tele-consu ulations, and ethica	age ma ultatio Il issue	anager n in m es in di	nent. edicine gital he	ealth.
The stu	<b>C</b> Ident will be able	ourse Outcomes to	Cognitive Level	in	End S	ge of ( emest ination	ter
соі	Apply digital healthcare solu	health technologies for effective itions.	Ap		4	0%	
CO2		tegration of mobile health and digital nhanced patient care.	An		4	0%	
CO3		alth networking and interoperability act on healthcare delivery.	An		I	5%	
CO4	digital health privacy.	trategies for overcoming barriers to innovation and ensuring security and	E			5%	
CO5	integration, s	gital health technologies, emphasizing tandards, ethical considerations and tegies in healthcare through seminars.	E	Int	ernal A	Assessr	nent

### UNIT I – WEARABLE DEVICES AND M-HEALTH CARE

Introduction to Mobile Health Care-Devices-Economy-Average Length of Stay in Hospital, Outpatient Care, Health Care Costs, Mobile Phones, 4G, Smart Devices, Wearable Devices, Uptake of E-Health and M-Health Technologies. Standards, System Design and Case Study.

### UNIT II – DIGITAL RADIOLOGY

Digital Radiology for Digital Hospital, Picture Archiving and Communication, System Integration, Digital History of Radiology, Medical Image Archives, Storage and Networks.

### UNIT III – E-HEALTH

Health Care Networking, Medical Reporting using Speech Recognition, Physiological Tests and Functional Diagnosis with Digital Methods, Tele-Consultation in Medicine and Radiology.

### UNIT IV – DIGITAL HEALTH

Requirements and Best Practices, Laws and Regulations in Digital Health, Ethical Issues, Barriers and Strategies for Innovation.

(9)

(9)

(9)

### UNIT V – STANDARDS FOR INTER OPERABILITY

Selection and Implementation in E-Health Project, Design of Medical Equipments Based on User Needs. Security and Privacy in Digital Health Care.

### TOTAL(L:45) = 45 PERIODS

### **TEXT BOOKS:**

- 1. Wlater Hruby, "Digital Revolution in Radiology Bridging the future of health care", 2nd Edition, Springer, New York. 2006.
- 2. Christoph Thuemmler, Chunxue Bai, "Health 4.0: How Virtualization and Big Data are Revolutionizing Healthcare", 1st Edition, Springer, 2017.
- 3. Samuel A. Fricker, Christoph Thümmler, Anastasius Gavras, "Requirements Engineering For Digital Health", Springer, 2015.

### **REFERENCES:**

- I. Rick Krohn (Editor), David Metcalf, Patricia Salber, "Health-e Everything: Wearables and The Internet of Things for Health, ebook. 2013.
- 2. Khandpur.R.S., "Handbook of Biomedical Instrumentation", 2nd Edition, Tata Mc Graw Hill Pub. Co., Ltd. 2003
- 3. John, G. Webster. Medical Instrumentation: Application and Design. Second Edition. Wiley Publisher, New Delhi, 2013.

				Μ	apping	g of CC	<b>)</b> s with	POs /	PSOs					
						PC	Ds						PSOs	
COs	Ι	2	3	4	5	6	7	8	9	10	11	12	I	2
I	3													
2	3													
3				3										3
4			3											
5									3	3		2		
CO (W.A)	3		3	3					3	3		2		3

		22BMX55 - CRITICAL CARE E	QUIPMENT				
				L	Т	Ρ	С
				3	0	0	3
PRE-R	EQUISITE: N						
		<ul> <li>To gain a comprehensive understand equipment.</li> </ul>	anding of various ir	ntensiv	ve care	e unit (	ICU)
		• To explore the necessity and func	, ,	on the	eatre e	quipm	ent.
Cours	e Objectives:	• To study assistive critical care equ	-				
		• To evaluate centralized systems e					
		• To analyze patient safety conside					
		grounding inspections, and safety	protocols in intens	sive ca	are and	d oper	ation
		rooms.			ighta	ge of (	202
	C	Course Outcomes	Cognitive		<u> </u>	emes	
The stu	dent will be able	e to	Level			natio	
	Demonstrate	the functionality and efficiency of					
COI	hospital depa	rtments, equipment and patient care	Ap		4	0%	
	systems.						
	Analyze how	healthcare professionals interact with					
CO2		nanage medical emergencies in a hospital	An		4	0%	
	setting.						
		egies for installing and maintaining					
CO3	-	stems for healthcare facilities to ensure	An		1	5%	
	operational eff	ficiency and patient comfort.					
CO4	Assess and ent	force patient safety protocols.	Е		5	5%	
CO5	delivery syste	pital operations, analyze healthcare ms, assess management practices and nt care quality after completing hospital	E	Int	ernal A	Assessr	nent

### **UNIT I – INTENSIVE CARE UNIT EQUIPMENT**

(9) Suction apparatus, Different types; Sterilizers, Chemical, Radiation, Steam for small and large units. ICU ventilators. Automated drug delivery systems, Infusion pumps, components of drug infusion system, closed loop control infusion system, implantable infusion system. BMD Measurements - SXA - DXA -Quantitative ultrasound bone densitometer.

### **UNIT II – OPERATION THEATRE EQUIPMENT**

Craniotomy, Electrosurgical Machines (ESU), electrosurgical analysers, surgical aspirator, Instruments for operation. Anaesthesia Machine, Humidification, Sterilization aspects, Boyles apparatus. Endoscopy -Laparoscopy - Cryogenic Equipment - Anaesthesia gas, Anaesthesia gas monitor - surgical Microscope.

### **UNIT III – ASSISTIVE CRITICAL CARE EQUIPMENT**

Defibrillators, Haemodialysis Machine, Different types of Dialyzers, Membranes, Machine controls and measurements. Heart Lung Machine, different types of oxygenators, peristaltic pumps, Incubators.

### **UNIT IV – CENTRALISED SYSTEMS**

### Approved by Twelfth Academic Council

(9)

(9)

Centralized Oxygen, Nitrogen, Air supply & Suction. Centralized Air Conditioning, Operation Theatre table & Lighting. C Arm.

### UNIT V – PATIENT SAFETY

Patient electrical safety, Types of hazards, Natural protective mechanisms against electricity, Leakage current, Inspection of grounding and patient isolation, Hazards in operation rooms, ICCU and IMCUs, Opto couplers and Pulse transformers.

### TOTAL(L:45) = 45 PERIODS

(9)

#### **TEXT BOOKS:**

- 1. John G. Webster, "Medical Instrumentation Application and Design", 4th edition, Wiley India Pvt. Ltd, New Delhi, 2015
- 2. Joseph J. Carr and John M. Brown, "Introduction to Biomedical Equipment Technology", Pearson education, 2012.
- 3. Khandpur. R.S., "Handbook of Biomedical Instrumentation", 2nd Edition. Tata McGrawHill Pub. Co., Ltd., 2003

#### **REFERENCES:**

- 1. L. A Geddes and L. E. Baker, "Principles of Applied Biomedical Instrumentation", 3rd Edition, 2008.
- 2. Antony Y.K. Chan, "Biomedical Device Technology, Principles and Design", Charles Thomas Publisher Ltd, Illinois, USA, 2008.
- 3. Leslie Cromwell, "Biomedical Instrumentation and Measurement", Pearson Education, New Delhi, 2007.

				Μ	apping	g of CC	<b>)</b> s with	POs /	PSOs					
						PC	Ds						PS	Os
COs	I	2	3	4	5	6	7	8	9	10	11	12	I	2
I	3													
2		3												
3			3										2	
4						3		3						
5							3					3		
CO (W.A)	3	3	3			3	3	3				3	2	



		22BMX56 - HUMAN ASSIST	DEVICES				
				L	Т	Ρ	С
				3	0	0	3
PRE-R	EQUISITE: NI	L					
Cours	se Objectives:	<ul> <li>To study the role and importance of the heart and lungs.</li> <li>To study various mechanical techn</li> <li>To learn the functioning of the u the blood.</li> <li>To understand the tests to asse electronic devices to compensate</li> <li>To study about recent techniques</li> </ul>	niques that helps a unit that does the ess the hearing los for the loss.	non-fu cleara ss and	unctior nce of devel	ning he urea	art. from
The stu	<b>C</b> dent will be able	ourse Outcomes	Cognitive Level	We in	ightag End S	emest natio	ter
соі	,	andards and protocols in the operation nce of critical care equipment with delines.	Ар		4	0%	
CO2	Analyze the requirements of	e functionality and operational of diverse medical devices.	An		4	0%	
CO3	Evaluate recent to enhance management st	nt advancements in medical technology diagnostic accuracy and patient trategies.	E		I	5%	
CO4	optimize patier		E		5	5%	
CO5	•	-world case studies to evaluate the ficacy and safety of various medical cal settings.	E	Int	ernal A	Assessr	nent

### UNIT I – HEART LUNG MACHINE AND ARTIFICIAL HEART

Condition to be satisfied by the H/L System. Different types of Oxygenators, Pumps, Pulsatile and Continuous Types, Monitoring Process, Shunting, The Indication for Cardiac Transplant, Driving Mechanism, Blood Handling System, Functioning and different types of Artificial Heart, Schematic for temporary bypass of left ventricle.

### **UNIT II – CARDIAC ASSIST DEVICES**

Assisted through Respiration, Right and left Ventricular Bypass Pump, Auxiliary ventricle, Open Chest and Closed Chest type, Intra Aortic Balloon Pumping, Prosthetic Cardiac valves, Principle of External Counter pulsation techniques.

### UNIT III – ARTIFICIAL KIDNEY

Indication and Principle of Haemodialysis, Membrane, Dialysate, types of filter and membranes, Different types of hemodialyzers, Monitoring Systems, Wearable Artificial Kidney, Implanting Type.

### UNIT IV – RESPIRATORY AND HEARING AIDS

(9)

(9)

(9)

Ventilator and its types-Intermittent positive pressure, Breathing Apparatus Operating Sequence, Electronic IPPB unit with monitoring for all respiratory parameters. Types of Deafness, Hearing Aids, SISI, masking techniques, wearable devices for hearing correction.

### **UNIT V – RECENT TRENDS**

(9)

Transcutaneous electrical nerve stimulator, bio-feedback, Diagnostic and point-of-care platforms.

### TOTAL(L:45) = 45 PERIODS

#### TEXT BOOKS: I. Gray E Wnek, Gray L Browlin, "Encyclopedia of Biomaterials and Biomedical Engineering", Marcel Dekker Inc New York, 2004. 2. John. G. Webster, "Bioinstrumentation" John Wiley & Sons (Asia) Pvt. Ltd., 2004. 3. Joseph D. Bronzino, "The Biomedical Engineering Handbook" 3rd Edition: Three Volume Set, CRC Press, 2006. **REFERENCES:** 1. Andreas. F. Von racum, "Hand Book of Bio Material Evaluation", Mc-Millan Publishers, 1980. 2. Gray E Wnek, Gray L Browlin, "Encyclopedia of Biomaterials and Biomedical Engineering" Marcel Dekker Inc New York 2004. 3. D.S. Sunder, "Rehabilitation Medicine", 3rd Edition, Jaypee Medical Publication, 2010. Mapping of COs with POs / PSOs **PSOs** POs COs L 2 7 8 9 10 11 L 3 4 5 6 12 2 3 L 3 3 2 3 3 3 3 4 3 2 5 3 3 со 3 3 3 3 3 3 3 2 (W.A)

U.D.

		22BMX57 - AMBULATORY SI	ERVICES				
				L	Т	Ρ	С
				3	0	0	3
PRE-R	REQUISITE: N	IL					
Cours	se Objectives:	<ul> <li>To analyze artifacts and apply den systems</li> <li>To design ambulance vehicles an transportation.</li> <li>To design efficient lift mechanisms for assess the design and regulatory in ambulances.</li> <li>To evaluate smart safety systems a care.</li> </ul>	d comply with for patient transp y aspects of mobi	regula oort in ile diag	tions ambul gnostic	for pa ances. equipr	tient
The stu	dent will be able	<b>Course Outcomes</b> to	Cognitive Level	in	End S	ge of C emest natior	ter
соі		advanced medical devices and systems for ring, diagnosis, and emergency care.	Ap		4	0%	
CO2		es of biomedical engineering to create ations for patient transportation and care.	Ap		4	0%	
CO3	, , ,	v and regulatory standards for medical althcare systems.	An		I	5%	
CO4		efficiency and effectiveness of healthcare technology in clinical settings.	E		ļ	5%	
CO5	•	ts from seminar presentations to improve d functionality of patient monitoring and re systems.	An	Int	ernal A	Assessn	nent

### **UNIT I – PATIENT MONITORING SYSTEMS**

Artifacts - Denoising techniques - Advancements in Wireless patient Monitoring system - Case study.

### UNIT II – DESIGN OF AMBULANCE

Vehicle Design - Ambulance Train - Disaster Relief Squad - Regulation for Patient Transportation - Case Study.

### UNIT III – LIFT MECHANISM

Design of Lift Mechanism for Patient - Design of Lift in Ambulance - Computer Based Systems - Case Study.

### UNIT IV – DESIGN OF MOBILE DIAGNOSTIC EQUIPMENT

Devices with Battery Backup - Mobile X-Ray Unit - Nursing - Medical Gas Handling – Regulations - GPS In Ambulance Networked Services - Case Study.

(9)

(9)

(9)

### UNIT V – ACCIDENT CARE SYSTEMS

Automated Alert System - Smart Safety Systems - Fire Protection - Maintenance And Regulation - Accreditation for Ambulance Services - Case Study.

### TOTAL(L:45) = 45 PERIODS

### **TEXT BOOKS**:

- 1. David Tse and Pramod Viswanath, "Fundamentals of Wireless Communication", Cambridge University Press, 2005.
- 2. Andreas F. Molisch, "Wireless Communications", 2nd Edition, John Wiley & sons, USA, 2010.

#### **REFERENCES:**

- 1. Jochen Schiller, "Mobile Communications", Addison Wesley Publishers, 2000.
- 2. Yi-Bing Lin and Imrich Chlamtac, "Wireless and Mobile Network Architecture", 2nd Edition, John Wiley and Sons, New Delhi, 2001.
- 3. Feher K., "Wireless Digital Communications", Prentice Hall of India, New Delhi, 1995.

				M	lapping	g of CC	<b>Os with</b>	POs /	PSOs					
						PC	Ds						PS	Os
COs	Ι	2	3	4	5	6	7	8	9	10	11	12	I	2
I	3												2	
2			3										2	
3				3										2
4		3		3										2
5									3	3		2		
CO (W.A)	3	3	3	3					3	3		2	2	2

lipi

		22BMX58 - HOME MEDICARE T	ECHNOLOGY						
				L	Т	Ρ	С		
				3	0	0	3		
PRE-R	EQUISITE: N	IL							
Cours	e Objectives:	<ul> <li>To analyze the historical developm</li> <li>To apply homecare strategies tailor</li> <li>To demonstrate proficiency in a commonly used in home healthcare</li> <li>To identify and discuss recent adv relevant to home care.</li> <li>To infer the impact and utilizati healthcare delivery at home.</li> </ul>	red to diverse clien operating and man e settings rancements in med	it need naging ical he	ds. medie ealth te	cal de <sup>.</sup> echnolo	vices ogies		
The stu	<b>C</b> dent will be able	<b>Course Outcomes</b> e to	Cognitive Level	in	End S	ge of <b>(</b> emest natior	er		
соі		e strategies for infection control, patient home care management.	Ap	40%					
CO2	to enhance p	dvancements in health care technologies patient care, emergency response and pring capabilities.	An		4	0%			
CO3	and mobility- transfers and c	nalized care plans for elderly, children impaired patients, including mobility comfort measures.	An		I	5%			
CO4	devices and r patient needs.	ctionality and impact of various medical recommend suitable devices based on	E		5	5%			
CO5	addressing co care systems,	al thinking and problem-solving skills in mplex issues related to home health patient management, medical device advancements in healthcare technology tudies.	С	Int	ernal A	Assessn	nent		

### **UNIT I – INTRODUCTION TO HOME HEALTH NURSING**

(9) Home Health Care – Purpose - Organization of Homecare System - Historical Development of Home Care - Environmental Influences of Home Care -Home Care Organization - Legal and Ethical Issues in Home Care - Case Management and Leadership Strategies - Organisation of Home Care System - Role of Home Care Nurse and Orientation Strategies - Environmental Influences on Home Care - Infection Control in Home - Patient Education in Home.

### **UNIT II – WORKING WITH CLIENTS**

Basic Human Needs - Communication and Interpersonal Skills - Caregiver Observation - Recording and Reporting, Confidentiality. Working with Elderly - Aging and Body Systems. Working with Children -Need for Home Care - Mobility Transfers and Ambulation - Range of Motion Exercises - Skin Care and Comfort Measures.

	-	- Impac of Healt					-	-						-
		olecular		•,		•								
UNIT	<b>v</b> – <b>w</b>	IRELES	SS TEC	CHNO	LOGY									(9)
Wirele	ess Cor	nmunica	tion Ba	sics - T	ypes of	Wirele	ss Netv	vork - I	Body Aı	rea Net	work -	Emerge	ncy Re	scue
		covery -					-							
		ction an		nologie	es for (	Care at	: Home	e - Cos	st of H	ome H	ealthca	re - Di	rection	for
Emerg	ing Tec	hnology	•											
										TOT	<b>\L(L:4</b>	5) = 45	PERIC	DS
TEXT	BOO	KS:												
		Rice, "⊢			• •		•		••				ier, 200	6.
2.	Lodew	ijkBos, ''	Handbo	ok of [	Digital H	lomeca	re: Suc	cesses a	and Failu	ures", S	pringer	, 2011.		
RFFFI	RENC	FS												
		David,	Wolf V	N. vor	n Maltz	zahn. M	1ichael	R. Ne	uman.	loseph	D.B	ronzino	. "Clir	ical
		ering", C				,			,	J F			,	
		h J. Tur	ner, "A	dvances	s in Hoi	ne Car	e Tech	nologie	s: Resul	ts of th	e matcł	n Projec	t", Spri	nger,
	2011.													
				M	lapping	g of CC	<b>)</b> s with	n POs /	<b>PSO</b> s					
						РС	Ds						PS	Os
COs	I	2	3	4	5	6	7	8	9	10	11	12	Ι	2
Ι	3													
2			3	3									2	
3		3												
4				3		3								2
5									3			3		2
СО	3	3	3	3		3			3			3	2	2

 UNIT IV - ADVANCEMENT IN MEDICAL TECHNOLOGIES
 (9)

 Advances and Trends in Health Care Technologies - Driver Impacting the Growth of Medical Technologies - Impact of Moore's Law of Medical Imaging - E-Health and Personal Healthcare - Defining the Future of Health Technology - Inventing the Future -Tools for Self-Health - Future of Nano

Medical Devices at Home - ECG Monitors - Smart Watch - Wireless Infant Monitoring System - PCG

(9)

### Monitors, Medical Alert Services. Activity Monitors - Automatic Wireless Healthcare Monitoring System -The Ventilator Dependent Patient - Device For Patient with Congestive Heart Failure - Device for Patient with Chronic Obstructive Pulmonary Disease - Device for Patient with Diabetic.

# UNIT III - MEDICAL DEVICES AT HOME

236 | Page

MIL O

(W.A)

3

3

3

3

3

3

3

2

2

		22GEA02 - PRINCIPLES OF MANAGE	MENT						
				L	Т	Ρ	C		
				3	0	0	3	)	
	REQUISITE: NIL	<ul> <li>To provide with a foundational understand practices.</li> <li>To equip students with the knowledge and organizations effectively, understanding the practical applications in management.</li> <li>To learn about various planning tools and do organizational success.</li> <li>To gain insights into human resource manage</li> <li>To study effective communication stratege</li> </ul>	skills neces both theor lecision-mak ement funct ies and the	sary t retical king pr ions. e imp	rocesse act of	age a ewor es cru info	nd lea <s a<br="">ucial f</s>	ad nd for on	
The Stu	udent will be able t	technology on communication and how effe productivity and organizational performance <b>Course Outcomes</b> o			Weig CO	ghtag s in E mest	e of nd er		
COI		agement theories and practices to real-world ios, demonstrating the ability to implement ctions.	Ap			20%			
CO2	recruitment, tra	resource management practices, evaluating how ining, performance appraisal, and employee ute to organizational success.							
CO3	performance, the the use of infor effective commu	c decisions and their impacts on organizational e effectiveness of communication strategies and rmation technology in facilitating efficient and nication within organizations.	E			30%			
CO4	and design contr	ensive strategic plans and organizational policies ol systems to ensure continuous improvement nd organizational performance.	С			20%			
CO5	higher-order th	ndent study as a member of a team and develop inking skills that are crucial for effective I leadership in complex organizational settings or case studies.	Ар		Interna	l Asse	essme	ent	

# UNIT I - INTRODUCTION TO MANAGEMENT AND ORGANIZATIONS

(9)

(9)

Definition of Management - Science or Art - Manager Vs Entrepreneur - types of managers -managerial roles and skills - Evolution of Management - Scientific, human relations, system and contingency approaches - Types of Business organization- Organization culture and Environment - Current trends and issues in Management.

### **UNIT II - PLANNING**

Nature and purpose of planning - planning process - types of planning - objectives - setting objectives - policies -Planning premises - Strategic Management - Planning Tools and Techniques - Decision making steps and process.

# UNIT III - ORGANISING

Nature and purpose - Formal and informal organization - organization chart - organization structure - types -Line and staff authority - departmentalization -delegation of authority - centralization and decentralization -Job Design - Human Resource Management - HR Planning, Recruitment, selection, Training and Development, Performance Management, Career planning and management

### UNIT IV - DIRECTING

Foundations of individual and group behaviour - motivation -motivation theories - motivational techniques - job satisfaction - job enrichment - leadership - types and theories of leadership -communication - process of communication - barrier in communication - effective communication -communication and IT.

### UNIT V - CONTROLLING

System and process of controlling - budgetary and non-budgetary control techniques - use of computers and IT in Management control - Productivity problems and management - control and performance -direct and preventive control -reporting.

### TOTAL (L:45) : 45 PERIODS

### TEXT BOOKS:

- I. Harold Koontz, Heinz Weihrich and Mark V. Cannice "Essentials of Management: An International, Innovation, and Leadership Perspective", 11th Edition, Tata McGraw-Hill Education, 2021.
- 2. J.A.F. Stoner, R.E. Freeman, and Daniel R. Gilbert "Management", 6<sup>th</sup> Edition, Pearson Education, 2018.

### **REFERENCES:**

- I. JAF Stoner, Freeman R.E and Daniel R Gilbert "Management", 6th Edition, Pearson Education, 2004.
- 2. Robert Kreitner & Mamata Mohapatra, "Management", Biztantra, 2008.
- 3. Stephen A. Robbins & David A. Decenzo & Mary Coulter, "Fundamentals of Management", 7<sup>th</sup> Edition, Pearson Education, 2011.
- 4. Tripathy PC & Reddy PN, "Principles of Management", Tata Mcgraw Hill, 1999.

				M	apping	g of CC	<b>)</b> s with	POs /	<b>PSO</b> s					
						PC	Ds						PS	Os
COs	I	2	3	4	5	6	7	8	9	10	11	12	I	2
I	3										3			
2		3									3			
3										3				
4			3							3				
5											3	3		
CO (W.A)	3	3	3							3	3	3		

(9)

(9)

		22GEA03- TOTAL QUALITY MAN	AGEMENT				
				L	Т	Ρ	С
				3	0	0	3
PRE-R	EQUISITE : N	NIL					
Course	e Objective:	<ul> <li>To recognize the importance of quar TQM.</li> <li>To explore the elements and historia</li> <li>To Foster employee involvement teamwork, and recognition.</li> <li>To implement continuous process Trilogy, PDSA Cycle, 5S, and Kaizen.</li> <li>To Conduct quality audits and und standards like ISO 14000, IATF 1694 20000, ISO 22000, and ISO 21001.</li> </ul>	cal development through mot s improvement erstand the inte	c of T( ivatior c met roduct	QM. n, emp hods tion to	i boweri like Ju b other	ment, uran's ^ ISO
The Stu	dent will be able	<b>Course Outcomes</b> to	Cognitive Level	in	End S	ge of ( emestination	ter
соі	Describe the Management	elements and principles of Total Quality (TQM).	Ap		3	0%	
CO2		ious process improvement methodologies s Trilogy, PDSA Cycle, 5S, and Kaizen.	Ap		2	0%	
CO3		s quality tools and techniques in both gand service industry.	Ap		2	0%	
CO4	•	ng supplier partnerships and understand tion, rating and relationship development.	An		2	0%	
CO5		opriate quality standards and implement espective industry App.	Е		I	0%	

### UNIT - I QUALITY CONCEPTS AND PRINCIPLES

Definition of Quality - Dimensions of Quality - Quality Planning - Quality Assurance and Control - Quality Costs with Case Studies - Elements / Principles of TQM - Historical Review – Leadership – Qualities / Habits - Quality Council - Quality Statements, Strategic Planning – Importance - Case Studies - Deming Philosophy - Barriers to TQM Implementation – Cases with TQM Success and Failures.

### **UNIT – II TQM-PRINCIPLES AND STRATEGIES**

Customer Satisfaction - Customer Perception of Quality - Customer Complaints - Customer Retention, Employee Involvement – Motivation - Empowerment - Teams - Recognition and Reward - Performance Appraisal, Continuous Process Improvement - Juran's Trilogy - PDSA Cycle - 5S - Kaizen, Supplier Partnership - Partnering - Sourcing - Supplier Selection - Supplier Rating - Relationship Development, Performance Measures – Purpose – Methods - Cases.

### **UNIT – III CONTROL CHARTS FOR PROCESS CONTROL**

Basic Seven Tools of Quality and its Role in Quality Control, Statistical Fundamentals - Measures of Central Tendency and Dispersion, Population and Sample - Normal Curve - Control Charts for Variables and Attributes - Process Capability - Case Study- Introduction to Six Sigma.

### UNIT – IV TQM-MODERN TOOLS

New Seven Tools of Quality, Benchmarking - Need - Types and Process, Quality Function Deployment -House of Quality (HOQ) Construction - Case Studies, Introduction to Taguchi's Robust Design - Quality

(9)

(9)

(9)

line

### UNIT – V QUALITY SYSTEMS

Need for ISO 9000 and Other Quality Systems - ISO 9000: 2015 Quality System – Elements -Implementation of Quality System - Documentation - Quality Auditing, Introduction to ISO 14000 - IATF 16949 - TL 9000-IEC 17025 - ISO 18000 - ISO20000 - ISO 22000 - ISO21001. Process of Implementing ISO - Barriers in ISO Implementation.

### TOTAL (L:45) = 45 PERIODS

### **TEXT BOOK**:

1. Besterfield Dale H., Besterfield Carol, Besterfield Glen H., Besterfield Mary, Urdhwareshe Hemant, Urdhwareshe Rashmi "Total Quality Management", 5<sup>th</sup> Edition, Pearson Education, Noida, 2018.

### **REFERENCES:**

- 1. Subburaj Ramasamy, "Total Quality Management", McGraw Hill Education, New Delhi, 2017.
- 2. James R. Evans and William M. Lindsay, "The Management and Control of Quality", 8<sup>th</sup> Edition, Cengage Learning, 2012.
- David Goetsch & Stanley Davis, "Quality Management for Organizational Excellence: Introduction to Total Quality", 8th Edition, Pearson, 2017.

				Μ	apping	g of CC	<b>)s wit</b> h	POs /	<b>PSO</b> s					
						PC	Ds						PS	Os
COs	I	2	3	4	5	6	7	8	9	10	11	12	I	2
I	3													
2	3													
3	3													
4		3												
5	3				2									
CO (W.A)	3	3			2									

		22GEA04- PROFESSIONAL	ETHICS								
				L	Т	Ρ	С				
				3	0	0	3				
PRE-R	EQUISITE : N										
Course Objective:		<ul> <li>To develop students' ability to identify, analyse, and resolve ethical dilemmas in engineering contexts, fostering a commitment to professional responsibility, integrity, and ethical decision-making.</li> <li>To provide engineering students with a comprehensive understanding of ethical principles and practices in the engineering profession.</li> <li>To familiarize students with key ethical theories, principles, and frameworks that guide ethical decision-making in professional practice.</li> <li>To Foster the ability to communicate ethical concerns and collaborate effectively with diverse stakeholders, including colleagues, clients, and the public.</li> <li>To encourage students to uphold integrity, honesty, and accountability in</li> </ul>									
	e Outcomes	their professional activities, foster	Cognitive	Weightage of COs in End Semester							
The Student will be able		to	Level	Examination							
соі	Apply ethical issues.	reasoning to evaluate and resolve these	Ap	Ap 30%							
CO2		principles and reasoning to analyze real- udies in engineering.	Ap	30%							
CO3	Analyze the practice.	importance of ethics in professional	An	20%							
CO4	-	ability to make informed and ethical ngineering practice.	An	10%							
CO5	•	e importance of continuous learning and development in maintaining ethical	E	10%							

### **UNIT I - INTRODUCTION TO PROFESSIONAL ETHICS**

(9)

(9)

(9)

(9)

Definition and Importance of Ethics, Ethical Theories and Principles, Ethics vs. Morals vs. Values, Role of Ethics in Engineering.

# UNIT II - PROFESSIONAL RESPONSIBILITY AND CODES OF CONDUCT

Professional Responsibility and Accountability, Codes of Conduct in Engineering (e.g., IEEE, NSPE), Conflicts of Interest and Whistleblowing, Case Studies.

### UNIT III - ETHICAL DECISION-MAKING AND PROBLEM-SOLVING

Ethical Decision-Making Models, Tools and Frameworks for Ethical Analysis, Resolving Ethical Dilemmas, Case Studies

### UNIT IV - LEGAL AND REGULATORY ASPECTS

Legal Frameworks Governing Engineering Practice, Intellectual Property Rights, Health, Safety, and Environmental Regulations, Case Studies.

### UNIT V - SOCIAL AND ENVIRONMENTAL RESPONSIBILITY

(9)

Social Responsibility of Engineers, Sustainable Engineering Practices, Impact of Engineering on Society and Environment, Case Studies.

### TOTAL (L:45) = 45 PERIODS

### **TEXT BOOKS:**

- Charles E. Harris Jr., Michael S. Pritchard, and Michael J. Rabins, "Engineering Ethics: Concepts and Cases" 6th Edition, 2018.
- 2. Mike W. Martin and Roland Schinzinger, "Ethics in Engineering" 5th Edition 2010.
- 3. M. Govindarajan, S. Natarajan, and V. S. Senthil Kumar,"Professional Ethics and Human Values", Ist Edition 2006.

### **REFERENCES:**

- 1. Stephen H. Unger, "Engineering Ethics: Real-World Case Studies"
- 2. Online Ethics Center for Engineering and Science <u>www.onlineethics.org</u>
- 3. National Society of Professional Engineers (NSPE) <u>www.nspe.org</u>

Mapping of COs with POs / PSOs														
	POs								PSOs					
COs	I	2	3	4	5	6	7	8	9	10	11	12	I	2
I	3													
2	3													
3		3												
4		3												
5								3						
CO (W.A)	3	3						3						

U W