NANDHA ENGINEERING COLLEGE

(An Autonomous Institution affiliated to Anna University Chennai and approved by AICTE, New Delhi) Erode-638 052, Tamilnadu, India, Phone: 04294 – 225585



Curriculum and Syllabi

for

B.E. - Mechanical Engineering [R22]

[CHOICE BASED CREDIT SYSTEM]

(This Curriculum and Syllabi are applicable to Students admitted of 2022-26 and 2023-27 Batches only)

JULY 2024

INSTITUTE VISION AND MISSION										
VISION	• To be an Institute of excellence providing quality Engineering, Technology and Management education to meet the ever changing needs of the society.									
	• To provide quality education to produce ethical and competent professionals with social Responsibility									
MISSION	• To excel in the thrust areas of Engineering, Technology and Entrepreneurship by solving real- world problems.									
	• To create a learner centric environment and improve continually to meet the changing global needs.									

	B.E - MECHANICAL ENGINEERING
VISION	To be recognised as a centre of excellence in the field of Mechanical Engineering and to produce competent engineers with multi-disciplinary exposure to meet the changing needs of the society.
	To enrich technical knowledge and skills by imparting quality education with ethics and social responsibility.
MISSION	To empower the students in the thrust areas of Mechanical, Allied Engineering and Entrepreneurship in the continually changing global market.
	To provide a conducive learning environment for improving continually to cater the needs of the society.
	The graduates of Mechanical Engineering will be
PROGRAMME	PEO1: Core Competency: A Successful professional with core competency and interdisciplinary skills to satisfy the Industrial needs.
EDUCATIONAL OBJECTIVES (PEO)	PEO2: Research, Innovation and Entrepreneurship: Capable of identifying technological requirements for the society and providing innovative solutions to real time problems.
	PEO3: Ethics, Human values and Life-long learning: able to apply professional and ethical practices in their career through continuous learning.
2222244	The students of Mechanical Engineering will be able to
PROGRAMME SPECIFIC OUTCOMES	• Identify, formulate and analyze the problems of Mechanical, Allied Engineering systems and product development.
(PSO)	Apply appropriate computer aided engineering tools for modeling, simulation, analysis, and manufacturing techniques to solve engineering problems.

PROGRAM OUTCOMES:

At the end of this programme the students will be able to

a-l	GRADUATE ATTRIBUTES	PO No.	PROGRAMME OUTCOMES
а	Engineering Knowledge	PO1	Apply the knowledge of mathematics, science, engineering fundamentals and an engineering specialization to the solution of complex engineering problems.
b	Problem analysis	PO2	Identify, formulate, review research literature and analyze complex engineering problems reaching substantiated conclusions using first principles of mathematics, natural sciences and engineering sciences.
С	Design / development of solutions	PO3	Design solutions for complex engineering problems and design system components or processes that meet the specified needs with appropriate consideration for the public health and safety and the cultural, societal and environmental considerations.
d	Conduct investigations of complex problems	PO4	Use research-based knowledge and research methods including design of experiments, analysis and interpretation of data and synthesis of the information to provide valid conclusions.
е	Modern Tool Usage	PO5	Create, select and apply appropriate techniques, resources and modern engineering and IT tools including prediction and modelling to complex engineering activities with an understanding of the limitations.
f	The Engineer and Society	PO6	Apply reasoning informed by the contextual knowledge to assess societal, health, safety, legal and cultural issues and the consequent responsibilities relevant to the professional engineering practice.
g	Environment and Sustainability	PO7	Understand the impact of the professional engineering solutions in societal and environmental contexts and demonstrate the knowledge and need for the sustainable development.
h	Ethics	PO8	Apply ethical principles and commit to professional ethics and responsibilities and norms of the engineering practice.
i	Individual and Team Work	PO9	Function effectively as an individual and as a member or leader in diverse teams and in multidisciplinary settings.
j	Communication	PO10	Communicate effectively on complex engineering activities with the engineering community and with society at large such as being able to comprehend and write effective reports and design documentation and make effective presentations and give and receive clear instructions.
k	Project Management and Finance	PO11	Demonstrate knowledge and understanding of the engineering and management principles and apply these to one's own work, as a member and leader in a team, manage projects and in multidisciplinary environments.
I	Lifelong Learning	PO12	Recognize the need for, and have the preparation and ability to engage in independent and life-long learning in the broadest context of technological change.

MAPPING OF PROGRAMME EDUCATIONAL OBJECTIVES WITH PROGRAMME OUTCOMES

A broad relation between the Programme Educational Objectives and the outcomes is given in the following table

PROGRAMME EDUCATIONA L OBJECTIVES		PROGRAMME OUTCOMES										
	Α	В	С	D	E	F	G	Н	ı	J	К	L
1	3	3	2	3	2	1	1	2	1	2	2	3
2	3	3	3	3	3	1	1	2	1	2	2	3
3	3	3	3	3	3	1	1	2	1	2	2	3

Contribution 1: Reasonable 2: Significant 3: Strong

MAPPING OF PROGRAM SPECIFIC OUTCOMES WITH PROGRAMME OUTCOMES

A broad relation between the Program Specific Objectives and the outcomes is given in the following table

PROGRAM	PROGRAMME OUTCOMES											
SPECIFIC OUTCOMES	Α	В	С	D	E	F	G	Н	I	J	К	L
1	3	3	2	3	2	1	1	1	1	1	1	2
2	3	3	3	3	3	2	2	3	1	3	3	3

Contribution 1: Reasonable 2: Significant 3: Strong

			SEMES	TER: I					
S. NO	COURSE CODE	COURSE TITLE	CATEG ORY	PRE- REQUISIT E	CONTACT PERIODS	L	Т	Р	С
1	22MAN01	Induction Programme	MC	-	-	-	ı	-	-
THE	ORY			I	L	<u>I</u>			
2	22EYA01	Professional Communication - I	HSMC		4	2	0	2	3
3	22MYB01	Calculus and linear algebra*	BSC		4	3	1	0	4
4	22CYB02	Chemistry for Engineers	BSC		3	3	0	0	3
5	22EEC02	Basic Electrical Engineering	ESC		3	3	0	0	3
6	22MEC02	Engineering Graphics and drafting (Theory + Lab)	ESC		5	3	0	2	4
7	22GYA01	தமிழர் மரபு /Heritage of Tamils	HSMC	-	1	1	0	0	1
PRA	CTICAL								
8	22GEP01	Engineering Practices Laboratory	ESC		4	0	0	4	2
9	22CYP01	Chemistry Laboratory*	BSC		2	0	0	2	1
Mano	datory Non C	Credit Courses							
10	22MAN02	Soft/Analytical Skills - I	МС		3	1	0	2	0
11	22MAN03	1	0	0	1	0			
		TOTAL	30	16	1	13	21		

			SEMES	TER: II					
S. NO	COURSE CODE	COURSE TITLE	CATEG ORY	PRE- REQUISITE	CONTACT PERIODS	L	Т	Р	С
THE	ORY				l			1	
1	22EYA02	Professional Communication - II	HSMC	22EYA01	4	2	0	2	3
2	22MYB02	Partial Differential Equations and Transform Techniques*	BSC		4	3	1	0	4
3	22PYB04	Physics for Mechanical Engineering	BSC		3	3	0	0	3
4	22CSC01	Problem Solving and C Programming*	ESC		3	3	0	0	3
5	22ECC03	Basic Electronics and instrumentation Engineering	ESC		3	3	0	0	3
6	22MEC03	Engineering Mechanics	ESC		3	2	1	0	3
7	22GYA02	தமிழரும் தொழில்நுட்பமும் /Tamils and Technology	HSMC	22GYA01	1	1	0	0	1
PRA	CTICAL								
8	22CSP01	Problem Solving and C Programming Laboratory*	ESC		4	0	0	4	2
9	22PYP01	Physics Laboratory*	BSC		2	0	0	2	1
Mano	datory Non C	Credit Courses		-	•				
10	22MAN04	Soft / Analytical Skills - II	MC	22MAN02	3	1	0	2	0
11	22MAN05	Yoga – II*	MC		1	0	0	1	0
	•	TOTAL			31	18	2	11	23

* Ratified by Eleventh Board of studies

			SEMES	TER: III					
S. NO	COURSE CODE	COURSE TITLE	CATEG ORY	PRE- REQUISITE	CONTACT PERIODS	L	Т	Р	С
THE	ORY			,					
1	22MYB03	Statistics And Numerical Methods	BSC		4	3	1	0	4
2	22MEC04	Engineering Thermodynamics	PCC		3	2	1	0	3
3	22MEC05	Fluid Mechanics and Machinery (Theory + Lab)	ESC		5	3	0	2	4
4	22MEC06	Manufacturing Processes	PCC		3	3	0	0	3
5	22MEC07	Engineering materials and metallurgy	PCC		3	3	0	0	3
PRA	CTICAL								
6	22MEP02	Computer Aided Machine Drawing	BSC		4	0	0	4	2
Man	datory Non Cre	edit Courses			·				
7	22MAN07# / 22MAN07R##	Soft / Analytical Skills -	MC	-	3	1	0	2	0
8	22MAN09	Indian Constitution	MC		1	1	0	0	0
		TOTAL			26	16	2	8	19

[#] Applicable for 2022-26 Batch only## Applicable for 2023-27 Batch only

			SEMEST	ER: IV					
S. NO	COURSE CODE	COURSE TITLE	CATE GORY	PRE- REQUISITE	CONTACT PERIODS	L	Т	Р	С
THE	ORY		l			I			
1	22MEC09	Thermal Engineering Systems	PCC	22MEC04	4	3	1	0	4
2	22MEC10	Subtractive Manufacturing Processes	PCC	2MEC06	3	3	0	0	3
3	22MEC11	Strength of Materials (Theory + Lab)	PCC		5	3	0	2	4
4	22MEC12	Theory of Machines (Theory + Lab)	PCC		4	3	0	2	4
5	E1	Elective(OEC/PEC)	OEC / PEC		3	3	0	0	3
PRA	CTICAL		I.	ı	1	I			I
6	22MEP03	Thermal Engineering Systems Laboratory	PCC		4	0	0	4	2
7	22MEP04	Subtractive Manufacturing Processes Laboratory	PCC		4	0	0	4	2
Mano	datory Non Cre	dit Courses							
8	22MAN08 [#] / 22MAN08R ^{##}	Soft/Analytical Skills - IV	MC	-	3	1	0	2	0
9	22MAN06	Environmental Science	МС		2	0	0	2	0
10	22GED01	Personality and Character Development	MC		2	0	0	2	0
		TOTAL			34	16	1	18	22

^{*} Ratified by Twelfth Academic Council # Applicable for 2022-26 Batch only ## Applicable for 2023-27 Batch only

			SEMES	TER: V					
S. NO	COURSE CODE	COURSE TITLE	CATEG ORY	PRE- REQUISITE	CONTACT PERIODS	L	Т	Р	С
THE	ORY		•			-			
1	22MEC14	Machine Design	PCC		4	3	1	0	4
2	22MEC15	Metrology and Measurements	PCC		3	3	0	0	3
3	22MEC16	Heat and Mass Transfer	PCC		3	3	0	0	3
4	22MEC17	Hydraulics and Pneumatics	PCC		3	3	0	0	3
5	E2	Elective(PEC)	PEC		3	3	0	0	3
6	E3	Elective(OEC/PEC)	PEC		3	3	0	0	3
PRA	CTICAL								
7	22MEP05	Heat and Mass Transfer Laboratory	PCC		4	0	0	4	2
8	22MEP06	Metrology and Measurements Laboratory	PCC		4	0	0	4	2
Mano	datory Non C								
9	22MAN10 R	Communication and Quantitative Reasoning	MC	-	3	1	0	2	0
		TOTAL			30	19	1	10	23

			SEMES	TER: VI					
S. NO	COURSE CODE	COURSE TITLE	CATEG ORY	PRE- REQUISITE	CONTACT PERIODS	L	Т	Р	С
THE	ORY			L		l .			
1	22MEC18	Finite Element Analysis	PCC		3	3	0	0	3
2	22MEC19	Mechatronics & IOT	PCC		3	3	0	0	3
3	EM1	Elective - Management	HSMC		3	3	0	0	3
4	E4	Elective(PEC)	PEC		3	3	0	0	3
5	E5	Elective(PEC)	PEC		3	3	0	0	3
6	E6	Elective(OEC)	OEC		3	3	0	0	3
PRA	CTICAL								
7	22MEP07	Computer Aided Analysis Laboratory	PCC		4	0	0	4	2
8	22MEP08	Mechatronics & IOT Laboratory	PCC		4	0	0	4	2
		TOTAL			26	18	0	08	22

			SEMEST	ΓER: VII					
S. NO	COURSE CODE	COURSE TITLE	CATEG ORY	PRE- REQUISITE	CONTACT PERIODS	L	Т	Р	С
THE	ORY			I		<u>I</u>			
1	22MEC20	CAD / CAM / CIM	PCC		3	3	0	0	3
2	22GEA01	Universal Human Values	HSMC		2	2	0	0	2
3	E7	Elective(PEC)	PEC		3	3	0	0	3
4	E8	Elective(PEC)	PEC		3	3	0	0	3
5	E9	Elective(PEC)	PEC		3	3	0	0	3
6	E10	Elective(OEC)	OEC		3	3	0	0	3
PRA	CTICAL								
7	22MEP09	CAD / CAM Laboratory	PCC		4	0	0	4	2
8	22GED02	Summer Internship*	EEC		0	0	0	0	2
		TOTAL			21	17	0	4	21

	SEMESTER: VIII									
S.N O	COURSE TITLE								С	
PRA	CTICAL									
1	22MED01	20	0	0	20	10				
	TOTAL 20 0 0 20 10									

CHOICE BASED CREDIT SYSTEM

(A) H	(A) HSC, BSC AND ESC COURSES									
(a) Hur		Social Sciences (HS)								
S. NO	COURSE CODE	COURSE TITLE	CATEGORY	PREREQUISITE	CONTACT PERIODS	L	Т	Р	С	P.S
1	22EYA01	Professional Communication - I	HSMC		4	2	0	2	3	l
2	22GYA01	தமிழர்மரபு / Heritage of Tamils	HSMC	-	1	1	0	0	1	I
3	22EYA02	Professional Communication - II	HSMC	22EYA01	4	2	0	2	3	II
4	22GYA02	தமிழரும் தொழில் நுட்பமும் / Tamils and Technology	HSMC	22GYA01	1	1	0	0	1	II
5	22GEA02	Principles of Management	MEC	-	3	3	0	0	3	VI
6	22GEA03	Total Quality Management	MEC	-	3	3	0	0	3	VI
7	22GEA04	Professional Ethics and Human Values	MEC	-	3	3	0	0	3	VI
8	22GEA01	Universal Human Values	HSMC		2	2	0	0	2	VII
<u> </u>	* *	iences (BSC)		1	CONTACT	1	l	l		
S. NO	COURSE CODE	COURSE TITLE	CATEGORY	PREREQUISITE	CONTACT PERIODS	L	Т	Р	С	P.S
1	22MYB01	Calculus and linear algebra	BSC		4	3	1	0	4	I
2	22CYB02	Chemistry for Engineers	BSC		3	3	0	0	3	
3	22CYP01	Chemistry Laboratory	BSC		2	0	0	2	1	I
4	22PYB04	Physics for Mechanical Engineering	BSC		3	3	0	0	3	II
5	22PYP01	Physics Laboratory	BSC		2	0	0	2	1	II
6	22MYB03	Statistics And Numerical Methods	BSC		4	3	1	0	4	Ш
7	22MEP02	Computer Aided Machine Drawing	BSC		4	0	0	4	2	Ш
<u> </u>	(c) Engineer	ing Sciences (ESC)	1		CONTACT		ı			
S. NC	CODE	COURSE TITLE	CATEGORY	PREREQUISITE	PERIODS PERIODS	L	Т	Р	С	P.S
1		Basic Electrical Engineering	ESC		3	3	0	0	3	I
2		Engineering Graphics and drafting (Theory + Lab)	ESC		5	3	0	2	4	I
3		Engineering Practices Laboratory	ESC		4	0	0	4	2	I
4	22ECC03	Basic Electronics and instrumentation Engineering	ESC		3	3	0	0	3	П
5	22MEC03	Engineering Mechanics	ESC		3	2	1	0	3	П
6		Problem Solving and C Programming Laboratory	ESC		4	0	0	4	2	II

Manda	atory Courses ((MC)								
S. NO.	COURSE CODE	COURSE TITLE	CATEGORY	PREREQUISITE	CONTACT PERIODS	L	Т	Р	С	P.S
1.	22MAN01	Induction Programme	MC	-	0	0	0	0	0	I
2.	22MAN02	Soft /Analytical Skills - I	MC	-	3	1	0	2	0	I
3.	22MAN03	Yoga - I	MC	-	1	0	0	1	0	I
4.	22MAN04	Soft /Analytical Skills - II	MC	22MAN02	3	1	0	2	0	II
5.	22MAN05	Yoga - II	MC	-	1	0	0	1	0	II
6.	22MAN07/ 22MAN07R	Soft / Analytical Skills - III	MC	-	3	1	0	2	0	III
7.	22MAN09	Indian Constitution	MC	-	1	1	0	0	0	III
8.	22MAN08 / 22MAN08	Soft/Analytical Skills - IV	MC	-	3	1	0	2	0	IV
9.	22MAN06	Environmental Science	MC		2	0	0	2	0	IV
10.	22GED01	Personality and Character Development	MC	-	1	0	0	1	0	IV
11.	22MAN10R	Communication and Quantitative Reasoning	MC	-	3	1	0	2	0	V

(B) PROF	ESSIONAL C	CORE COURSES (PCC)								
S. NO.	COURSE CODE	COURSE TITLE	CATEGORY	PREREQUISITE	CONTACT PERIODS	L	Т	Р	С	P.S
1	22MEC04	Engineering Thermodynamics	PCC		3	2	1	0	3	III
2	22MEC06	Manufacturing Processes	PCC		3	3	0	0	3	Ш
3	22MEC07	Engineering materials and metallurgy	PCC		3	3	0	0	3	III
4		Thermal Engineering Systems	PCC		4	3	1	0	4	IV
5	22MEC10	Subtractive Manufacturing Processes	PCC		3	3	0	0	3	IV
6	22MEC11	Strength of Materials (Theory + Lab)	PCC		5	3	0	2	4	IV
7	22MEC12	Theory of Machines (Theory + Lab)	PCC		4	3	0	2	4	IV

8	22MEP03	Thermal Engineering Systems Laboratory	PCC	4	0	0	4	2	IV
9	22MEP04	Subtractive Manufacturing Processes Laboratory	PCC	4	0	0	4	2	IV
10	22MEC14	Machine Design	PCC	4	3	1	0	4	V
11	22MEC15	Metrology and Measurements	PCC	3	3	0	0	3	V
12	22MEC16	Heat and Mass Transfer	PCC	3	3	0	0	3	V
13	22MEC17	Hydraulics and Pneumatics	PCC	3	3	0	0	3	V
14	22MEP05	Heat and Mass Transfer Laboratory	PCC	4	0	0	4	2	V
15	22MEP06	Metrology and Measurements Laboratory	PCC	4	0	0	4	2	V
16	22MEC17	Finite Element Analysis	PCC	3	3	0	0	3	VI
17	22MEC18	Mechatronics & IOT	PCC	3	3	0	0	3	VI
18	22MEP07	Computer Aided Analysis Laboratory	PCC	4	0	0	4	2	VI
19	22MEP08	Mechatronics & IOT Laboratory	PCC	4	0	0	4	2	VI
20	22MEC19	CAD / CAM / CIM	PCC	3	3	0	0	3	VII
21	22MEP09	CAD / CAM Laboratory	PCC	4	0	0	4	2	VII

(C) E	(C) Employability Enhancement Courses (EEC)									
S. NO.	COURSE CODE	COURSE TITLE	CATEGORY	PREREQUISITE	CONTACT PERIODS	L	Т	Р	С	P.S
1.	22GED02	Summer Internship*	EEC		0	0	0	0	2	VII
2.	22MED01	Project Work	EEC		20	0	0	20	10	VIII

VERTIC		GN ENGINEERING								
S. NO.	COURSE CODE	COURSE TITLE	CATEGORY	PRE REQUISITE	CONTACT PERIODS	L	Т	Р	С	P.S
1.	22MEX01	Composite Materials	PEC	-	3	3	0	0	3	V - VII
2.	22MEX02	Tool Design	PEC	-	3	3	0	0	3	V - VII
3.	22MEX03	Non-traditional Machining Processes	PEC	-	3	3	0	0	3	V - VII
4.	22MEX04	Design Concepts in Engineering	PEC	-	3	3	0	0	3	V - VII
5.	22MEX05	Design of Transmission System	PEC	22MEC14	3	3	0	0	3	V - VII
6.	22MEX06	Automobile Engineering	PEC	-	3	3	0	0	3	V - VII
7.	22MEX07	Industrial Layout Design and Safety	PEC	-	3	3	0	0	3	V - VII
8.	22MEX08	Modern Robotics	PEC	-	3	3	0	0	3	V - VII
VERTIC		ERN MOBILITY SY	STEMS	DDE	CONTACT	I	1 1			1
S. NO.	COURSE CODE	COURSE TITLE	CATEGORY	PRE REQUISITE	CONTACT PERIODS	L	Т	Р	С	P.S
1.	22MEX11	Automotive Materials, Components, Design & Testing	PEC	-	3	3	0	0	3	V - VII
2.	22MEX12	Conventional and Futuristic Vehicle Technology	PEC	-	3	3	0	0	3	V - VII
3.	22MEX13	Renewable Powered Off Highway Vehicles and Emission Control Technology	PEC	-	3	3	0	0	3	V - VII
4.	22MEX14	Vehicle Health Monitoring, Maintenance and Safety	PEC	-	3	3	0	0	3	V - VII
5.	22MEX15	CAE and CFD Approach in Future Mobility	PEC	-	3	3	0	0	3	V - VII
6.	22MEX16	Hybrid and Electric Vehicle Technology	PEC	-	3	3	0	0	3	V - VII
7.	22MEX17	Thermal Management of Batteries and Fuel Cells	PEC	-	3	3	0	0	3	V - VII
8.	22MEX18	Smart Mobility and Intelligent Vehicles	PEC	-	3	3	0	0	3	V – VII

VERTIC	CAL 3 THER	MAL ENGINEERIN	G							
S. NO.	COURSE CODE	COURSE TITLE	CATEGORY	PRE REQUISITE	CONTACT PERIODS	L	Т	Р	С	P.S
1.	22MEX21	Turbo Machines	PEC	-	3	3	0	0	3	V - VII
2.	22MEX22	Advanced Internal Combustion Engineering	PEC	-	3	3	0	0	3	V - VII
3.	22MEX23	Gas Dynamics and Jet Propulsion	PEC	-	3	3	0	0	3	V - VII
4.	22MEX24	Refrigeration and Air Conditioning	PEC	-	3	3	0	0	3	V - VII
5.	22MEX25	Thermal Power Engineering	PEC	-	3	3	0	0	3	V - VII
6.	22MEX26	Renewable Energy Technologies	PEC	-	3	3	0	0	3	V - VII
7.	22MEX27	Advanced Vehicle Engineering	PEC	-	3	3	0	0	3	V - VII
8.	22MEX28	Power Plant Engineering	PEC	-	3	3	0	0	3	V - VII
VERTIC		PUTATIONAL ENG	INEERING							ı
S. NO.	COURSE CODE	COURSE TITLE	CATEGORY	PRE REQUISITE	CONTACT PERIODS	L	Т	Р	С	P.S
1.	22MEX31	Computational Solid Mechanics	PEC	-	3	3	0	0	3	V - VII
2.	22MEX32	Computational Fluid Dynamics and Heat transfer	PEC	-	3	3	0	0	3	V - VII
3.	22MEX33	Theory on Computation and Visualization	PEC	-	3	3	0	0	3	V - VII
4.	22MEX34	Computational Bio- Mechanics	PEC	-	3	3	0	0	3	V - VII
5.	22MEX35	Design of Pressure Vessels	PEC	-	3	3	0	0	3	V - VII
6.	22MEX36	CAD and CAE	PEC	-	3	3	0	0	3	V - VII
7.	22MEX37	Failure Analysis and NDT Techniques	PEC	-	3	3	0	0	3	V - VII
8.	22MEX38	Machine Learning for Intelligent Systems	PEC	-	3	3	0	0	3	V - VII

VERTIC		AL AND GREEN M	ANUFACTURII							
S. NO.	COURSE CODE	COURSE TITLE	CATEGORY	PRE REQUISITE	CONTACT PERIODS	L	Т	Р	С	P.S
1.	22MEX41	Digital Manufacturing and IoT	PEC	-	3	3	0	0	3	V - VII
2.	22MEX42	Additive Manufacturing	PEC	-	3	3	0	0	3	V - VII
3.	22MEX43	Green Manufacturing Design and Practices	PEC	-	3	3	0	0	3	V - VII
4.	22MEX44	Casting and Welding Processes	PEC	-	3	3	0	0	3	V - VII
5.	22MEX45	Environment Sustainability and Impact Assessment	PEC	-	3	3	0	0	3	V - VII
6.	22MEX46	Surface Engineering	PEC	-	3	3	0	0	3	V - VII
7.	22MEX47	Green Supply Chain Management	PEC	-	3	3	0	0	3	V - VII
8.	22MEX48	Product Life Cycle Management	PEC	-	3	3	0	0	3	V - VII
	NOR DEGRE		IOI OCIEC							
WIINOR	COURSE	IC VEHICLE TECHN		PRE	CONTACT					
S. NO.	CODE	COURSE TITLE	CATEGORY	REQUISITE	PERIODS	L	Т	Р	С	P.S
1.	22MEM01	Basics of Electric Vehicles	OEC	-	3	3	0	0	3	V - VII
2.	22MEM02	Electric Vehicle Architecture and Control System	OEC	-	3	3	0	0	3	V - VII
3.	22MEM03	Materials for Electric Vehicles	OEC	-	3	3	0	0	3	V - VII
4.	22MEM04	Powertrain Design for Electric Vehicles	OEC	-	3	3	0	0	3	V - VII
5.	22MEM05	Battery Management	OEC	-	3	3	0	0	3	V - VII
6.	22MEM06	Al and IoT for Electric Vehicles	OEC	-	3	3	0	0	3	V - VII
7.	22MEM07	Autonomous Vehicles	OEC	-	3	3	0	0	3	V - VII
8.	22MEM08	Fuel Cell Technology & Safety Regulations	OEC	-	3	3	0	0	3	V - VII
(F) MAI	NAGEMENT									
1.	22GEA02	Principles of Management	HSMC	-	3	3	0	0	3	VI
1.	22GEA03	Total Quality Management	HSMC	-	3	3	0	0	3	VI
2.	22GEA04	Professional Ethics	HSMC	-	3	3	0	0	3	Vi

(G) OP	(G) OPEN ELECTIVES									
1.	22MEZ01	Value Engineering	OEC	-	3	3	0	0	3	V- VII
2.	22MEZ02	Ergonomics in Design	OEC	-	3	3	0	0	3	V- VII
3.	22MEZ03	Industrial safety	OEC	-	3	3	0	0	3	V- VII
4.	22MEZ04	Process Planning and Cost Estimation	OEC	-	3	3	0	0	3	V- VII

Semester / Category	HSMC	BSC	PCC	ESC	EEC	PEC	OEC	Total
1	4	8		9				21
2	4	8		11				23
3		4	9	6				19
4			19				3	22
5			17			6		23
6	3		10			6	3	22
7	2		5		2	9	3	21
8					10			10
Total Credits	13	20	60	26	12	21	9	161
%	8.07%	12.42%	37.27%	16.15%	7.45%	13.04	5.59%	100.00%
AICTE Credits	12	29	58	27	16	9	9	160
%	7%	18%	36%	17%	10%	6%	6%	

22MAN01 INDUCTION PROGRAMME (For Common To All Branches) L T P C - - - -

PRE REQUISITE: NIL

This is a mandatory 2 week programme to be conducted as soon as the students enter the institution. Normal classes start only after the induction program is over.

The induction programme has been introduced by AICTE with the following objective:

"Engineering colleges were established to train graduates well in the branch/department of admission, have a holistic outlook, and have a desire to work for national needs and beyond. The graduating student must have knowledge and skills in the area of his/her study. However, he/she must also have broad understanding of society and relationships. Character needs to be nurtured as an essential quality by which he/she would understand and fulfill his/her responsibility as an engineer, a citizen and a human being. Besides the above, several meta-skills and underlying values are needed."

"One will have to work closely with the newly joined students in making them feel comfortable, allow them to explore their academic interests and activities, reduce competition and make them work for excellence, promote bonding within them, build relations between teachers and students, give a broader view of life, and build character. "

Hence, the purpose of this programme is to make the students feel comfortable in their new environment, open them up, set a healthy daily routine, create bonding in the batch as well as between faculty and students, develop awareness, sensitivity and understanding of the self, people around them, society at large, and nature.

The following are the activities under the induction program in which the student would be fully engaged throughout the day for the entire duration of the program.

(i) Physical Activity

This would involve a daily routine of physical activity with games and sports, yoga, gardening, etc.

(ii) Creative Arts

Every student would choose one skill related to the arts whether visual arts or performing arts. Examples are painting, sculpture, pottery, music, dance etc. The student would pursue it everyday for the duration of the program. These would allow for creative expression. It would develop a sense of aesthetics and also enhance creativity which would, hopefully, grow into engineering design later.

(iii) Universal Human Values

This is the anchoring activity of the Induction Programme. It gets the student to explore oneself and allows one to experience the joy of learning, stand up to peer pressure, take decisions with courage, be aware of relationships with colleagues and supporting stay in the hostel and department, be sensitive to others, etc. A module in Universal Human Values provides the base. Methodology of teaching this content is extremely important. It must not be through do's and dont's, but get students to explore and think by engaging them in a dialogue. It is best taught through group discussions and real life activities rather than lecturing.

Discussions would be conducted in small groups of about 20 students with a faculty mentor each. It would be effective that the faculty mentor assigned is also the faculty advisor for the student for the full duration of the UG programme.

(iv) Literary Activity

Literary activity would encompass reading, writing and possibly, debating, enacting a play etc.

(v) Proficiency Modules

This would address some lacunas that students might have, for example, English, computer familiarity etc.

(vi) Lectures by Eminent People

Motivational lectures by eminent people from all walks of life should be arranged to give the students exposure to people who are socially active or in public life.

(vii) Visits to Local Area

A couple of visits to the landmarks of the city, or a hospital or orphanage could be organized. This would familiarize them with the area as well as expose them to the under privileged.

(viii) Familiarization to Dept./Branch & Innovations

They should be told about what getting into a branch or department means what role it plays in society, through its technology. They should also be shown the laboratories, workshops & other facilities.

(ix) Department Specific Activities

About a week can be spent in introducing activities (games, quizzes, social interactions, small experiments, design thinking etc.) that are relevant to the particular branch of Engineering/Technology/Architecture that can serve as a motivation and kindle interest in building things (become a maker) in that particular field. This can be conducted in the form of a workshop. For example, CSE and IT students may be introduced to activities that kindle computational thinking, and get them to build simple games. ECE students may be introduced to building simple circuits as an extension of their knowledge in Science, and so on. Students may be asked to build stuff using their knowledge of science.

Induction Programme is totally an activity based programme and therefore there shall be no tests / assessments during this programme.

REFERENCES:

1. Guide to Induction program from AICTE



22EYA01 - PROFESSIONAL COMMUNICATION I (Common to All Branches) L T P C 2 0 2 3

PREREQUISITE: NIL

Course Objective:

- To build essential English skills to address the challenges of communication
- To enhance communication employing LSRW skills

	Outcomes dent will be able to	Cognitive Level	Weightage of COs in End Semester Examination
CO1	Communicate effectively in various work environments.	R	20%
CO2	Involve indiverse discourse forms utilizing LSRW Skills.	U	20%
CO3	Participate actively in communication activities that enhance the creative skill.	U	20%
CO4	Associate with the target audience and contexts using varied types of communication.	Ар	20%
CO5	Convey the ideas distinctly both in verbal and non-verbal communication in work culture.	U	20%

UNIT I -INTRODUCTORY SKILLS

(6+6)

Grammar – Parts of Speech – Verb (Auxiliaries – Primary & Modal, Main Verb) -**Listening** – Listening to Short Conversations or Monologues - Listening to Experiences – Listening to Descriptions- **Speaking** – Introducing Oneself – Exchanging Personal information - Talking about food and culture - **Reading** – Reading for Interrogation – Reading Newspaper, Advertisements and Interpreting - **Writing** - Seeking Permission for Industrial Visit & In-plant Training

UNIT II - LANGUAGE ACUMEN

(6+6)

Grammar – Word Formation – Tenses (Present Tense) – Synonyms & Antonyms - **Listening** – Listeningto Announcements – Listening to Interviews - Listening and Note-taking - **Speaking** – Talking aboutHolidays & Vacations – Narrating Unforgettable Anecdotes - **Reading** – Skimming – Scanning (Short Textsand Longer Passages) – Critical Reading - **Writing** – Instruction – Process Description

UNIT III - COMMUNICATION ROOTERS

(6+6)

Grammar– Cause and Effect – Tenses (Past Tense) – Discourse Markers - **Listening** – Listening to Telephonic Conversations – Listening to Podcasts - **Speaking** – Talking about neoteric Technologies – Eliciting information to fill a form - **Reading** –Book Reading(Motivational) - Practicing Speed Reading (reading newspaper reports & biographies) - **Writing** – Checklist – Circular, Agenda & Minutes of the Meeting

UNIT IV - DISCOURSE FORTE

(6+6)

Grammar – Tenses (Future Tense) –Yes/No & WH type questions – Negatives - **Listening** – Listening to TED/ Ink talks -**Speaking** – Participating in Short Conversations - **Reading** – Reading Comprehension (Multiple Choice / Short / Open Ended Questions) - **Writing** - E-Mail Writing

UNIT V - LINGUISTIC COMPETENCIES

(6+6)

Grammar – Articles – Homophones & Homonyms – Single line Definition – Phrasal Verb - **Listening** – Intensive listening to fill in the gapped text - **Speaking** –Expressing opinions through Situations & Role play - **Reading** – Cloze Texts - **Writing** – Paragraph Writing

LIST OF SKILLS ASSESSED IN THE LABORATORY

- 1. Grammar
- 2. Listening Skills
- 3. Speaking Skills
- 4. Reading Skills
- 5. Writing Skills

TOTAL (L:30 , P:30) = 60 PERIODS

TEXT BOOKS:

1. Shoba K N., Deepa Mary Francis. *English for Engineers and Technologists*. Volume 1, 3rd Edition, Orient BlackSwanPvt.Ltd, Telangana, 2022.

REFERENCES:

- 1. Koneru, Aruna. *English Language Skills*. Tata McGraw Hill Education (India) Private Limited, Chennai, 2006.
- 2. Hewings, M. Advanced English Grammar. Cambridge University Press, Chennai, 2000.
- 3. Jack C Richards, Jonathan Hull and Susan Proctor. *Interchange*. Cambridge University Press, New Delhi, 2015 (Reprint 2021).

WEB REFERENCE:

1. https://youtu.be/f0uqUzEf3A8?si=vyzu5KGlfbu35_IQ

	Mapping of COs with POs / PSOs														
		POs												PSOs	
COs	1	2	3	4	5	6	7	8	9	10	11	12	1	2	
1									2	3					
2									2	3					
3									2	3					
4									2	3					
5									2	3					
CO (W.A)									2	3					



22MYB01-CALCULUS AND LINEAR ALGEBRA (Common to All Branches)				
	L	Т	Р	С
	3	1	0	4

PREREQUISITE: NIL

Course Objective:

- To understand the mathematical concepts of matrices and analytical geometry in real time problems.
- To formulate differential and integral equations to model physical, biological, and engineering systems

	e Outcomes dent will be able to	Cognitive Level	Weightage of COs in End Semester Examination
CO1	Apply the concepts of matrix theory for find solutions to complex problems efficiently.	Ар	20%
CO2	Analyze the geometric configurations and relationships by using Analytical geometry.	An	20%
CO3	Interpret the partial derivatives which involve heat conduction problems modeled by the heat equation.	Ар	20%
CO4	Apply the differential and integral techniques to solve the differential equations and multiple integrals in heat conduction, fluid mechanics and potential theory.	Ар	40%
CO5	Demonstrate the importance of matrix theory, analytical geometry and integral methods using programming tools.		Internal Assessment

UNITI-MATRICES

(9+3)

Characteristic Equation-Eigen values and Eigen vectors of a matrix- Cayley Hamilton Theorem(excluding proof) and its applications-Quadratic Form-Reduction of a Quadratic form to canonical form by orthogonal transformation.

UNITII-ANALYTICAL GEOMETRY OF THREE DIMENSIONS

(9+3)

Equation of plane–Angle between two planes–Equation of straight lines-Coplanar lines–Equation of sphere –Orthogonal spheres.

UNITIII-GEOMETRICAL APPLICATIONS OF DIFFERENTIAL CALCULUS

(9+3)

Curvature–Curvature in Cartesian co-ordinates-Centre and Radius of curvature-Circle of curvature-Evolutes and Involutes.

UNITIV-FUNCTIONS OF SEVERAL VARIABLES

(9+3)

Partial derivatives-Euler's theorem on homogeneous function-Jacobian-Maxima and Minima of functions of Two variables-Constrained Maxima and Minima by Lagrange's multiplier method.

UNITY-MULTIPLE INTEGRALS

(9+3)

Double integration in Cartesian Co-ordinates-Change of order of integration-Area as double integral-Triple Integration in Cartesian Co-ordinates-Volume as triple integrals.

TOTAL(L:45+T:15):60PERIODS

LIST OF PROGRAMS USING MATLAB (Assignment/Online Test):

- 1. Introduction to MATLAB
- 2. Matrix operations-Addition, Multiplication, Transpose and Inverse
- 3. Characteristic equation of a Matrix
- 4. Eigen values and Eigen vectors of Higher order Matrices.
- 5. Curve Tracing
- 6. Determining Maxima and Minima of a function of one variable.
- 7. Determining Maxima and Minima of a function of two variables.
- 8. Evaluating double integrals
- 9. Evaluating triple integrals
- 10. Finding area between two curves.

TEXT BOOKS:

- 1. Grewal, B.S., "Higher Engineering Mathematics", Khanna publications, 42nd Edition, 2012.
- 2. ErwinKreyszig, "Advanced Engineering mathematics", JohnWiley&sons, 9th Edition, 2013.
- 3. Veerarajan, T., "Engineering Mathematics of semester I&II", TataMcGrawHill, 3rd Edition, 2016.

REFERENCES:

- 1. Bali, N.P., Manish Goyal, "A Textbook of Engineering Mathematics-Sem-II", Laxmi Publications, 6th Edition, 2014.
- 2. Kandasamy,P.,Thilagavathy,K.,Gunavathy,K., "Engineering Mathematics for first year",Scand & Co Ltd,9th Revised Edition,2013.
- 3. GlynJames, "Advanced Engineering Mathematics", Wiley India, 7th Edition, 2007.

	Mapping of COs with POs / PSOs													
		POs											PSOs	
COs	1	2	3	4	5	6	7	8	9	10	11	12	1	2
1	3													
2		2												
3		2												
4	3													
5	3				2				3			2		
CO (W.A)	3	2			2				3			2		



22CYB02 - CHEMISTRY FOR ENGINEERS (Common to CIVIL and MECH Branches)				
	L	Т	Р	С
	3	0	0	3

PREREQUISITE: NIL

Course Objective:

- To make the students conversant with water treatment, boiler feed water techniques, energy storage devices and corrosive nature of metals.
- To impart knowledge on the basic principles, preparatory methods of nanomaterials and combustion nature of fuels.

	Course Outcomes The Student will be able to	Cognitive Level	Weightage of COs in End Semester Examination
CO1	Predict the nature, oxidation and reduction potential of an electrode.	An	20%
CO2	Investigate on renewable energy sources like nuclear, solar, wind energy and also on storage devices.	E	20%
CO3	Identify the types of hardness in water and its removal by various water treatment techniques.	Ар	20%
CO4	Explore the type of corrosion and its control measures.	An	20%
CO5	Recommend suitable fuels for engineering processes and applications.	E	20%

UNIT I - ELECTROCHEMISTRY

(9)

Electrode potential - Nernst equation - derivation and problems - reference electrodes - standard hydrogen electrode - calomel electrode - electrochemical series - significance - Types of cell - electrolytic and electrochemical cells - reversible and irreversible cells - potentiometric titrations (redox) - conductometric titrations (acid-base).

UNIT II - ENERGY SOURCES AND STORAGE DEVICES

(9

Nuclear energy - nuclear fission - nuclear fusion - light water nuclear power plants - breeder reactor - solar energy conversion - solar cells - solar water heater - Recent developments in solar cell materials - wind energy - batteries - types of batteries - lead acid storage battery - lithium-ion battery, Electric vehicles - working principles.

UNIT III - WATER TECHNOLOGY AND NANO MATERIALS

(9)

Municipal water treatment - disinfection methods (uv, ozonation, chlorination) - desalination of brackish water - reverse osmosis - boiler troubles (scale, sludge , priming, foaming and caustic embrittlement) - treatment of boiler feed water - internal treatment (carbonate, phosphate and calgon conditioning) - external treatment - demineralization process. Nanomaterials - synthesis (laser ablation, and chemical vapour deposition method) and applications of nanomaterials.

UNIT IV - CORROSION AND ITS CONTROL

(9)

Corrosion - types - chemical corrosion - pilling bedworth rule - electrochemical corrosion - mechanism-galvanic corrosion - differential aeration corrosion - factors influencing corrosion - corrosion control - sacrificial anode and impressed cathodic current methods - corrosion inhibitors - protective coatings - paints - constituents and their functions

UNIT V - FUELS AND COMBUSTION

(9

Fuels: Introduction: Classification of fuels: Coal and coke: Analysis of coal (Proximate) - Carbonization - Manufacture of metallurgical coke (Otto Hoffmann method). Petroleum and Diesel: Manufacture of synthetic petrol (Bergius process) - Knocking - octane number - diesel oil - cetane number: Power alcohol and biodiesel.

Combustion of fuels: Introduction: Calorific value - higher and lower calorific values, Flue gas analysis - ORSAT method. CO2 emission and carbon foot print.

TOTAL (L:45): 45 PERIODS

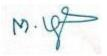
TEXT BOOKS:

- 1. Dr.Ravikrishnan, A,"Engineering Chemistry I & Engineering Chemistry II", Sri Krishna Hitech Publishing chem., Co. Pvt Ltd., 13th Edition, Chennai, 2020.
- 2. S.S. Dara," A Text book of Engineering Chemistry", S.Chand & Co.Ltd. New Delhi, 2019.

REFERENCES:

- 1. P.C.Jain and Monica Jain, "Engineering Chemistry", Vol I &II, DhanpatRai Pub, Co, New Delhi 15th ed., 2018.
- 2. B.Sivasankar, "Engineering Chemistry", Tata McGraw-Hill Pub.Co.Ltd., New Delhi, 2018

	Mapping of COs with POs / PSOs													
		PSC	PSOs											
COs	1	2	3	4	5	6	7	8	9	10	11	12	1	2
1	3								2					
2		2												
3														
4			2				2							
5		2				2						2		
CO (W.A)	3	2	2			2	2		2			2		



22EEC02- BASIC ELECTRICAL ENGINEERING (For MECH Branch only)				
	L	Т	Р	С
	3	0	0	3

PREREQUISITE: NIL

Course Objective:

- To impart knowledge on the concepts of electrical circuit laws, AC and DC machines.
- To Gain information on the basic principles of transformers, electric drives with applications.

	e Outcomes dent will be able to	Cognitive Level	Weightage of COs in End Semester Examination
CO1	Apply the basic electric laws for AC and DC circuits and investigates the behavior of basic electrical machines.		25%
CO2	Illustrate the operation and types of electrical circuits, transformers and machines including the speed control of Electric vehicle and paper mills.	Ар	25%
CO3	Analyze the Characteristics of AC machines and DC machines and predict the selection of electric drives.	An	25%
CO4	Apply the various categories of AC and DC electric circuits, machines and drives for various applications.	Ар	25%
CO5	Achieve as an independent learner in a team to build an authentic application of electrical engineering and make an effective oral presentation.	С	Internal Assessment (Seminar)

UNIT I - ELECTRIC CIRCUITS	(9)					
Introduction to DC circuits-Ohm's Law – Kirchhoff's Laws – Resistive circuits-Series and parallel reduction-Introduction to AC circuits– Alternating current and Voltage-RMS and average values of sinusoidal waveforms-Power-real power, reactive power and Power factor.						
UNIT II - DC MACHINES	(9)					
DC Generator: Construction, Types, Principle of operation, EMF equation, Characteristics Principle of operation, Types, Torque equation, Characteristics and Applications.	s. DC Motor:					
UNIT III - AC MACHINES	(9)					
Single phase induction motor: Construction, Types, working principle- Three phase induction, Types, Torque – Slip Characteristics- Synchronous motor: Construction, working						
UNIT IV - TRANSFORMERS	(9)					
Construction, Types, Principle of operation, EMF Equation and applications.						
UNIT V -ELECTRICAL DRIVES AND ITS APPLICATIONS	(9)					

Introduction - Selection of electric drive - types of DC and AC drives, Case study: Speed control in Electric

vehicle and paper mills.

TOTAL (L:45): 45 PERIODS

TEXT BOOK:

- 1. D P Kothari and I.J Nagarath, "Basic Electrical Engineering", McGraw Hill Education (India) Private Limited, 4th Edition, 2019.
- 2. Dubey G.K., "Fundamentals of Electrical Drives", Narosa Publishing House, New Delhi, 2nd edition, Reprint 2020

REFERENCES:

- 1. Mittle and V. N. Mittle, "Basic Electrical Engineering", Tata McGraw Hill Edition, New Delhi, 2005
- 2. Krishnan R, Electric Motor Drives: Modeling, Analysis and Controlll, Pearson India, 2015

	Mapping of COs with POs / PSOs														
COs	POs													PSOs	
COS	1	2	3	4	5	6	7	8	9	10	11	12	1	2	
1	3												2		
2	3												2		
3		3											2		
4	3												2		
5	3 3 3										3				
CO (W.A)	3	3							3	3	3	3	2		



22MEC02 - ENGINEERING GRAPHICS AND DRAFTING L T P C 3 0 2 4

PREREQUISITE: Nil

- To Create the projection of points, lines and planes
- To Develop the projection of Solid

Course Objective:

- To Solve problems in sectioning of solids and developing the surfaces
- To Apply the concepts of orthographic and isometric
- To Draw engineering drawing by Modeling software with dimensions

	Course Outcomes The Student will be able to	Cognitive Level	Weightage of COs in End Semester Examination
CO1	Apply the knowledge of engineering drawing standards to drawn 2D Engineering drawings with drafting software	Ар	40%
CO2	Apply the knowledge of engineering drawing standards to solve the given 2D problem using first angle of projection with drafting software	Ар	20%
CO3	Apply the knowledge of engineering drawing standards solve the 3D problem using first angle of projection with drafting software	Ар	20%
CO4	Analyze the given problem to create 3D drawing with drafting software	An	20%
CO5	Engage independent study as a member of team and make effective oral presentation on engineering graphics	U	Internal Assessment

CONCEPTS AND CONVENTIONS (Not for Examination)

Importance of graphics in engineering applications - use of drafting instruments - BIS conventions and specifications - size, layout and folding of drawing sheets - lettering and dimensioning - scales.

UNIT I- PROJECTION OF POINTS AND LINES

(9

Principal planes - first angle projection - projection of points - projection of straight lines (only first angle projections) inclined to both the principal planes - determination of true lengths and true inclinations by rotating line method.

UNIT II - FIRST ANGLE PROJECTION OF PLANE

(9)

Projection of planes (polygonal and circular surfaces) inclined to both the principal planes by rotating object method.

UNIT III - PROJECTION OF SOLIDS

(9)

Projection of simple solids like prisms, pyramids, cylinder and cone when the axis is inclined to anyone of the principal plane and Parallel to another by rotating object method.

UNIT IV - DEVELOPMENT OF SURFACES

(9)

Development of lateral surfaces of simple and sectioned solids - prisms, pyramids cylinder and cone.

UNIT V - ISOMETRIC AND ORTHOGRAPHIC PROJECTIONS

(9)

Principles of isometric projection - isometric scale - isometric projections of lines, plane figures, simple solids and truncated solids - prisms, pyramids, cylinders, cones – free hand sketching of orthographic views from isometric views of objects.

LIST OF THE EXPERIMENTS

- 1. Computer aided drafting of front and top views of the given isometric view.
- 2. Computer aided drafting of front and top views of cylinder and cone.
- 3. Computer aided drafting of sectional views of prism and pyramid.
- 4. Draw the isomeric projection from given front and top views of the solid model.
- 5. 3D modeling of prism and pyramid
- 6. 3D modeling of spur gear.

TOTAL (L:45+P30): 75 PERIODS

TEXT BOOKS:

- 1. K. Venugopal and V. Prabhu Raja, "Engineering Graphics", New Age International (P) Limited, 2022.
- 2. N.S Parthasarathy and Vela Murali, "Engineering Drawing", Oxford University Press, 2015.

REFERENCES:

- 1. N.D.Bhatt and V.M.Panchal, "Engineering Drawing", Charotar Publishing House, 53rd Edition, 2014.
- 2. K.R.Gopalakrishna., "Computer Aided Engineering Drawing" (Vol I and II combined) Subhas Stores, Bangalore, 2017.
- 3. K. V.Natarajan, "A text book of Engineering Graphics", Dhanalakshmi Publishers, Chennai, 2018.
- 4. Luzzader, Warren.J., and Duff, John M, "Fundamentals of Engineering Drawing with an introduction to Interactive Computer Graphics for Design and Production", Eastern Economy Edition, Prentice Hall of India Pvt Ltd, New Delhi, 2005.
- 5. M.B.Shah and B.C.Rana, "Engineering Drawing", Pearson, 2nd Edition, 2009.

	Mapping of COs with POs / PSOs													
POs											PS	Os		
COs	1	2	3	4	5	6	7	8	9	10	11	12	1	2
1	3			3									3	2
2	3			3									3	2
3	3			3									3	2
4	3			3									3	2
5	3			3					2				3	2
CO (W.A)	3			3					2				3	2



22GEP01 - ENGINEERING PRACTICES LABORATORY								
(Common to AGRI, BME, CHEM, CIVIL, ECE, EEE and MECH Branches)								
	L	Т	Р	С				
	0	0	4	2				

PREREQUISITE: NIL

Course Objective:

- To provide hands on training on various basic engineering practices in civil engineering
- To provide hands on training on welding in mechanical engineering
- To provide hands on training on various basic engineering practices in mechanical engineering
- To understand the basic working principle of electric components
- To understand the basic working principle of electronic components

The Stu	Course Outcomes dent will be able to	Cognitive Level
CO1	Design new layouts of civil work for residential and industrial buildings.	Ар
CO2	Apply the concepts of welding in repairing works and making various components	Ар
CO3	Design new components using machining processes in real life and industries	Ар
CO4	Apply the skills of basic electrical engineering for wiring in different areas and Measure various electrical quantities	Ар
CO5	Apply electronic principles to measure various parameters of a signal.	Ар

GROUP-A (MECHANICAL AND CIVIL ENGINEERING)						
I - CIVIL ENGINEERING PRACTICE	(15)					
Ruildings:						

Buildings:

a. Study of plumbing and carpentry components of residential and industrial buildings, Safety aspects

Plumbing:

- a. Study of tools and operations
- b. Hands-on-exercise: External thread cutting and joining of pipes

Carpentry:

- a. Study of tools and operations
- b. Hands-on-exercise: "L" joint and "T" joint

II - MECHANICAL ENGINEERING PRACTICE

(15)

Welding:

- a. Study of arc welding, gas welding tools and equipments
- b. Arc welding- Butt joints, Lap joints and Tee joints
- c. Practicing gas welding

Basic Machining:

- a. Study of lathe and drilling machine
- b. Facing and turning
- c. Drilling and Tapping

Sheet Metal Work:

- a. Study of tools and operations
- b. Rectangular tray
- c. Cone

GROUP - B (ELECTRICAL AND ELECTRONICS)

I - ELECTRICAL ENGINEERING PRACTICE

(15)

- a. Residential house wiring using Switches ,fuse, indicator, lamp
- b. Fluorescent lamp wiring
- c. Stair Case Wiring
- d. Measurement of electrical quantities Voltage, current ,power in R Circuit
- e. Study of Electrical apparatus-Iron box & water heater
- f. Study of Electrical Measuring instruments- Megger

II - ELECTRONICS ENGINEERING PRACTICE

(15)

- a. Study of Electronic components and various use of multi meter.
- b. Measurement of AC signal parameter (peak-peak, RMS period, frequency) using CRO.
- c. Study of logic gates AND, OR, XOR and NOT.
- d. Study of Clock Signal.
- e. Soldering practice -Components Devices and Circuits Using general purpose PCB.
- f. Study of Half Wave Rectifier (HWR) and Full Wave Rectifier (FWR).
- g. Study of Telephone, FM Radio and Cell Phone.

TOTAL (P: 60) = 60 PERIODS

	Mapping of COs with POs / PSOs													
POs											PS	Os		
COs	1	2	3	4	5	6	7	8	9	10	11	12	1	2
1	3													
2		3												
3			2											
4	3												1	
5	3												1	
CO (W.A)	3	3	2										1	



22CYP01 CHEMISTRY LABORATORY (Common to AGRI, BME, CHEM, CIVIL, ECE, EEE and MECH Branches) L T P C 0 0 2 1

PREREQUISITE: NIL

Course Objective:

- To determine the copper in brass in the given solution and explain the origin of hardness, alkalinity, chloride and dissolved oxygen in water.
- To perform a potentiometric, conductometric titration and pH of an acidic solution of known Normality.

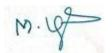
	Course Outcomes The Student will be able to	Cognitive Level
CO1	Predict the various water quality parameters by volumetric analysis.	An
CO2	Evaluate the amount of copper in the given solution by titration method.	E
CO3	Analyze the conductance and emf of the different solutions.	An
CO4	Analyze and gain experimental skill about potential of hydrogen ion.	An
CO5	Examine the pH of various acidic, basic and neutral solutions.	An

LIST OF EXPERIMENTS:

- 1. Determination of total, temporary & permanent hardness of water by EDTA method.
- 2. Determination of alkalinity in water sample.
- 3. Determination of chloride content of water sample by Argentometric method.
- 4. Determination of DO content of water sample by Winkler's method.
- 5. Estimation of copper in brass by EDTA.
- 6. Conductometric titration of strong acid vs strong base.
- 7. Estimation of iron content of the given solution using potentiometer.
- 8. Determination of strength of given hydrochloric acid using pH meter.

Total (30 P) = 30 periods

	Mapping of COs with POs / PSOs													
						PC	Os						PS	Os
COs	1	2	3	4	5	6	7	8	9	10	11	12	1	2
1					3									
2							2							
3							2							
4					3									
5							2							
CO (W.A)					3		2							



* Ratified by Eleventh Academic Council

22MAN02 - SOFT/ANALYTICAL SKILLS - I (Common to All Branches)				
	L	Т	Р	С
	1	0	2	0
DDEDECT LISTE - MIL				

Course Objective:

• To understand the basic concepts of grammar and apply them in a structured Manner

• To solve mathematical problems and thereby reducing the time taken for performing job functions

	e Outcomes dent will be able to	Cognitive Level	Weightage of Continuous Assessment Test
CO1	Recognize and apply fundamental grammatical rules in both written and spoken contexts.	U	40%
CO2	Solve real-time problems for performing job functions easily.	Ар	30%
CO3	Enhance their aptitude round clearing ability in interview process.	An	30%

UNIT I – VERBAL ABILITY	(5+10)
Tenses - One Word Substitution- Articles - Preposition - Conjunction	1
UNIT II - BASIC APTITUDE	(5+10)
Percentage - Ratio and Proportion - Blood Relations - Analogy	·
UNIT III - LOGICAL REASONING	(5+10)
Probability - Profit and Loss - Syllogism - Statement Assumptions.	

REFERENCES:

- 1. Murphy, Raymond. English Grammar in Use. Fourth Edition, Cambridge University, 2012.
- 2. Dr. R.S. Aggarwal. A Modern Approach to Verbal & Non-Verbal Reasoning. S Chand and Company Limited, New Delhi, 2014.
- 3. Aggarwal, Ashish. Quick Arithmetic. S Chand and Company Limited, New Delhi, 2014.

	Mapping of COs with POs / PSOs														
		POs											PS	PSOs	
COs	1	2	3	4	5	6	7	8	9	10	11	12	1	2	
1									2	3					
2		2		2											
3		2		2											
CO (W.A)		1		1					1	1					



TOTAL (L:45) = 45 PERIODS

22MAN03 - YOGA - I (For Common To All Branches) L T P C 0 0 1 0

PREREQUISITE: NIL

Course Objective:

- To make students in understanding the importance of yoga in shaping mental and physical wellness.
- To provide awareness about the significance of leading a peaceful life by following yoga exercises and principles.
- To develop mental wellbeing through meditation and breathing exercises.
- To strengthen the body through physical exercises.
- To inculcate the knowledge about different types of Asanas and their benefits

	e Outcomes ident will be able to	Cognitive Level	Weightage of COs in End Semester Examination
CO1	Understand the importance of yoga for physical and mental goodness.	U	
CO2	Perform the yoga exercises for hand, leg, eye and sun salutation etc.	Ар	
CO3	Learn and practice meditation techniques for keeping good mental health	Ар	Internal Assessment
CO4	Develop their body by performing yoga exercises.	Ар	
CO5	Demonstrate different types of yoga Asanas for improving their personal fitness.	Ар	

UNIT I – INTRODUCTION TO YOGA

(3)

Meaning and Importance of Yoga - Elements of Yoga - Introduction - Asanas, Pranayama, Meditation and Yogic Kriyas - Yoga for concentration & related Asanas (Sukhasana; Tadasana; Padmasana and Shashankasana) - Relaxation Techniques for improving concentration - Yog-nidra.

UNIT II - YOGA AND LIFE STYLE

(3)

Asanas as Preventive measures – Hypertension: Tadasana, Vajrasana, Pavan Muktasana, Ardha Chakrasana, Bhujangasana, Sharasana – Obesity: Procedure, Beneits and contraindications for Vajrasana, Hastasana, Trikonasana, Ardh Matsyendrasana – Back Pain: Tadasana, Ardh Matsyendrasana, Vakrasana, Shalabhasana, Bhujangasana – Diabetes: Procedure, Benefits and contraindications for Bhujangasana, Paschimottasana, Pavan Muktasana, Ardh Matsyendrasana – Asthema: Procedure, Benfits and contraindications for Sukhasana, Chakrasana, Gomukhasana, Parvatasana, Bhujangasana, Paschimottasana, Matsyasana.

UNIT III - MIND EXERCISES

(3)

Naadi sudhi – Thanduvada sudhi – Breathing meditation – Silent meditation – Relax meditation.

UNIT IV - PHYSICAL EXERCISES (PART- I)

(3)

Hand Exercises – Leg Exercises – Eye Exercises – Sun Salutation.

UNIT V - ASANAS (PART-I)

(3)

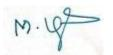
Asanas – Tadasana – Yegapadhasana – Chakrasana – Udkaddasana – Thirikosana – Thandasana – Paschimottanasana.

TOTAL (P:15) : 15 PERIODS

TEXT BOOKS/REFERENCES:

1. Light On Yoga by B.K.S. Iyengar.

	Mapping of COs with POs / PSOs														
		POs													
COs	1 2 3 4 5 6 7 8 9 10 11 12												1	2	
1								3	2			3			
2								3	2			3			
3								3	2			3			
4								3	2			3			
5								3	2			3			
CO (W.A)								3	2			3			



*Ratified by Eleventh Academic Council

22EYA02- PROFESSIONAL COMMUNICATION- II (Common to All Branches) L T P C 2 0 2 3

PREREQUISITE: 22EYA01

Course Objective:

- To enhance the students with necessary English language skills
- To enable students to communicate effectively in an academic setting

	e Outcomes dent will be able to	Cognitive Level	Weightage of COs in End Semester Examination
CO1	Frame sentences both in written and spoken forms with accuracy and fluency.	R	20%
CO2	Use linguistic structures to read and understand well- structured texts encountered in academic or social contexts.	U	20%
CO3	Gain essential competency to express one's thoughts orally and in writing in a meaningful way.	U	20%
CO4	Attain and enhance competence in the four modes of literacy: Listening, Speaking, Reading and Writing.	Ар	20%
CO5	Perform various tasks, such as role plays, debates, group discussions apart from the use of correct spelling and punctuation.	U	20%

UNIT I - LANGUAGE RUDIMENTS

(6+6)

Grammar – Active and Passive Voice – Impersonal Passive Voice – Numerical Expressions - Listening – Listening for Specific Information and Match / Choose / Fill in the texts - Speaking – Describing a Person - Making Plans -Reading – Intensive Reading - Writing – Job Application with Resume

UNIT II - RHETORIC ENHANCERS

(6+6)

Grammar – Reported Speech – Infinitive and Gerund - Listening – Listening to Iconic Speeches and making notes - Listening news / documentaries - Speaking – Talking over Phone – Narrating Incidents - Reading – Extensive Reading (Motivational Books) - Writing – Recommendation

UNIT III - TECHNICAL CORRESPONDENCE

(6+6)

Grammar – If Conditionals – Blended Words - Listening – Listening to business conversation on audio and video of Short Films, News, Biographies - Speaking – Synchronous communication and Asynchronous communication - Opportunities and threats in using digital platform- Reading - Finding key information in a given text - Writing –Netiquettes- Inviting Dignitaries - Accepting & Declining Invitation

UNIT IV - CORPORATE COMMUNICATION

(6+6)

Grammar – Concord – Compound Words - Listening – Listening to Roles and Responsibilities in Corporate - Listening to technical videos - Speaking – Introduction to Technical Presentation - Story Telling - Reading – Reading and Understanding Technical Articles - Writing – Report Writing (Accident, Survey and feasibility)

UNIT V - LANGUAGE BOOSTERS

(6+6)

Grammar - Idiomatic Expressions – Relative Clauses – Confusable words - Listening – Listening to different kinds of Interviews - Listening to Group Discussion - Speaking – Group Discussion - Reading – Reading and Interpreting Visual Materials - Writing – Analytical Paragraph Writing

LIST OF SKILLS ASSESSED IN THE LABORATORY

- 1. Grammar
- 2. Listening Skills
- 3. Speaking Skills
- 4. Reading Skills
- 5. Writing Skills

TOTAL (L:30 , P:30) = 60 PERIODS

TEXT BOOKS:

1. Sudharshana, N.P and Saveetha.C. *English for Technical Communication*. Cambridge University Press, New Delhi, 2016 (Reprint 2017).

REFERENCES:

- 1. Rizvi, M Ashraf. *Effective Technical Communication*. Second Edition, McGraw Hill Education India PvtLtd, 2017.
- 2. Rodney Huddleston, Geoffrey K. Pullum and Brett Reynolds. *A Student's Introduction to English Grammar.* Second Edition, Cambridge University Press, New Delhi, 2022.

WEB REFERENCE:

1. http://youtu.be/URtdGiutVew

	Mapping of COs with POs / PSOs													
						PSOs								
COs	1	2	3	4	5	6	7	8	9	10	11	12	1	2
1									2	3				
2									2	3				
3									2	3				
4									2	3				
5									2	3				
CO (W.A)									2	3				



22MYB02 – PARTIAL DIFFERENTIAL EQUATIONS AND TRANSFORM TECHNIQUES (Common to AGRI,CIVIL,CHEMICAL, MECH Branches)

L	Т	Р	С
3	1	0	4

PREREQUISITE: NIL

Course Objective:

- To make the conversant with concepts of Laplace transforms, Fourier series, Fourier Transforms to represent periodical physical problems in engineering analysis.
- To provide adequate knowledge in partial differential equation and to analyze the boundary value problems.

	Course Outcomes The Student will be able to	Cognitive Level	Weightage of COs in End Semester Examination
CO1	Apply the various techniques of Fourier series to obtain solution for different functions.	Ар	20%
CO2	Interpret the methods of partial differential equations in fluid mechanics and water resource management.	Ар	20%
CO3	Solve the initial and boundary value problems by using Fourier series.	Ар	20%
CO4	Analyze the concepts of Transform Techniques to solve the problems in stability analysis, Structural Analysis, control system design and analysis.	An	40%
CO5	Demonstrate the importance of Transform Techniques and partial differential equations in engineering using modern tools.	Ар	Internal Assessment

UNIT I - FOURIER SERIES

(9+3)

Dirichlet's condition – Fourier series: Half range sine series – Half range cosine series – Parseval's identity for half range series – Root mean square value of a function – Harmonic analysis.

UNIT II -PARTIAL DIFFERENTIAL EQUATIONS

(9+3)

Formulation of partial differential equations by eliminating arbitrary constants and functions – Solution of standard types first order partial differential equations of the type f(p,q)=0, Clairaut's form – Lagrange's linear equations –Linear partial differential equation of second and higher order with constant coefficient of homogeneous types.

UNIT III - APPLICATIONS OF PARTIAL DIFFERENTIAL EQUATIONS

(9+3)

Classification of second order quasi linear partial differential equations – Solution of one dimensional wave equation (Zero and non-zero velocity) – One dimensional heat equation (Temperature reduced to zero and non zero boundary conditions) – Steady state solution of two dimensional heat equation(Finite and infinite plate).

UNIT IV --FOURIER TRANSFORM

(9+3)

Fourier integral theorem(Statement only) – Fourier transform pair - Sine and Cosine transforms Properties - Transforms of simple functions – Convolution theorem – Parseval's identity(Excluding proof).

UNIT V -LAPLACE TRANSFORM

(9+3)

Condition for existence - Transforms of Elementary functions -Basic Properties- First & Second Shifting Theorems(Statement only) - Initial and Final value Theorems. Inverse Laplace transforms -Convolution theorem (Excluding proof)- Solution of linear second order ordinary differential equations with constant coefficients using Laplace transform.

TOTAL (L:45+T:15) : 60 PERIODS

TEXT BOOKS:

- 1. Veerarajan.T, "Engineering Mathematics (for semester III), 3rd ed., Tata McGraw Hill, New Delhi.
- 2. Kandasamy.P, Thilagavathy.K, and Gunavathy.K., "Engineering Mathematics; Volume III", S.Chand&Coltd., 2008.
- 2. GrewalB.S,"Higher Engineering Mathematics", 42nd ed., Khanna publishers, New Delhi, 2012.

- 1. Goyal Manish and Bali.N.P," A Text book of Engineering mathematics", 6th ed.,Laxmi Publication (P) Ltd,New Delhi, 2012.
- 2. Kreyszig, Erwin,"Advanced Engineering Mathematics", 9th ed., Wiley Publications, New Delhi, 2006. Singaravelu.A,"Transforms and Partial Differential Equations", Reprint Edition 2013, Meenakshi Publications, Tamilnadu.

	Mapping of COs with POs / PSOs														
			PSOs												
COs	1	2	3	4	5	6	7	8	9	10	11	12	1	2	
1		2													
2	3														
3	3														
4	3														
5	3				2				3			3			
CO (W.A)	3	2			2				3			3			



22PYB04 - PHYSICS FOR MECHANICAL ENGINEERING (Mechanical Engineering) L T P C 3 0 0 3

PREREQUISITE: Nil

Course Objective:

- To update the knowledge about the properties of matter and elements of thermodynamics.
- To identify knowledge in the field of electromagnetic theory and optics & laser.

	Course Outcomes The student will be able to	Cognitive Level	Weightage of COs in End Semester Examination
CO1	Correlate the stress and strain ratio to apply the elasticity for spring materials.	An	20%
CO2	Discriminate the thermal conductivity of the medium to employing in instrument applications.	An	20%
CO3	Manipulate the thermodynamic principles for heat engines.	Ар	20%
CO4	Illustrate concept of electromagnetic theory to design electromagnetic coil.	Ар	20%
CO5	Appraise the advantages and limitations of laser technology in industrial applications.	Ev	20%

UNIT I-PROPERTIES OF MATTER

(9)

Elasticity – Hooke's law Stress-strain diagram and its uses - factors affecting elastic modulus and tensile strength – torsional stress and deformations – twisting couple - torsion pendulum: theory and experiment - bending of beams - bending moment – cantilever: theory and experiment – uniform and non-uniform bending: theory and experiment - l-shaped girders - stress due to bending in beams.

UNIT II -THERMAL PHYSICS

(9

Mode of heat transfer-thermal conductivity - Newton's law of cooling - thermal conduction through compound media (bodies in series and parallel) - thermal conductivity of a good conductor - Forbe's method-thermal conductivity of bad conductor - Lee's disc - radial flow of heat-expression for thermal conductivity of rubber - experimental determination - practical applications of conduction.

UNIT III - ELEMENTS OF THERMODYNAMICS

(9)

Concept of temperature – Heat - Thermodynamics - work – Heat in Thermodynamics – Comparison of heat and work – internal energy - first law of thermodynamics – applications of first law - second law of thermodynamics – the Carnot engine – heat engine – heat pump refrigerator -Third law of thermodynamics.

UNIT IV -ELECTRO MAGNETIC THEORY

(9)

Force on a moving Charge - Force on a differential Current Element - Force & Torque Magnetization & Permeability - Magnetic Boundary Conditions -Inductance & Mutual Inductance - Time Varying Fields: Faraday's Law - Displacement Current - Maxwell's Equation.

UNIT V - OPTICS AND LASERS

(9)

Interference: Air wedge – theory – uses – testing of flat surfaces – determination of thickness of a thin wire – Introduction of laser - Properties of laser beams: mono - chromaticity, coherence, directionality and Intensity - Einstein's A and B coefficients derivation - Resonant cavity - Types of lasers – solid state laser (Neodymium) – Gas laser (CO₂) – Materials processing – Laser Cutting – Drilling – Welding – Soldering – Industrial Applications.

TOTAL(L:45) = 45 PERIODS

TEXT BOOKS:

- D.Kleppner and R.Kolenkow. An Introduction to Mechanics. McGraw Hill Education (Indian Edition), 2019.
- 2. E.M.Purcell and D.J.Morin, Electricity and Magnetism, Cambridge Univ. Press, 2017.
- 3. A. Marikani, "Materials Science", PHI Learning Private Limited, Eastern Economy Edition, 2019.

REFERENCES:

- 1. Dattuprasad and Ramanlal Joshi, "Engineering Physics" Tata McGraw hill education, 2016.
- 2. Subrahmanyam N, Brijlal, "A Text Book of Optics" S.Chand& Co. Ltd, New Delhi, 2017.
- 3. M.N.Avathanalu, P.G.Kshirsagar "A text book of engineering physics" S.Chand&company Ltd, 2015.

WEB LINKS:

- 1. https://bayanbox.ir/view/7764531208313247331/Kleppner-D.-Kolenkow-R.J.-Introduction-to-Mechanics-2014.pdf.
- 2. https://physicaeducator.files.wordpress.com/2017/11/electricity and magnetism-by-purcell-3ed-ed.pdf.
- 3. https://rajeshvcet.home.blog/regulation-2021/ph3151-engineering-physics-study-materials/
- 4. https://zenodo.org/record/243407#.ZEgPZXZBzIU
- 5. https://farside.ph.utexas.edu/teaching/qmech/qmech.pdf.
- 6. https://web.pdx.edu/~pmoeck/phy381/workbook%20nanoscience.pdf.

	Mapping of COs with POs / PSOs														
COs	POs													PSOs	
COS	1	2	3	4	5	6	7	8	9	10	11	12	1	2	
1	3	2	-	-	-	-	-	-	-	-	-	-	-	-	
2	3	-	2	-	-	-	2	-	-	-	-	-	-	-	
3	3	-	-	-	-	-	-	-	-	-	-	-	3	-	
4	3	-	3	-	-	-	-	-	-	-	-	-	-	-	
5	3	3 2 2 2											-		
CO (WA)	3	2	3	0	0	2	2	0	0	0	0	2	3	0	



22CSC01 - PROBLEM SOLVING AND C PROGRAMMING (Common to All Branches) $\overline{\mathbf{C}}$ L 3 3 **PREREQUISITE: NIL** To equip students with the essential skills and knowledge to solve **Course Objectives:** computational problems using the C programming language. Course Outcomes Cognitive Weightage of COs in End Level Semester Examination The student will be able to Apply basic syntax and semantics of C CO₁ 20% Ap language to write clear and structured code. Make use of both conditional statements and CO₂ iterative control structures for developing Ap 20% applications. Apply knowledge of arrays and strings to solve CO3 Αp 20% computational problems. Identify modular solutions that integrate CO4 problem-solving techniques to solve complex An 20% computational problems.

UNIT I -PROBLEM SOLVING AND C PROGRAMMING BASICS

(9

20%

General Problem Solving: Algorithms, Flowcharts and Pseudo-codes, implementation of algorithms **Basics of C Programming**: Introduction to C - Structure of C program - Programming Rules - Compilation - Errors - C Declarations: Tokens - keywords - identifiers - constants - data types - variable declaration and initialization - type conversion - constant and volatile variables - operators and expressions.

using

An

UNIT II - DECISION CONTROL STATEMENTS

Analyze the performance implications

pointers and to manage file operations

(9)

Managing Input and Output operations, Decision Control Statements: Decision control statements, Selection/conditional branching Statements: if, if-else, nested if statements. Basic loop Structures/Iterative statements: while loop, for loop, selecting appropriate loop. Nested loops break and continue statements.

UNIT III - ARRAYS AND STRINGS

(9)

Introduction to Array - Definition - Array initialization - Characteristics - One Dimensional Array - Array operations - Two dimensional arrays - Strings and String handling functions.

UNIT IV - FUNCTIONS

(9

Functions: Basics - definition - Elements of User defined Functions - return statement, Function types, Parameter Passing Techniques, Function returning more values - Passing Array to Functions - Recursion - Storage classes.

UNIT V - POINTERS AND FILE MANAGEMENT

(9)

Pointer concepts - Pointers & Arrays, Structure concepts - Defining, Declaring, Accessing Member Variables, Structure within Structure - Union - File Management in C- Dynamic Memory Allocation

TOTAL (L:45) :45 PERIODS

CO₅

efficiently.

TEXT BOOKS:

- 1. Ashok N. Kamthane, "Programming in C", 2nd Edition, Pearson Education, 2013.
- 2. Sumitabha Das, "Computer Fundamentals and C Programming", 1st Edition, McGraw Hill, 2018.

- 1. R. G. Dromey, "How to Solve it by Computer", Pearson Education India; 1st Edition, ISBN10: 8131705625, ISBN-13: 978-8131705629
- 2. Maureen Spankle, "Problem Solving and Programming Concepts", Pearson; 9th Edition, India, ISBN-10: 9780132492645, ISBN-13: 978- 0132492645
- 3. Yashavant Kanetkar, "Let us C", 16th Edition, BPB Publications, 2018.
- 4. ReemaThareja., "Programming in C", 2nd Edition, Oxford University Press, New Delhi, 2018.
- 5. Balagurusamy E., "Programming in ANSI C", 7th Edition, Mc Graw Hill Education, 2017.

	Mapping of COs with POs / PSOs													
COs		POs												
COs	1	2	3	4	5	6	7	8	9	10	11	12	1	2
1	3												3	
2	3												3	
3	3											3	3	
4		3										3	3	
5		3											3	2
CO (W.A)	3	3										3	3	2



22ECC03- BASICS OF ELECTRONICS AND INSTRUMENTATION ENGINEERING (For MECH Branch only)

L	Т	Р	С
3	0	0	3

PREREQUISITE: NIL

Course Objective:

- To understand the basic electric laws and basic of electronics.
- To impart knowledge on the principles of working of semi-conductor circuits, its characteristics and fundamentals of digital electronics.
- To expound the working principles of measuring and indicating instruments.

	Course Outcomes The Student will be able to	Cognitive Level	Weightage of COs in End Semester Examination
CO1	Apply the knowledge of theorems/laws to analyze the simple circuits.	Ар	20%
CO2	Apply the basic laws and theorems to analyze the characteristics and operating principles of Semiconductor devices.	Ар	20%
CO3	Apply the fundamental knowledge of Mathematics in digital electronics to define characteristics of logic families and calculate their parameters.	Ар	20%
CO4	Identify the various parameters that are measurable in electronic instrumentation.	Ар	20%
CO5	Analyze the various parameters to employ appropriate instruments to measure given sets of parameters.	Ар	20%

UNIT I - BASICS OF ELECTRONICS

(9)

Ohm's law - Kirchhoff's law - Power: real, reactive and apparent - Power factor - Electrical circuit elements(R, L, C) series and parallel circuits - Voltage and current sources - Representation of sinusoidal waveforms- Peak and RMS values- semiconductors-intrinsic, extrinsic, energy band diagram.

UNIT II - SEMICONDUCOR CIRCUITS

(9)

PN junction Diode - forward bias, reverse bias, drift and diffusion current - Rectifier: Half wave, full wave and bridge rectifier - Transistor: PNP, NPN transistor – Operational amplifier: inverting and non-inverting amplifier.

UNIT III - DIGITAL ELECTRONICS

(9)

Number system: binary, octal, decimal and hexadecimal – Boolean algebra theorems – Logic gates - Flip-flops and types (diagram and truth table) – register and counter (types).

UNIT IV - MEASURING INSTRUMENTS

(9)

Sensors: static and dynamic characteristics – Transducer – Piezo electric, resistive, inductive, capacitive, thermo electric, photo electric and LVDT.

UNIT V - INDICATING INSTRUMENTS

(9)

Types of indicating instruments: moving coil and moving iron - Error analysis: electrical, mechanical, thermal, optical, biological and chemical classification of errors – Oscilloscopes - Multimeters and Voltmeters.

TOTAL (L:45): 45 PERIODS

TEXT BOOKS:

- 1. S.Salivahanan, N.Suresh kumar and A.Vallavanraj, "Electronic Devices and Circuits", Tata McGraw Hill, 3rd Edition(2013).
- 2. Morris Mano M and Michael D.Clletti, "Digital Design", IV Edition, Pearson Education, 2008
- 3. Patranabis.D, "Sensor and Transducer", Prentice Hall of India(Pvt)Ltd., 2013.
- 4. R.Muthusubramanian, S.Salivahanan, "Basic Electrical and Electronics Engineering", Tata McGraw Hill, Nineteenth reprint (2015).

- 1. J.B.Gupta, "Electronic Devices and Circuits", S.K.Kataria and Sons, 2009.
- 2. D.P.Leach, A.P.Malvino, "Digital Principles and Applications", TMH, 2010

	Mapping of COs with POs / PSOs														
COs		POs													
COs	1	2	3	4	5	6	7	8	9	10	11	12	1	2	
1	3														
2	3														
3	3														
4	3														
5		3													
CO (W.A	3	3													



22MEC03 ENGINEERING MECHANICS (Mechanical Engineering Branch only)				
	L	Т	Р	С
	2	1	0	3

PREREQUISITE:

Course Objective:

- To acquire knowledge on the behaviour of a particle under the action of forces To analyze the behaviour of the rigid body under the action of forces
- To gain knowledge related to friction and simple contact friction
- To introduce the geometric properties of the different surfaces.
- To acquire knowledge work, energy and momentum related to dynamics of particles

	Course Outcomes The Student will be able to	Cognitive Level	Weightage of COs in End Semester Examination
CO1	Apply principles of units, laws of mechanics to solve problems in particles and rigid bodies.	Ар	20%
CO2	Analyze the statics of rigid bodies in two dimensions and reaction forces of various supports.	An	20%
CO3	Analyze centroid, center of gravity, moment of inertia using theorems of Pappus and Guldinus, parallel and perpendicular axis theorem.	An	20%
CO4	Evaluate frictional forces, limiting friction, Coulomb's law, and various frictional scenarios such as sliding, ladder, and belt friction.	E	20%
CO5	Evaluate kinematic and kinetic principles, displacement, velocity, acceleration, Newton's laws, and the impact of elastic bodies.	E	20%

UNIT I - STATICS OF PARTICLE

(6+3)

Units and dimensions - fundamental principles - laws of mechanics, lami's theorem, parallelogram and triangular law of forces, principle of transmissibility – system forces - statics of particles in two dimensions - resultant force - coplanar concurrent forces - Free body diagram - equilibrium of particles in two dimensions.

UNIT II - STATICS OF RIGID BODY

(6+3)

Statics of rigid body in two dimensions - rigid body - moment of a force about a point - varignon's theorem - resultant force for coplanar parallel and nonconcurrent forces - moments and couples - equilibrium of rigid bodies in two dimensions - requirements of stable equilibrium - types of supports and their reactions.

UNIT III - FRICTION

(6+3

Frictional force – limiting friction - angle of repose - coulomb's law of dry friction - cone of friction - problems involving the equilibrium analysis of simple systems with sliding friction - simple contact friction - ladder friction - belt friction.

UNIT IV - PROPERTIES OF SECTIONS

(6+3)

Centroid – centre of gravity- Theorems of Pappus and Guldinus – moment of inertia of plane areas - transfer theorems - parallel axis and perpendicular axis theorem- radius of gyration- product of inertia - polar moment of inertia - principal axes and principal moment of inertia of plane areas.

UNIT V - DYNAMICS OF PARTICLES

(6+3)

Kinematics - Displacements, velocity and acceleration, their relationship -rectilinear motion - curvilinear motion - projectile motion.

Kinetics - Newton's law - D'Alembert's principle - impact of elastic bodies.

TOTAL (L:30+T:15): 45 PERIODS

TEXT BOOKS:

1. Ferdinand P. Beer and E. Russell Johnson, "Vector Mechanics for Engineers: Statics and Dynamics", 12th ed., Tata McGraw Hill International Edition, 2019

- 1. Irving H. Shames, "Engineering Mechanics: Statics and Dynamics", Prentice Hall of India Private limited, 2006
- 2. Russell C Hibbeler, "Engineering Mechanics: Statics and Dynamics", 14th ed., Prentice Hall, 2016
- 3. Anthony M. Bedford and Wallace Fowler, "Engineering Mechanics: Statics and Dynamics", 5th ed., Prentice Hall, 2008
- 4. Palanichamy, M.S and Nagan, S, "Engineering Mechanics Statics and Dynamics", 3rd ed., Tata McGraw-Hill, New Delhi, 2005
- 5. Meriam.J.L , Kraige.L.G, and Boltan, J.N "Engineering Mechanics: Statics and Dynamics", 9th ed., Wiley Publishers, 2020
- 6. Rajasekaran.S and Sankarasubramanian.G, "Fundamentals of Engineering Mechanics", 3rd ed., vikas Publishing House Pvt.Ltd. New Delhi, 2005.

	Mapping of COs with POs / PSOs														
Cos	Pos													PSOs	
Cos	1 2 3 4 5 6 7 8 9 10 11 12									1	2				
1	3												3		
2		3											3		
3		3											3		
4			3										3		
5			3												
CO (W.A)	3	3	3										3		



	22CSP01 - P	ROBLEM SOLVING AND C (Common to All E		DRAT	ORY					
				L	Т	Р	С			
				0	0	4	2			
PRER	EQUISITE : N	IIL								
Cours	se Objective:	To develop programs to solve by C language	asic problems by understan	ding b	asic co	oncep	ts in			
	se Outcomes udent will be ab	le to	Cognitive	Level						
CO1	Formulate the	algorithms for simple problems	Ар							
CO2	Apply the co	ncept of pointers of different	Ар							
CO3	Apply and mai and structures	nipulate data with arrays, strings	Ар							
CO4	Apply the cor memory alloca	ncept of functions and dynamic tion	Ар							
CO5	,	d correct logical errors uring execution	An							

C-Programming:

- 1. Draw the flowchart for the following using Raptor tool.
 - a) Simple interest calculation
 - b) Greatest among three numbers
 - c) Find the sum of digits of a number
- 2. Programs for demonstrating the use of different types of operators like arithmetic, logical, relational and ternary operators (Sequential and Selection structures)
- 3. Programs for demonstrating repetitive control statements like 'for', 'while' and 'do-while' (Iterative structures)
- 4. Programs for demonstrating one-dimensional and two-dimensional numeric array
- 5. Programs to demonstrate modular programming concepts using functions
- 6. Programs to implement various character and string operations with and without built-in library functions.
- 7. Programs to demonstrate the use of pointers
- 8. Programs to illustrate the use of user-defined data types
- 9. Programs to implement various file management.
- 10. Program Using Dynamic memory allocation functions

HARDWARE / SOFTWARE REQUIRED FOR A BATCH OF 30 STUDENTS:

Hardware:

- LAN System with 33 nodes (OR) Standalone PCs 33 Nos.
- Printers 3 Nos.

Software:

- RAPTOR Tool
- Compiler C

TOTAL (P:60): 60 PERIODS

	Mapping of COs with POs / PSOs														
COs	POs													PSOs	
	1	2	3	4	5	6	7	8	9	10	11	12	1	2	
1	3												3		
2	3												2		
3	3												2		
4	3												2		
5		3			2							2	3		
CO (W.A)	3	3		_	2		_		_	_	_	2	2.4		



* Ratified by Eleventh Academic Council

22PYP01 - PHYSICS LABORATORY				
(Common to All Branches)				
	L	Т	Р	С
	0	0	2	1

PREREQUISITE: 22CHC09

Course Objective:

- To infer the practical knowledge by applying the experimental methods to correlate with the Physics theory.
- To introduce different experiments to test basics of physics concepts applied in optics and electronics

		·	
	e Outcomes dent will be able	to	Cognitive Level
CO1		effects of material type and loading conditions on the non-uniform bending experiment.	An
CO2		les of light interaction to determine the particle size of laser diffraction techniques.	Ар
CO3		accuracy of the wavelength of different colors with the es in the literature	Ev
CO4	Measure the characteristics	effectiveness of the solar cell based on its V-I .	Ev
CO5		principles underlying the Air wedge method for the of the thickness of a thin wire,	An

LIST OF EXPERIMENTS:

- 1. Determination of Young's modulus by non-uniform bending method
- 2. Determination of (a) wavelength and (b) particle size using Laser.
- 3. Determination of thermal conductivity of a bad conductor Lee 's Disc method.
- 4. Determination of wavelength of mercury spectrum spectrometer grating
- 5. Determination of band gap of a semiconductor.
- 6. Determination of thickness of a thin wire Air wedge method.
- 7. Determination of V-I characteristics of solar cell.

TOTAL (P:30) = 30 PERIODS

*Ratified by Eleventh Academic Council

	Mapping of COs with POs / PSOs													
00-	POs													Os
COs	1	2	3	4	5	6	7	8	9	10	11	12	1	2
1	3	3												
2	3											2		
3	3	3												
4	3											2		
5	3	3												
CO (W.A)	3	3										2		



*Ratified by Eleventh Academic Council

22MAN04 - SOFT/ANALYTICAL SKILLS - II (Common to All Branches)				
	L	Т	Р	С
	1	0	2	0

PREREQUISITE: NIL

Course Objective:

- To acquire satisfactory competency in verbal reasoning.
- To develop skill to meet the competitive examinations for better job opportunity.

	e Outcomes dent will be able to	Cognitive Level	Weightage of Continuous Assessment test
CO1	Enhance vocabulary which in turn will help in developing language competency.	U	40%
CO2	Solve the problems easily by using Short-cut method with time management.	Ар	30%
CO3	Analyze the problems logically and approach the problems in a different manner.	An	30%

UNIT I - VERBAL COMPETENCY	(5+10)
Voice - Modal Verbs - Synonyms & Antonyms - Confusable Words	
UNIT II - NUMERICAL REPRESENTATION	(5+10)
Average - Data Interpretation - Simple Interest and Compound Interest - Venn Diagram.	
UNIT III - RESOLUTION TENDENCY	(5+10)
Time and Work - Pipes and Cistern - Number Series and Odd man Out - Cube Problems	I
TOTAL (L:45) = 45 PI	ERIODS

- 1. Murphy, Raymond. *English Grammar in Use*. Fourth Edition, Cambridge University, 2012.
- 2. Dr. R.S. Aggarwal. *A Modern Approach to Verbal & Non-Verbal Reasoning.* S Chand and Company Limited, New Delhi, 2014.
- 3. Aggarwal, Ashish. Quick Arithmetic. S Chand and Company Limited, New Delhi, 2014.

	Mapping of COs with POs / PSOs													
POs													PSOs	
COs	1	2	3	4	5	6	7	8	9	10	11	12	1	2
1									2	3				
2		2		2										
3		2		2										
CO (W.A)		1		1					1	1				

M. 4

22MAN05 - YOGA - II (For Common To All Branches) L T P C 0 0 1 0

PREREQUISITE: NIL

Course Objective:

- To strengthen the body through physical exercises.
- To understand the importance of value system and ethics.
- To know the life philosophy of yogis and maharishis.
- To understand the nature laws, cause and effect theory.
- To inculcate knowledge about different types of Asanas and their benefits.

	e Outcomes dent will be able to	Cognitive Level	Weightage of COs in End Semester Examination
CO1	Perform physical exercises like spine exercises, massage and acupressure.	Ар	
CO2	Learn the human values, ethics, time management and the importance of introspection.	U	
CO3	Analyze various life philosophies of yogi's and rishi's.	An	Internal Assessment
CO4	Understand life lessons and nature laws.	U	
CO5	Demonstrate different types of yoga Asanas and improve their personal fitness.	Ар	

UNIT I - PHYSICAL EXCERCISES (PART-II) Breathing Exercises - Kapalapathi - Maharasanam (Spine Exerices) - Massage and Acupressure. UNIT II - HUMAN VALUE Divine power - Life force (Bio magnetism) - Importance of Introspection - Time management - Punctuality - self confidence - mind control. UNIT III - PHILOSOPHY OF LIFE (3)

Basic needs for life – Hunger and thirst – climatic/weather changes – Body wastes – pressure of excretory organs – safety measures – protection from natural disaster – protection from enmity – protection from accidents – ethics – morality – duty – charity – Wisdom of perfection stages – faith – understanding – realization.

UNIT IV - NATURE'S LAW OF CAUSE AND EFFECT

(3)

Food transformation into seven minerals – Natural actions – pattern – precision – regularity – Required skills – planned work – awareness – introspection.

UNIT V – ASANAS (PART-II)

(3)

Ustrasana – Vakrasana –Komugasana – Padmasana – Vajrasana – Sukhasana – Yogamudra – mahamudra.

TOTAL (P:15): 15 PERIODS

TEXT BOOKS/REFERENCES:

1. Light On Yoga by B.K.S. Iyengar.

	Mapping of COs with POs / PSOs														
	POs													PSOs	
COs	1	2	3	4	5	6	7	8	9	10	11	12	1	2	
1								3	2			3			
2								3	2			3			
3								3	2			3			
4								3	2			3			
5								3	2			3			
CO (W.A)								3	2			3			



*Ratified by Eleventh Academic Council

22GYA01 HERITAGE OF TAMILS (For Common To All Branches)				
	L	Т	Р	С
	I	0	0	I
PRE REQUISITE : NIL				

UNIT I - LANGUAGE AND LITERATURE

(3)

Language Families in India - Dravidian Languages - Tamil as aClassical Language - Classical Literature in Tamil - Secular Nature of Sangam Literature - Distributive Justice in Sangam Literature - Management Principles in Thirukural - Tamil Epics and Impact of Buddhism & Jainism in Tamil Land - Bakthi Literature Azhwars and Nayanmars - Forms of minor Poetry - Development of Modern literature in Tamil - Contribution of Bharathiyar and Bharathidhasan.

UNIT II - HERITAGE - ROCK ART PAINTINGS TO MODERN ART - SCULPTURE

(3)

Hero stone to modern sculpture - Bronze icons - Tribes and their handicrafts - Art of temple car making - Massive Terracotta sculptures, Village deities, Thiruvalluvar Statue at Kanyakumari, Making of musical instruments - Mridhangam, Parai, Veenai, Yazh and Nadhaswaram - Role of Temples in Social and Economic Life of Tamils.

UNIT III - FOLK AND MARTIAL ARTS

(3)

Therukoothu, Karagattam, Villu Pattu, Kaniyan Koothu, Oyillattam, Leatherpuppetry, Silambattam, Valari, Tiger dance - Sports and Games of Tamils.

UNIT IV - THINAI CONCEPT OF TAMILS

(3)

Flora and Fauna of Tamils & Aham and Puram Concept from Tholkappiyam and Sangam Literature - Aram Concept of Tamils - Education and Literacy during Sangam Age - Ancient Cities and Ports of Sangam Age - Export and Import during Sangam Age - Overseas Conquest of Cholas.

UNIT V - CONTRIBUTION OF TAMILS TO INDIAN NATIONAL MOVEMENT AND INDIAN CULTURE

(3)

Contribution of Tamils to Indian Freedom Struggle - The Cultural Influence of Tamils over the other parts of India – Self-Respect Movement - Role of Siddha Medicine in Indigenous Systems of Medicine – Inscriptions & Manuscripts – Print History of Tamil Books.

TOTAL (L:15): 15 PERIODS

TEXT-CUM-REFERENCE BOOKS

- 1. தமிழக வரலாறு மக்களும் பண்பாடும் —கே.கே.பிள்ளை (வெளியீடு: தமிழ்நாடு பாடநூல் மற்றும் கல்வியியல் பணிகள் கழகம்).
- 2. கணினித் தமிழ் முனைவா் இல.சுந்தரம். (விகடன் பிரசுரம்).
- 3. கீழடி வைகை நதிக்கரையில் சங்ககால நகர நாகரிகம் (தொல்லியல் துறை வெளியீடு)
- 4. பொருநை ஆற்றங்கரை நாகரிகம். (தொல்லியல் துறை வெளியீடு)

- 5. Social Life of Tamils (Dr.K.K.Pillay) A joint publication of TNTB & ESC and RMRL (in print)
- 6. Social Life of the Tamils The Classical Period (Dr.S.Singaravelu) (Published by: International Institute of Tamil Studies.
- 7. Historical Heritage of the Tamils (Dr.S.V.Subatamanian, Dr.K.D. Thirunavukkarasu) (Published by: International Institute of Tamil Studies).
- 8. The Contributions of the Tamils to Indian Culture (Dr.M.Valarmathi) (Published by: International Institute of Tamil Studies.)
- 9. Keeladi 'Sangam City Civilization on the banks of river Vaigai' (Jointly Published by: Department of Archaeology & Tamil Nadu Text Book and Educational Services Corporation, Tamil Nadu)
- 10. Studies in the History of India with Special Reference to Tamil Nadu (Dr.K.K.Pillay) (Published by: The Author)
- 11. Porunai Civilization (Jointly Published by: Department of Archaeology & Tamil Nadu Text Book and Educational Services Corporation, Tamil Nadu)
- 12. Journey of Civilization Indus to Vaigai (R.Balakrishnan) (Published by: RMRL) Reference Book.

(அனைத்து பாடப்பிரிவினருக்கும்)						
		· - ·				
	<u> </u>	T 0	P 0	<u> </u>		
முன் தேவை: இல்லை			-			
அலகு 1 மொழி மற்றும் இலக்கியம்			(3))		
இந்திய மொழிக் குடும்பங்கள் — திராவிட மொழிகள் — தமிழ் ஒரு செவ்விலக்கியங்கள் — சங்க இலக்கியத்தின் சமயச் சார்பற்ற தன்மை - பகிர்தல் அறம் — திருக்குறளில் மேலாண்மைக் கருத்துக்கள் — தமிழகத்தில் சமண பௌத்த சமயங்களின் தாக்கம் — பக்தி இலக்கிய நாயன்மார்கள் — சிற்றிலக்கியங்கள் — தமிழில் நவீன இலக்கியத்தி இலக்கிய வளர்ச்சியில் பாரதியார் மற்றும் பாரதிதாசன் ஆகியோரின் பங்களி	- சங் தமிழ் ம், ஆ ன் வ	க இல் 1க கா பூழ்வார்	க்கியத் ரப்பியா கள் ப	த் தில் பீகள் மற்றும்		
அலகு 2 மரபு — பாறை ஓவியங்கள் முதல் நவீன ஓவியங்கள் வரை — சிற்பக்கலை:						
நடுகல் முதல் நவீன சிற்பங்கள் வரை — ஐம்பொன் சிலைகள் — பழங்கு தயாரிக்கும் கைவினைப் பொருட்கள், பொம்மைகள்— தேர் செய்யும் கன — நாட்டுப்புறத் தெய்வங்கள் — குமரிமுனையில் திருவள்ளுவர் சிலை — மிருதங்கம், பறை, வீணை, யாழ், நாதஸ்வரம் — தமிழர்களின் சமூக கோவில்களின் பங்கு.	ல — 5 இை	சுடுமண் சக் க	் சிற்ப ருவிக	ங் க		
<u>്</u> രാവലാഗത്ത്വം വമ്പത്രം			у одпі			
கள்வலகளை பங்கு. அலகு 3 நாட்டுப்பறக் கலைகள் மற்றும் வீர விளையாட்டுகள்:			(3)	ယ့်စါရ		
			(3) ມີសாட்	ழீவி)		
அலகு 3 நாட்டுப்பறக் கலைகள் மேற்றும் வீர விளையாட்டுகள்: தெருக்கத்து, கரகாட்டம், வில்லுப்பாட்டு, கணியான் க			(3) ມີសாட்	ழ்வில் பாம்		
அலகு 3 நாட்டுப்பறக் கலைகள் மற்றும் வீர விளையாட்டுகள்: தெருக்கத்து, கரகாட்டம், வில்லுப்பாட்டு, கணியான் க தோல்பாவைக்கத்து, சிலம்பாட்டம், வளாி, புலியாட்டம், தமிழாகளின் வி	ளையா சங்க பாடு - துறை	ட்டுகள் க இல – சங்க முகா	(3) பிலாட் ர். (3) சுக்கியத் க்கரும்	ழ்வி பாம் த்தி த்தி த்தி		
அலகு 3 நாட்டுப்பறக் கலைகள் மற்றும் வீர விளையாட்டுகள்: தெருக்கூத்து, கரகாட்டம், வில்லுப்பாட்டு, கணியான் கூ தோல்பாவைக்கூத்து, சிலம்பாட்டம், வளி, புலியாட்டம், தமிழாகளின் வி அலகு 4 தமிழாகளின் திணைக் கோட்பாடுகள்: தமிழகத்தின் தாவரங்களும், விலங்குகளும் – தொல்காப்பியம் மற்றும் அகம் மற்றும் புறக் கோட்பாடுகள் – தமிழாகள் போற்றிய அறக்கோட்ட தமிழகத்தில் எழுத்தறிவும், கல்வியும் – சங்ககால நகரங்களும்	னையா சங்க பாடு - துறை சாழா்ஃ	Tட்(டுகள் 5 இல – சங்ச முகா களின்	(3) பிலாட் ர். (3) சுக்கியத் க்கரும்	ழ்வி பாம் த்தி த்தி த்தி ந்தி		

TOTAL (L:15): 15 PERIODS

ഖ്യാബ്വം

TEXT-CUM-REFERENCE BOOKS

- 1. தமிழக வரலாறு மக்களும் பண்பாடும் —கே.கே.பிள்ளை (வெளியீடு: தமிழ்நாடு பாடநூல் மற்றும் கல்வியியல் பணிகள் கழகம்).
- 2. கணினித் தமிழ் முனைவர் இல.சுந்தரம். (விகடன் பிரசுரம்).
- 3. கீழ்டி வைகை நதிக்கரையில் சங்ககால நகர நாகரிகம் (தொல்லியல் துறை வெளியீடு)
- 4. பொருநை ஆற்றங்கரை நாகரிகம். (தொல்லியல் துறை வெளியீடு)
- 5. Social Life of Tamils (Dr.K.K.Pillay) A joint publication of TNTB & ESC and RMRL (in print)
- 6. Social Life of the Tamils The Classical Period (Dr.S.Singaravelu) (Published by: International Institute of Tamil Studies.
- 7. Historical Heritage of the Tamils (Dr.S.V.Subatamanian, Dr.K.D. Thirunavukkarasu) (Published by: International Institute of Tamil Studies).
- 8. The Contributions of the Tamils to Indian Culture (Dr.M.Valarmathi) (Published by: International Institute of Tamil Studies.)
- 9. Keeladi 'Sangam City Civilization on the banks of river Vaigai' (Jointly Published by: Department of Archaeology & Tamil Nadu Text Book and Educational Services Corporation, Tamil Nadu)
- 10. Studies in the History of India with Special Reference to Tamil Nadu (Dr.K.K.Pillay) (Published by: The Author)
- 11. Porunai Civilization (Jointly Published by: Department of Archaeology & Tamil Nadu Text Book and Educational Services Corporation, Tamil Nadu)
- 12. Journey of Civilization Indus to Vaigai (R.Balakrishnan) (Published by: RMRL) Reference Book.

22GYA02 TAMILS AND TECHNOLOGY (For Common To All Branches) L T P C I 0 0 I PRE REQUISITE : NIL

UNIT I - WEAVING AND CERAMIC TECHNOLOGY

(3)

Weaving Industry during Sangam Age – Ceramic technology – Black and Red Ware Potteries (BRW) – Graffiti on Potteries.

UNIT II - DESIGN AND CONSTRUCTION TECHNOLOGY

(3)

Designing and Structural construction House & Designs n household materials during Sangam Age - Building materials and Hero stones of Sangam age - Details of Stage Constructions in Silappathikaram - Sculptures and Temples of Mamallapuram - Great Temples of Cholas and other worship places - Temples of Nayaka Period - Type study (Madurai Meenakshi Temple)- Thirumalai Nayakar Mahal - Chetti Nadu Houses, Indo - Saracenic architecture at Madras during British Period.

UNIT III - MANUFACTURING TECHNOLOGY

(3)

Art of Ship Building - Metallurgical studies - Iron industry - Iron smelting, steel -Copper and gold- Coins as source of history - Minting of Coins - Beads making-industries Stone beads -Glass beads - Terracotta beads -Shell beads/ bone beats - Archeological evidences - Gem stone types described in Silappathikaram.

UNIT IV - AGRICULTURE AND IRRIGATION TECHNOLOGY

(3)

Dam, Tank, ponds, Sluice, Significance of Kumizhi Thoompu of Chola Period, Animal Husbandry - Wells designed for cattle use - Agriculture and Agro Processing - Knowledge of Sea - Fisheries - Pearl - Conche diving - Ancient Knowledge of Ocean - Knowledge Specific Society.

UNIT V - SCIENTIFIC TAMIL & TAMIL COMPUTING

(3)

Development of Scientific Tamil - Tamil computing - Digitalization of Tamil Books - Development of Tamil Software - Tamil Virtual Academy - Tamil Digital Library - Online Tamil Dictionaries - Sorkuvai Project.

TOTAL (L:15): 15 PERIODS

TEXT-CUM-REFERENCE BOOKS

- தமிழக வரலாறு மக்களும் பண்பாடும் —கே.கே.பிள்ளை (வெளியீடு: தமிழ்நாடு பாடநூல் மற்றும் கல்வியியல் பணிகள் கழகம்).
- 3. கீழடி வைகை நதிக்கரையில் சங்ககால நகர நாகரிகம் (தொல்லியல் துறை வெளியீ(ந)
- 4. பொருநை ஆற்றங்கரை நாகரிகம். (தொல்லியல் துறை வெளியீடு)

- 5. Social Life of Tamils (Dr.K.K.Pillay) A joint publication of TNTB & ESC and RMRL (in print)
- 6. Social Life of the Tamils The Classical Period (Dr.S.Singaravelu) (Published by: International Institute of Tamil Studies.
- 7. Historical Heritage of the Tamils (Dr.S.V.Subatamanian, Dr.K.D. Thirunavukkarasu) (Published by: International Institute of Tamil Studies).
- 8. The Contributions of the Tamils to Indian Culture (Dr.M.Valarmathi) (Published by: International Institute of Tamil Studies.)
- 9. Keeladi 'Sangam City Civilization on the banks of river Vaigai' (Jointly Published by: Department of Archaeology & Tamil Nadu Text Book and Educational Services Corporation, Tamil Nadu)
- 10. Studies in the History of India with Special Reference to Tamil Nadu (Dr.K.K.Pillay) (Published by: The Author)
- 11. Porunai Civilization (Jointly Published by: Department of Archaeology & Tamil Nadu Text Book and Educational Services Corporation, Tamil Nadu)
- 12. Journey of Civilization Indus to Vaigai (R.Balakrishnan) (Published by: RMRL) Reference Book.

22GYA02 தமிழரும் தொழில்நுட்பமும் (அனைத்து பாடப்பிரிவினருக்கும்)				
	L	Т	Р	С
		0	0	ı
		_	_	

அலகு 1 நெசவு மற்றும் பானைத் தொழில்நுட்பம்:

(3)

சங்ககாலத்தில் நெசவுத்தொழில் — பானைத் தொழிலநுட்பம் — கருப்பு சிவப்பு பாண்டங்கள் — பாண்டங்களில் கீறல் குறியீடுகள்.

அலகு 2 வடிவமைப்பு மற்றும் கட்டிடத் தொழில்நுட்பம்:

(3)

சங்ககாலத்தில் வடிவமைப்பு மற்றும் கட்டுமானங்கள் மற்றும் சங்ககாலத்தில் வீட்டுப் பொருட்களில் வடிவமைப்பு — சங்ககாலத்தில் கட்டுமான பொருட்களும் நடுக்கல்லும் — சிலப்பதிகாரத்தில் மேடை அமைப்பு பற்றிய விவரங்கள் — மாமல்லபுரச் சிற்பங்களும், கோவில்களும் — சோழா் காலத்துப் பெருங்கோயில்கள் மற்றும் பிற வழிபாட்டுத் தலங்கள் — நாயக்கா் காலக் கோயில்கள் — மாதிாி கட்டமைப்புகள் பற்றி அறிதல், மதுரை மீனாட்சி அம்மன் ஆலயம் மற்றும் திருமலை நாயக்கா் மஹால் — செட்டிநாட்டு வீடுகள் — பிாிட்டிஷ் காலத்தில் சென்னையில் இந்தோ — சாரோசெனிக் கட்டிடக் கலை.

அலகு 3 உற்பத்தி தொழில் நுட்படி:

(3)

கப்பல் கட்டும் கலை — உலோகவியல் — இரும்புத் தொழிற்சாலை — இரும்பை உருக்குதல், எக்கு — வரலாற்றுச் சான்றுகளாக செம்பு மற்றும் தங்க நாணயங்கள் — நாணயங்கள் — கிச்சடித்தல் — மணி உருவாக்கும் தொழிற்சாலைகள் — கல்மணிகள், கண்ணாடி மணிகள் — சுடுமண் மணிகள் — சங்கு மணிகள் — எலும்புத் துண்டுகள் — தொல்லியல் சான்றுகள் — சிலப்பதிகாரத்தில் மணிகளின் வகைகள்.

அலகு 4 வேளாண்மை மற்றும் நீர்பாசனத் தொழில் நுட்பம்:

(3)

அணை, ஏரி, குளங்கள், மதகு – சோழர்காலக் குமுழித் தூம்பின் முக்கியத்துவம் – கால்நடை பராமரிப்பு – கால்நடைகளுக்காக வடிவமைக்கப்பட்ட கிணறுகள் – வேளாண்மை மற்றும் வேளாண்மைச் சார்ந்த செயல்பாடுகள் – கடல்சார் அறிவு – மீன்வளம் – முத்து மற்றும் முத்துக்குளித்தல் – பெருங்கடல் குறித்த பண்டைய அறிவு – அறிவுசார் சமூகம்.

அலகு 5 அறிவியல் தமிழ் மற்றும் கணித்தமிழ்:

(3)

அறிவியல் தமிழின் வளர்ச்சி — கணித்தமிழ் வளர்ச்சி — தமிழ் நூல்களை மின் பதிப்பு செய்தல் — தமிழ் மென்பொருட்கள் உருவாக்கம் — தமிழ் இணையக் கல்விக்கழகம் — தமிழ் மின் நூலகம் — இணையத்தில் தமிழ் அகராதிகள் — சொற்குவைத் திட்டம்.

TOTAL (L:15): 15 PERIODS

TEXT-CUM-REFERENCE BOOKS

- 1. தமிழக வரலாறு மக்களும் பண்பாடும் —கே.கே.பிள்ளை (வெளியீடு: தமிழ்நாடு பாடநூல் மற்றும் கல்வியியல் பணிகள் கழகம்).
- 3. கீழடி வைகை நதிக்கரையில் சங்ககால நகர நாகரிகம் (தொல்லியல் துறை வெளியீடு)
- 4. பொருநை ஆற்றங்கரை நாகரிகம். (தொல்லியல் துறை வெளியீடு)
- 5. Social Life of Tamils (Dr.K.K.Pillay) A joint publication of TNTB & ESC and RMRL (in print)
- 6. Social Life of the Tamils The Classical Period (Dr.S.Singaravelu) (Published by: International Institute of Tamil Studies.
- 7. Historical Heritage of the Tamils (Dr.S.V.Subatamanian, Dr.K.D. Thirunavukkarasu) (Published by: International Institute of Tamil Studies).
- 8. The Contributions of the Tamils to Indian Culture (Dr.M.Valarmathi) (Published by: International Institute of Tamil Studies.)
- 9. Keeladi 'Sangam City Civilization on the banks of river Vaigai' (Jointly Published by: Department of Archaeology & Tamil Nadu Text Book and Educational Services Corporation, Tamil Nadu)
- 10. Studies in the History of India with Special Reference to Tamil Nadu (Dr.K.K.Pillay) (Published by: The Author)
- 11. Porunai Civilization (Jointly Published by: Department of Archaeology & Tamil Nadu Text Book and Educational Services Corporation, Tamil Nadu)
- 12. Journey of Civilization Indus to Vaigai (R.Balakrishnan) (Published by: RMRL) Reference Book.

22MYB03 – STATISTICS AND NUMERICAL METHODS										
(Common to AGRI, AI&DS, CSE,IT,IOT,CS,CIVIL.CHEMICAL, MECH Branches)										
	L	Т	Р	С						
	3	1	0	4						

PREREQUISITE: NIL

Course Objective:

- To understand the concept of testing of hypothesis for small and large samples and design of experiments.
- To provide adequate knowledge in numerical techniques to solving ordinary differential equations and numerical integration which plays an important role in engineering and technology disciplines.

	Course Outcomes The Student will be able to	Cognitive Level	Weightage of COs in End Semester Examination
CO1	Interpret the principles and techniques in experimental design to solve the variance	Ар	20%
CO2	Apply the fundamental numerical techniques used to solve various types of mathematical problems on solution of equations, interpolation and numerical integration.		40%
CO3	Determine the statistics based on the data and related to the testing of hypothesis.	An	20%
CO4	Solve the real-world problems using numerical methods for IVPs, demonstrating their applicability and limitations.	Ар	20%
CO5	Demonstrate the importance of interpolation and approximation techniques to solve real-world problems in various disciplines of Engineering using modern tools.	Ар	Internal Assessment

UNIT I - TESTING OF HYPOTHESIS

(9+3)

Sampling Distributions-Tests for single mean, difference of means (Large and Small samples) Using z, t-distribution, F – distribution- Chi-square - Test for independence of attributes and Goodness of fit.

UNIT II - DESIGN OF EXPERIMENTS

(9+3)

Analysis of variance- Completely randomized design - Randomized block design - Latin square design.

UNIT III - SOLUTION OF EQUATIONS AND EIGEN VALUE PROBLEMS

(9+3)

Solution of algebraic and transcendental equations - Fixed point iteration method - Newton Raphson method- Solution of linear system of equations Gauss elimination method – Iterative methods of Gauss Jacobi and Gauss Seidel Methods— Eigenvalues of a matrix by Power method.

UNIT IV - INTERPOLATION AND APPROXIMATION

(9+3)

Lagrange's and Newton's divided difference interpolations - Newton's forward and backward difference interpolation - Numerical single and double integrations using Trapezoidal and Simpson's 1/3 rules - Romberg's Methods.

UNITY - NUMERICAL DIFFERENTIATION AND INTEGRATION

(9+3)

Single step methods: Taylor's series method - Euler's method - Modified Euler's method - Fourth order Runge - Kutta method for solving first order differential equations - Multi step methods: Milne's and Adams - Bash forth predictor corrector methods for solving first order differential equations.

TOTAL (L:45+T:15) : 60 PERIODS

TEXT BOOKS:

- 1. Grewal, B.S., and Grewal, J.S., "Numerical Methods in Engineering and Science", Khanna Publishers, 10th Edition, New Delhi, 2015.
- 2. Johnson, R.A., Miller, I and Freund J., "Miller and Freund's Probability and Statistics for Engineers", Pearson Education, Asia, 8th Edition, 2015.
- 3. Gupta S.C. and Kapoor V. K., "Fundamentals of Mathematical Statistics", Sultan Chand & Sons, New Delhi, 12th Edition, 2020.

- 1. Burden, R.L and Faires, J.D, "Numerical Analysis", 9th Edition, Cengage Learning, 2016.
- 2. Devore. J.L., "Probability and Statistics for Engineering and the Sciences", Cengage Learning, New Delhi, 8th Edition, 2014.
- 3. Gerald. C.F. and Wheatley. P.O. "Applied Numerical Analysis" Pearson Education, Asia, New Delhi, 7th Edition, 2007.

	Mapping of COs with POs / PSOs													
COs	POs													
	1	2	3	4	5	6	7	8	9	10	11	12	1	2
1	3													
2	3													
3		2												
4	3													
5	3				2				3			2		
CO (W.A)	3	2			2				3			2		



22MEC04 - ENGINEERING THERMODYNAMICS (Use of Steam Tables and Psychrometric Chart permitted)

L	Т	Р	С
2	1	0	3

PREREQUISITE: NIL

Course Objective:

- To teach the basic concept of thermodynamics and applications of first law of thermodynamics
- To introduce the concept of second law of thermodynamics and entropy
- To teach steps involved in analysis of gas power cycles
- To provide knowledge on the process of steam formation at various conditions

• To impart the knowledge in Psychrometry and Psychrometric processes

	Course Outcomes The Student will be able to	Cognitive Level	Weightage of COs in End Semester Examination
CO1	Apply the concept of Zeroth, first law in thermodynamic closed and open system.	Ар	30%
CO2	Apply the concept of second law to analyze the performance of thermal equipments.	Ар	20%
CO3	Analyze the performance characteristics of various air power cycles in internal combustion engines.	An	20%
CO4	Analyze the various psychrometric processes and select suitable process for industrial applications.	An	30%
CO5	Implement the concept of psychrometric process for environmental aspects.	U	Internal Assessment

UNIT I - BASIC CONCEPT, ZEROTH AND FIRST LAW OF THERMODYNAMICS

(6+3)

Definitions - Thermodynamic systems - thermodynamic equilibrium - properties, state, process and cycle point and path function - Zeroth law - reversible and Irreversible processes - energy, work and heat internal energy - First Law - energy as a property of a system - PMM 1 - application of first law to closed system and steady Flow processes - applications of steady flow energy equation - steam turbine, centrifugal compressor, nozzle - limitations of first law.

UNIT II - SECOND LAW OF THERMODYNAMICS AND ENTROPY

(6+3)

Second Law - performance of heat engines and reversed heat engines - reversible processes - statements of Second Law - PMM 2 - Clausius inequality - Carnot cycle - Carnot's theorem and corollary - entropy as a property of a system - entropy and irreversibility - entropy changes for a closed system and open system -Third Law of Thermodynamics.

UNIT III - GAS POWER CYCLES

(6+3)

Air standard efficiency - Otto cycle - Diesel cycle - dual combustion cycle - Brayton cycle - work ratio pressure ratio for maximum work - calculation of air standard efficiency.

UNIT IV - PROPERTIES OF PURE SUBSTANCES AND THERMODYNAMIC RELATIONS (6+3)

Pure substances - definition - phase change - p-T diagram - P-V-T surface - phase change terminologies formation of steam - thermodynamic properties of steam - external work done during evaporation - internal latent heat - internal energy of steam - Entropy of water, evaporation, wet steam, superheated steam -Mollier diagram – Thermodynamic relations – Maxwell equations – TDS equations- heat capacities relations – energy equation – joule Thomson coefficient.

UNIT V - PSYCHROMETRY

(6+3)

Concept of psychrometry and psychrometrices - psychrometric Relations - pressure, specific humidity, degree of saturation, relative humidity, enthalpy of moist air - Sling psychrometer - psychrometric charts - Psychrometric processes

TOTAL (L:30+T:15) = 45 PERIODS

TEXT BOOKS:

- 1. Rajput.R.K, "A Textbook of Engineering Thermodynamics", 5th ed., Laxmi Publications, 2017
- 2. Michael A. Boles, Yunus A. Cengel, "Thermodynamics: An Engineering Approach", 8thed., TataMcGraw-HillEducation, 2017

- 1. Nag.P.K, "EngineeringThermodynamics", 5th ed., McGrawHillEducation, 2013
- 2. Arora.C.P, Thermodynamics, TataMcGraw-HillEducation, 2003
- 3. Moran, Shapiro, Boettnerand Bailey "Principles of Engineering Thermodynamics", 8thed., Wiley India PvtLtd-2015
- 4. Holman. J.P, "Thermodynamics", 10thed., McGrawHillEducation, 2011
- 5. Rao. Y. V. C, "An Introduction to Thermodynamics", RevisedEdition, OrientLongman, 2009

	Mapping of COs with POs / PSOs														
	POs													PSOs	
COs	1	2	3	4	5	6	7	8	9	10	11	12	1	2	
1	2														
2	2												1		
3		2	1										1		
4		2	1										1		
5							1								
CO (W.A)	2	2	1				1						1		



22MEC05 FLUID MECHANICS AND MACHINERY								
	L	Т	Р	С				
	3	0	2	4				

PREREQUISITE: Nil

Course Objective:

- To introduce the fundamentals of fluid mechanics and its properties
- To impart basic knowledge to determine major and minor losses in flow through pipes and boundary layer concept.
- To give the fundamental knowledge on physical quantities and to predict the behavior of the prototype/model by applying model laws.
- To introduce the types and working principles of hydraulic turbines and evaluate the performance of hydraulic turbines
- To understand the functioning and characteristic curves of pumps

	Course Outcomes The Student will be able to	Cognitive Level	in End Semester		
CO1	Analyse fluid flow behaviour within control volumes by applying the concepts of fluid properties and principle of continuity equation.	An	20 %		
CO2	Calculate energy losses and pressure variations of flowing fluid in pipe systems	Ар	40 %		
CO3	Analyse the nature of physical quantities and behaviour of the prototype/model by applying model laws.	An	20 %		
CO4	Calculate the performance of hydraulic turbines and Pumps	Ар	20 %		
CO5	Demonstrate the fundamental concepts of fluid mechanics and explain the performance of turbines and pumps while working in a team and communicate the same through effective presentations	U	Internal Assessment		

UNIT I - FLUID PROPERTIES AND FLOW CHARACTERISTICS

(9)

Units and dimensions – Definition of fluids - Properties of fluids - mass density, specific weight, specific volume, specific gravity, viscosity, compressibility, vapour pressure, surface tension and capillarity. Flow characteristics -concept of control volume - application of continuity equation, energy equation and momentum equation.

UNIT II - FLOW THROUGH CIRCULAR CONDUITS

(9)

Laminar flow through circular conduits – Hagen Poiseuille equation - Boundary layer concepts -types of boundary layer thickness -Darcy Weisbach equation –friction factor - Moody diagram - minor losses - Flow through pipes in series and parallel - Hydraulic and energy gradient lines.

UNIT III - DIMENSIONAL ANALYSIS AND SIMILITUDE

(9)

Fundamental dimensions - Dimensional homogeneity - dimensional analysis by using Buckingham's π theorem method - Similitude - types of similitude - Dimensionless parameters - application of dimensionless Parameters-Model analysis.

UNIT IV - TURBINES

(9)

Classification of turbines -heads and efficiencies -velocity triangles. Axial, radial and mixed flow turbines.

Pelton wheel, Francis turbine and Kaplan turbines - working principles - work done by water on the runner - unit quantities - Specific speed.

UNIT V - PUMPS (9)

Classification of Pumps - Centrifugal pumps-working principle - work done by the impeller - various efficiencies-velocity components at entry and exit of the rotor - velocity triangles - Reciprocating pump - working principle - work done.

LIST OF EXPERIMENTS

- 1. Verification of Bernoulli's equation.
- 2. Determination of the coefficient of discharge of given Orifice meter/ Venturimeter.
- 3. Determination of friction factor for a given set of pipes
- 4. Determination of minor losses in pipes
- 5. Performance studies on Pelton wheel
- 6. Performance studies on Francis turbine
- 7. Performance studies on of Kaplan turbine
- 8. Performance studies on centrifugal pump
- 9. Performance studies on reciprocating pump

TOTAL (L:45 + P:30): 75 PERIODS

TEXT BOOKS:

1. Bansal, R.K., Fluid Mechanics and Hydraulics Machines, Laxmi Publications (P) Ltd., New Delhi. 2019. Revised 9th Edition (Unit I, II, III, IV, V)

- 1. Modi P.N. and Seth, S.M. "Hydraulics and Fluid Mechanics including Hydraulic Machines", Standard Book House, New Delhi 2019. 22nd Editon (Unit I, II, III, IV, V)
- 2. Robert W. Fox, Alan T. McDonald, Philip J. Pritchard, "Fluid Mechanics and Machinery", John Wiley & Sons; 9th Edition SI Version 2015. (UNIT I, II, III, IV, V)
- 3. Kumar. K.L., Engineering Fluid Mechanics, S Chand., New Delhi, 2016. 8th Edison (Unit I, II, III)
- 4. Streeter. V. L., and Wylie, E.B., Fluid Mechanics, McGraw Hill, 2017. 9th Edition (Unit I, II, III)
- 5. Rajput. R. K, "A text book of Fluid Mechanics and Hydraulic Machines", S. Chand & Company Ltd., New Delhi, sixth edition, 2010 (Unit I, II, III, IV, V).

Mapping of COs with POs / PSOs														
COs	POs									PSOs				
	1	2	3	4	5	6	7	8	9	10	11	12	1	2
1	3	3											3	
2	3												3	
3	3	3											3	
4	3												3	
5									3	3			3	
CO (W.A)	3	3							3	3			3	



22MEC06 – MANUFACTURING PROCESSES						
	L	Т	Р	С		
	3	0	0	3		

PREREQUISITE: Nil

Course Objective:

- To acquire knowledge on basic concepts of foundry and casting processes
- To learn various metal joining processes and gain welding skills.
- To provide the knowledge on various bulk deformation processes and its applications.
- To expose knowledge on sheet metal forming processes and special forming processes and to make small sheet metal parts.
- To learn about the various plastics moulding and forming processes and to make simple plastic part.

	Course Outcomes The Student will be able to	Cognitive Level	Weightage of COs in End Semester Examination
CO1	Apply the metal casting components and joining process	Ар	20%
CO2	Analyze the metal joining processes in different methods.	An	20%
CO3	Identify the various kinds of deformation process in manufacturing.	Ар	40%
CO4	Evaluate the forming process under various operations.	An	20%
CO5	Develop a project based learning by identifying the suitable materials and manufacturing processes as a member/ team.	An/ Cr	Internal Assessment

UNIT I - METAL CASTING PROCESSES

(9)

Sand Casting – Sand Mould – Type of patterns - Pattern Materials – Pattern allowances – Molding sand Properties and testing – Cores – Types and applications – Molding machines – Types and applications – Melting furnaces – Principle of special casting processes- Shell, investment – Ceramic mould – Pressure die casting – low pressure, gravity- Tilt pouring, high pressure die casting- Centrifugal Casting – CO₂ casting – Defects in Sand casting process-remedies.

UNIT II - METAL JOINING PROCESSES

(9)

Fusion welding processes – Oxy fuel welding – Filler and Flux materials—Arc welding, Electrodes, Coating and specifications – Gas Tungsten arc welding –Gas metal arc welding - Submerged arc welding – Electro slag welding – Plasma arc welding – Resistance welding Processes - Electron beam welding – Laser beam Welding Friction welding – Friction stir welding – Diffusion welding – Thermit Welding, Weld defects – Inspection & remedies – Brazing - soldering – Adhesive bonding.

UNIT III - BULK DEFORMATION PROCESSES

(9)

Hot working and cold working of metals – Forging processes – Open, impression and closed die forging – cold forging- Characteristics of the processes – Typical forging operations – rolling of metals – Types of Rolling – Flat strip rolling – shape rolling operations – Defects in rolled parts – Principle of rod and wire Drawing – Tube drawing – Principles of Extrusion – Types – Hot and Cold extrusion. Introduction to shaping operations.

UNIT IV - SHEET METAL FORMING AND SPECIAL FORMING PROCESSES

(9)

Sheet metal characteristics – Typical shearing, bending and drawing operations – Stretch forming operations – Formability of sheet metal – Test methods –special forming processes - Working principle and applications – Hydro forming – Rubber pad forming – Metal spinning – Introduction of Explosive forming, magnetic pulse forming, peen forming, Super plastic forming – Micro forming – Incremental forming.

UNIT V - MANUFACTURE OF PLASTIC COMPONENTS

(9)

Types and characteristics of plastics – Molding of thermoplastics & Thermosetting polymers– working principles and typical applications – injection molding – Plunger and screw machines – Compression molding, Transfer Molding – Typical industrial applications – introduction to blow molding – Rotational molding – Film blowing – Extrusion – Thermoforming – Bonding of Thermoplastics- duff moulding.

TOTAL (L:45) = 45 PERIODS

TEXT BOOKS:

- Kalpakjian. S, "Manufacturing Engineering and Technology", Pearson Education India,4th Edition, 2013
- 2. P.N .Rao Manufacturing Technology Volume 1 McGrawhill Education 5th edition, 2018.

- 1. HajraChoudhury S.K, HajraChoundhury A.K and Nirjhar Roy, "Elements of Workshop Technology", Vol. 1, 2017
- 2. HMT, "Production Technology", "McGraw Hill Education", 2017
- 3. Sharma.P.C, "A Textbook of Production Technology", S. Chand Publications, 2014
- 4. S. Gowri P. Hariharan, A.SureshBabu, Manufacturing Technology I, Pearson Education, 2008.
- 5. Ro y. A. Lindberg, Processes and materials of manufacture, PHI / Pearson education, 2006.
- 6. Rajput.R.K, "A Textbook of Manufacturing Technology", 2nd ed., Laxmi Publications (P) Ltd, 2016

	Mapping of COs with POs / PSOs														
	POs													PSOs	
COs	1	2	3	4	5	6	7	8	9	10	11	12	1	2	
1	3												3		
2			2				3								
3										2					
4		3													
5	3														
CO (W.A)	3	3	2				3			2		3	3		



PREREQUISITE: Nil

- To develop the knowledge on structure of materials including crystallography, microstructure, defect
- To understand the importance of various ferrous materials and phase diagram.

Course Objective:

- To apply the suitable heat treatment process to Enhance the property of a material.
- To know mechanical properties of materials.
- To give insight into advanced materials such as polymers, ceramics and composite and their applications.

	Course Outcomes The Student will be able to	Cognitive Level	Weightage of COs in End Semester Examination
CO1	Apply knowledge of fundamental engineering principles	Ар	20%
CO2	Apply principles phase transformations and material equilibrium	АР	20%
CO3	Apply heat treatment processes to modify material properties	An	20%
CO4	Implement preventive measures for material failure in engineering applications	Ар	20%
CO5	Assess the suitability of various advanced materials for specific applications	Ар	20%

UNIT I - STRUCTURES OF MATERIALS

(9)

Materials Science - Simple Crystal Structures - BCC, FCC, HCP Structures - Unit Cell - Defects - Point, Line, Surface, Volume - Slip planes and slip systems - Schmid's rule - Polymorphism and allotropy.

UNIT II - PHASE DIAGRAMS AND PHASE TRANSFORMATION

(9)

Gibbs's Phase rule - Solidification and Solid Solutions - Equilibrium Diagrams - Classification of Equilibrium Diagrams - Isomorphous System - Eutectic systems, Eutectoid, Peritectic and Peritectoid system - Iron-Iron carbide phase diagram - Phase, Time - Temperature - Transformation (TTT), Continuous Cooling Transformation (CCT) and Martensitic Transformation - Types and applications of Steels and Cast Irons.

UNIT IV - HEAT TREATMENT PROCESS

(9

Heat treatment – Overview – Objectives – Annealing and types, normalizing, quenching, austempering and martempering – microstructure changes – Surface hardening processes - Carburizing – nitriding – cyaniding and carbonitriding, induction and flame hardening, Laser and Electron beam hardening.

UNIT IV - MECHANICAL PROPERTIES OF MATERIALS

(9)

Testing of Materials - Classification of tests, Tensile test, Impact test, Hardness test Tension and Torsion test - Stress-strain Curve - Fractures in metals - Ductile Fracture, Brittle Fracture - Methods of protection against fracture - Creep test - stages of creep - Prevention of Creep Fracture

UNIT V -ADVANCED MATERIALS

(9)

Non Ferrous Metals - Aluminium, Copper, Nickel, Magnesium, Zinc, Lead, Non Ferrous Alloys - Copper alloys, Aluminium alloys - precipitation of hardening, Magnesium alloys and Nickel alloys. Non Metallic Materials - Polymers, Ceramics and Composites - Overview of Nanomaterials.

TOTAL (L:45): 45 PERIODS

TEXT BOOK:

1. Balasubramaniam R. "Callister's Materials Science and Engineering". 2nd Edition, Wiley India Pvt. Ltd., 2017

- 1. Kenneth G.Budinski and Michael K.Budinski, Engineering Materials Prentice-Hall of India
- 2. Raghavan.V. Materials Science and Engineering, Prentice Hall of India
- 3. PremamoyGhosh., "Polymer Science and Technology: Plastics, Rubbers, Blends and Composites". 3rd Edition, Tata McGraw Hill Education Pvt. Ltd., New Delhi, 2011.
- 4. SinaEbnesajjad. "Handbook of Biopolymers and Biodegradable Plastics: Properties, Processing and Applications", 1st Edition, Elsevier, Amsterdam, Netherlands, 2012.
- 5. Bolton, W., Engineering materials technology: Butterworth-Heinemann.

	Mapping of COs with POs / PSOs													
Cos		POs												
Cos	1	2	3	4	5	6	7	8	9	10	11	12	1	2
1	3												2	
2		3												
3	2		3											2
4				2									2	2
5		2				2							2	
CO (W.A)	2.5	2.5	3	2		2							2	2



	22MEP02 -COMPUTER AIDED MACHINE DRAWING											
			L	Т	Р	С						
			0	0	4	2						
PRERE	PREREQUISITE : 22MEC02											
Cours	 To familiarize the engineering drawing standards and develop proficiency in dimensioning and tolerance techniques. To develop skills in creation of 3D models and assembly. 											
		Course Outcomes The Student will be able to	Co	gnitiv	e Leve	el						
1 (())	CO1 Understand the significance of limits and fits in mechanical components assemblies.											
CO2	Recognize the Design.	n Ap										

Evaluate the level of accuracy and precision of engineering drawings

PART I DRAWING STANDARDS & FITS AND TOLERANCES 12

automobile

components for

Code of practice for Engineering Drawing, Welding symbols, riveted joints, keys, and fasteners Limits, Fits—Tolerancing of individual dimensions - basic principles of Geometric Dimensioning &Tolerancing

PART II MODELING AND ASSEMBLY

according to industry standards.

Generate detailed 3D model of

48

Εv

Aр

Aр

LIST OF EXPERIMENTS:

manufacturing.

CO3

CO4

Creation of 3D modeling, assembly and drafting of Plummer Block

CO5 Assemble individual 3D models into complete functional units.

Creation of 3D modeling, assembly and drafting of Connecting Rod

Creation of 3D modeling, assembly and drafting of Universal Coupling

Creation of 3D modeling, assembly and drafting of Knuckle Joint

Creation of 3D modeling, assembly and drafting of Screw Jack

TOTAL (P:60) = 60 PERIODS

	Mapping of COs with POs / PSOs													
	POs										PSOs			
COs	1	2	3	4	5	6	7	8	9	10	11	12	1	2
1	3													
2	3													
3						3		3					3	3
4			3							3			3	3
5		3 3												3
CO (W.A)	3		3			3		3		3			3	3



22MAN07-SOFT / ANALYTICAL SKILLS – III (Common to All Branches and Applicable for (2022-2026) Batc	h only	<i>(</i>)		
	L	Т	Р	С
	1	0	2	0

PREREQUISITE: NIL

Course Objective:

- Improving overall language proficiency for personal or professional reasons
- To develop problem solving skills across all levels

The Stu	Course Outcomes dent will be able to	Cognitive Level	Weightage of Continuous Assessment Test
CO1	Write grammatically correct and coherent sentences.	U	40%
CO2	Develop problem solving skills across all levels.	Ар	30%
CO3	Solve reasoning problems with ease.	An	30%

UNIT I – Verbal Competency	(5+10)
Sentence Selection-Paragraph Formation- Sentence Correction- Spellings.	
UNIT II - Aptitude	(5+10)
Clocks, Calendar, Age Problems-Problem on Trains- Problems on Numbers - Partnerships.	
UNIT III – Logical & Reasoning	(5+10)
Coding and Decoding - Logical Equivalent- Venn Diagram Problem.	-
TOTAL (L:15, P:30) : 4	5 PERIODS

- 1. Dr. R.S. Aggarwal, "A Modern Approach to Verbal & Non-Verbal Reasoning", S Chand and Company Limited, New Delhi, 2014.
- 2. Ashish Aggarwal, "Quick Arithmetic", S Chand and Company Limited, New Delhi, 2014.
- 3. Raymond Murphy, "English grammar in use", Fourth Edition, Cambridge University, 2012.

	Mapping of COs with POs / PSOs													
COs		POs												
COs											12	1	2	
1									2	3				
2		2		2										
3		2		2										
CO (W.A)		2		2					2	3				

M. 4

22MAN07R - SOFT/ANALYTICAL SKILLS - III (Common to All Branches and Applicable for (2023-2027) Batch only)

L	Т	Р	С
1	0	2	0

PREREQUISITE: Nil

Course Objective:

- To improve language proficiency for personal or professional reasons
- To enhance students' mathematical problem-solving and critical thinking skills

	Course Outcomes The Student will be able to	Cognitive Level	Weightage of COs in Continuous Assessment Test
CO1	Demonstrate effective communication skills by listening actively, speaking clearly, reading critically, and writing coherently in contexts.		40%
CO2	Develop proficiency in applying mathematical concepts of time, speed, distance, and financial calculations involving simple and compound interest.		30%
CO3	Analyse logical reasoning skills through various forms of statements.	An	30%

UNIT I - VERBAL ABILITY

(5+10)

Grammar - Concord - Relative Clause - **Listening** - IELTS Listening (Advanced) and Gap Filling - **Speaking** - Introducing Others - Formal Conversations - **Reading** - Reading Comprehension - **Writing** - Hints Development.

UNIT II – APTITUDE (5+10)

Simple and Compound Interest - Time, Speed and Distance - Problems on Trains - Boats and Streams - Chain Rule - Time and Work - Pipe and Cisterns.

UNIT III - REASONING (5+10)

Seating Arrangements - Syllogism - Statement and Conclusion - Statement and Assumption - Statement and Course of Action.

TOTAL(L:45) = 45 PERIODS

- 1. Rizvi, M.Ashraf. Effective Technical Communication. Tata McGraw-Hill Education, 2017.
- 2. Aggarwal R S. *Quantitative* Aptitude for Competitive Examinations. S.Chand Publishing Company Ltd(s)., 2022.
- 3. Sharma, Arun. How to Prepare for Quantitative Aptitude for the CAT. Tata McGraw Hill Publishing, 2022.
- 4. Praveen R V. Quantitative Aptitude and Reasoning. PHI Learning Pvt. Ltd., 2016.

	Mapping of COs with POs / PSOs													
POs											PSOs			
COs	1	2	3	4	5	6	7	8	9	10	11	12	1	2
1									2	3				
2		2		2										
3		2		2										
CO (W.A)		1		1					1	1				



22MAN09 - INDIAN CONSTITUTION (Common to All Branches) L T P C 1 0 0 0

PREREQUISITE: NIL

Course Objective:

To educate students to learn about the Constitutional Law of India.

- To motivate students to understand the role of Union Government.
- To make students to understand about State Government.
- To understand about District Administration, Municipal Corporation and Zila Panchayat.
- To encourage students to Understand about the election commission.

	3		
The Stu	Course Outcomes Ident will be able to	Cognitive Level	Weightage of COs in End Semester Examination
CO1	Gain Knowledge about the Constitutional Law of India.	U	
CO2	Know the Union Government and role of President and Prime Minister.	R	
CO3	Gain knowledge about State Government and role of Governor, Chief Minister.	U	Internal Assessment
CO4	Understand the District Administration, Municipal Corporation and Zila Panchayat.	U	
CO5	Understand the role and function of election commission.	U	

UNIT I - THE CONSTITUTION INTRODUCTION	(3)
The History of the Making of the Indian Constitution - Preamble and the Basic Structure, interpretation - Fundamental Rights and Duties and their interpretation - State Policy Principles.	and its
UNIT II - UNION GOVERNMENT	(3)
Structure of the Indian Union - President - Role and Power - Prime Minister and Council of Min Lok Sabha and Rajya Sabha	isters -
UNIT III - STATE GOVERNMENT	(3)
Governor - Role and Power - Chief Minister and Council of Ministers - State Secretariat	
UNIT IV - LOCAL ADMINISTRATION	(3)
District Administration - Municipal Corporation - Zila Panchayat	
UNIT V - ELECTION COMMISSION	(3)
Role and Functioning - Chief Election Commissioner - State Election Commission	
TOTAL (L:15) : 15 PER	RIODS

TEXT BOOKS:

- 1. Rajeev Bhargava, "Ethics and Politics of the Indian Constitution", Oxford University Press, New Delhi, 2008.
- 2. B.L. Fadia, "The Constitution of India", Sahitya Bhawan; New edition (2017).
- 3. DD Basu, "Introduction to the Constitution of India", Lexis Nexis; Twenty-Third 2018 edition.

REFERENCES:

- 1. Steve Blank and Bob Dorf, "The Startup Owner's Manual: The Step-by-Step Guide for Building a Great Company", K & S Ranch ISBN 978-0984999392
- 2. Eric Ries, "The Lean Startup: How Today's Entrepreneurs Use Continuous Innovation to Create Radically Successful Businesses", Penguin UK ISBN 978-0670921607
- 3. Adrian J. Slywotzky with Karl Weber, "Demand: Creating What People Love Before They Know They Want It", Headline Book Publishing ISBN 978-0755388974
- 4. Clayton M. Christensen, "The Innovator's Dilemma: The Revolutionary Book That Will Change the Way You Do Business", Harvard business ISBN: 978-142219602.

REFERENCES: Web link

- 1. https://www.fundable.com/learn/resources/guides/startup
- 2. https://corporatefinanceinstitute.com/resources/knowledge/finance/corporate- structure/
- 3. https://www.finder.com/small-business-finance-tips
- 4. https://www.profitbooks.net/funding-options-to-raise-startup-capital-for-your-business/

	Mapping of COs with POs / PSOs													
	POs													
COs	1	2	3	4	5	6	7	8	9	10	11	12	1	2
1						3		3		2		3		
2						3		3		2		3		
3						3		3		2		3		
4						3		3		2		3		
5						3		3		2		3		
CO (W.A)						3		3		2		3		



22MEC09 THERMAL ENGINEERING SYSTEM L T P C 3 1 0 4

PREREQUISITE: 22MEC04

Course Objective:

- To determine the number of stages/plates required.
- To provide a in the basic principles of thermodynamics and heat transfer, enabling students to understand and analyze thermal systems.

	Course Outcomes The Student will be able to	Cognitive Level	Weightage of COs in End Semester Examination
CO1	Understand the working principles of internal combustion engines and steam boilers.	U	20%
CO2	Comprehend the concepts of Fuel Injection and ignition systems	U	20%
CO3	Analysis the efficiency enhancement of various steam power cycles.	An	20%
CO4	Determine the condition of steam flow though nozzle and efficiency of nozzle.	Ар	20%
CO5	Compute performance of steam turbine and Refrigeration systems	An	20%

UNIT I - INTERNAL COMBUSTION ENGINES - FUNDAMENTALS AND COMBUSTIONS

(9+3)

IC engine – Classification, working, components and their functions. Ideal and actual: Valve and port timing diagrams, p-v diagrams- two stroke & four stroke, and SI & CI engines – comparison. Geometric, operating, and performance comparison of SI and CI engines. Desirable properties and qualities of fuels. Air-fuel ratio calculation – lean and rich mixtures. Combustion in SI & CI Engines – Knocking – phenomena and control

UNIT II - INTERNAL COMBUSTION ENGINES - PERFORMANCES AND AUXILIARY SYSTEMS

(9+3)

Performance and Emission Testing, Performance parameters and calculations. Morse and Heat Balance tests. Multipoint Fuel Injection system and Common rail direct injection systems. Ignition systems – Magneto, Battery and Electronic. Lubrication and Cooling systems. Concepts of Supercharging and Turbo charging – Emission Norms

UNIT III - STEAM BOILERS AND NOZZLES

(9+3)

Classifications – comparison – Fire tube boiler and water tube boiler – simple vertical, Cochran boiler, Locomotive, Babcock and Wilcox boilers – High pressure boiler – Lamont boiler and Loeffler boiler – Steam nozzle – convergent and divergent nozzle - steam flow through nozzles – nozzle efficiency – Metastable expansion of steam in a nozzle

UNIT IV - STEAM POWER CYCLES AND STEAM TURBINE

(9+3)

Steam Power Cycles - Carnot Cycle - Rankine Cycle - Modified Rankine Cycle - Regenerative Cycle - Steam Turbine - Classifications - working - Impulse and reaction turbine - Compounding - velocity diagram of impulse turbine

UNIT V - REFRIGERATION AND AIR CONDITIONING

(9+3)

Fundamentals of refrigeration - COP - simple vapour compression system - Effect of super heating, Effect of sub cooling - working principle of vapour absorption system - refrigerants, classification, properties - air conditioning systems- summer, winter, year round air conditioning - central system

TOTAL (L:45+T:15) : 60 PERIODS

TEXT BOOKS:

- 1. Rajput.R.K, "Thermal Engineering", 11th Edition., Laxmi Publications Ltd, 2020
- 2. Ganesan V, Internal Combustion Engines, 4th Edition, McGraw-Hill companies, 2017

- 1. Ba llaney. P.L "Thermal Engineering", 25th Edition, Khanna Publishers, 2017.
- 2. Manohar Prasad, "Refrigeration and Air Conditioning", 3rd ed., New Age International publications, 2021
- 3. Arora C P, "Refrigeration and Air Conditioning",4th Edition., Tata McGraw Hill Education, 2021
- 4. Rudramoorthy.R, "Thermal Engineering", Tata McGraw-Hill, New Delhi, 2017

	Mapping of COs with POs / PSOs													
	POs													
COs	1	2	3	4	5	6	7	8	9	10	11	12	1	2
1							3							
2														
3	3	3	3				3						3	
4	3	3		3									3	
5	3	3				3	3						3	
CO (W.A)	3	3	3	3		3	3						3	



22MEC10 - SUBTRACTIVE MANUFACTURING PROC	DCESSES							
	L	Т	Р	С				
	3	0	0	3				

PREREQUISITE: 22MEC06

Course Objective:

- To study the concepts and basic mechanics of metal cutting and the factors affecting machinability
- To learn working of basic and advanced turning machines.
- To apply the working of machine namely shaping, planning, slotting and different drilling machines.
- To study the basic concepts of CNC of machine tools and constructional features of CNC.
- To learn the basics of CNC programming concepts to develop the part Programme for Machine centre and turning centre.

	Course Outcomes The Student will be able to	Cognitive Level	Weightage of COs in End Semester Examination
CO1	Apply the mechanism of metal removal process.	Ар	20%
CO2	Identify the operational features in different types of lathe.	An	20%
CO3	Evaluating the different types of operating in reciprocating machines/ revolving machines.	An	40%
CO4	Demonstrate the Program for CNC machine tools through planning, writing codes and setting up CNC machine tools to manufacture a given component.	An	20%
CO5	Develop a project based learning by identifying the suitable materials and subtractive manufacturing process as a member/ team.	An/ Cr	Internal Assessment

UNIT I - THEORY OF METAL CUTTING

(9)

Mechanics of chip formation, forces in machining, Types of chip, cutting tools – single point cutting tool nomenclature, orthogonal and oblique metal cutting, thermal aspects, cutting tool materials, tool wear, tool life, surface finish, cutting fluids and Machinability

UNIT II - TURNING MACHINES

(9)

Centre lathe, constructional features, specification, operations – taper turning methods, thread cutting methods, special attachments, surface roughness in turning, machining time and power estimation. Special lathes - Capstan and turret lathes- tool layout – automatic lathes: semi-automatic – single spindle: Swiss type, automatic screw type – multi spindle

UNIT III - RECIPROCATING MACHINE TOOLS

(9)

Reciprocating machine tools: shaper, planer, slotter: Types and operations- Hole making: Drilling, reaming, boring, tapping, type of milling operations-attachments- types of milling cutters— machining time calculation-Gear cutting, gear hobbing and gear shaping — gear finishing methods Abrasive processes: grinding wheel — specifications and selection, types of grinding process — cylindrical grinding, surface grinding, centerless grinding, internal grinding - micro finishing methods.

UNIT IV - CNC MACHINES

(9)

Computer Numerical Control (CNC) machine tools, constructional details, special features – Drives, Recirculating ball screws, tool changers; CNC Control systems – Open/closed, point-to-point/continuous-Turning and machining centres – Work holding methods in Turning and machining centres, Coolant systems, Safety features.

UNIT V - PROGRAMMING OF CNC MACHINE TOOLS

(9)

Coordinates, axis and motion, Absolute vs Incremental, Interpolators, Polar coordinates, Program planning, G and M codes, Manual part programming for CNC machining centers and Turning centers – Fixed cycles, Loops and subroutines, Setting up a CNC machine for machining.

TOTAL (L:45) = 45 PERIODS

TEXT BOOKS:

- 1. Kalpakjian. S, "Manufacturing Engineering and Technology", Pearson Education India,4th Edition, 2013
- 2. P.N .Rao Manufacturing Technology Volume 1 McGrawhill Education 5th edition, 2018.

- 1. HajraChoudhury S.K, HajraChoundhury A.K and Nirjhar Roy, "Elements of Workshop Technology", Vol. 1, 2017
- 2. HMT, "Production Technology", "McGraw Hill Education", 2017
- 3. Sharma.P.C, "A Textbook of Production Technology", S. Chand Publications, 2014
- 4. S. Gowri P. Hariharan, A.SureshBabu, Manufacturing Technology I, Pearson Education, 2008.
- 5. Ro y. A. Lindberg, Processes and materials of manufacture, PHI / Pearson education, 2006.
- 6. Rajput.R.K, "A Textbook of Manufacturing Technology", 2nd ed., Laxmi Publications (P) Ltd, 2016

	Mapping of COs with POs / PSOs													
	POs													
COs	1	2	3	4	5	6	7	8	9	10	11	12	1	2
1	3									3			3	
2											2			
3		3												
4						3								
5			3									3		
CO (W.A)	3	3	3			3				3	2	3	3	



22MEC11 STRENGTH OF MATERIALS	S							
	L	Т	Р	С				
	3	0	2	4				

PREREQUISITE: NIL

- To provide knowledge about stress distribution and strain in regular and composite structures subjected to axial loads
- To familiarize about bi-axial stress systems and stresses in thin cylinders

Course Objective:

- To give input on shear force, bending moment diagrams and evaluate the bending stress in different beams under transverse loading
- To impart knowledge on finding slope and deflection of beams and buckling of columns for different boundary conditions
- To provide awareness on stresses on shafts and helical springs based on theory of torsion

	Course Outcomes The Student will be able to	Cognitive Level	Weightage of COs in End Semester Examination
CO1	Apply the concept of the material properties and derive expressions used in static analysis of structural members.	Ар	20%
CO2	Evaluate various physical quantities / properties by doing static analysis on structural members.	Ар	40%
CO3	Compare and/or interpret the strength of components / structural members of various materials and geometries.	An	20%
CO4	Construct and analyse Mohr's circle, stress-strain distributions, shear force and bending moment diagrams for given / derived data.	An	20%
CO5	Conduct investigation on engineering materials based on the principles of solid mechanics while working as a member of a team/individual	An	Internal Assessment

UNIT I: STRESSES AND STRAIN

(9)

Introduction to material properties, Stress-strain curve for ductile and brittle materials, Hooke's law, Stresses and strain due to axial force in Stepped and Composite bars, Stresses due to thermal effect in composite bars, Factor of safety, Poisson-ratio, Volumetric strain, Elastic constants and their relationship

UNIT II: BI-AXIAL STRESS SYSTEM

(9)

State of stresses at a point, Normal and shear stresses on inclined planes, Principal planes and Principal stresses, Plane of maximum shear stress, Mohr's circle for bi-axial stress with shear stress. Hoop and longitudinal stresses in thin cylindrical vessels, Maximum Shear stress, Changes in dimensions and volume.

UNIT III: SHEAR FORCE, BENDING MOMENT AND STRESSES IN BEAMS

(9)

Types of beams, supports and Loads, Shear force and Bending Moment diagram of Cantilever, simply supported and overhanging beams, Point of contra flexure. Theory of Simple Bending, Bending stress.

UNIT IV: DEFLECTION OF BEAMS AND COLUMNS

(9)

Slope and Deflection of cantilever and simply supported beams by Double integration method and Macaulay's method. Types of Columns, Equivalent length, Euler and Rankine's formulae, Slenderness ratio

UNIT V: TORSION IN SHAFT AND HELICAL SPRING

(9)

Torsion equation - stresses and deformations in circular solid, circular hollow and stepped shafts - Closed coil helical spring-stresses and deflection under axial load.

LIST OF EXPERIMENTS

- 1. Study of Stress / Strain curves for various materials
- **2.** Tension test on steel rod
- 3. Double shear test in UTM
- 4. Rockwell Hardness test
- 5. Brinell Hardness Test
- 6. Izod impact test
- 7. Deflection test on Steel beam
- 8. Deflection test on Wooden beam
- 9. Compression test on Bricks
- 10. Compression test on helical spring

TOTAL (L:45 + P:30): 75 PERIODS

TEXT BOOKS:

- 1. Bansal.R.K, "A textbook of Strength of Materials: (Mechanics of Solids) SI Units", 6th Edition, Laxmi Publications, 2017
- 2. Ferdinand Beer Jr., E. Russell Johnston Jr., John T. DeWolf and David F. Mazurek, "Mechanics of Materials", 7th Edition, McGraw Hill, 2011

- 1. S.S. Rattan, Strength of Materials, McGraw Hill Education (India) Private Limited, Chennai, 3rdEdition, 2017
- 2. S.S. Bhavikatti, Strength of Materials, Vikas Publishing House, New Delhi, 4th Edition, 2013
- 3. Egor P. Popov, Engineering Mechanics of Solids, Pearson India Education Services Pvt. Ltd., New Delhi, 2015
- 4. Ramamrutham.S and Narayanan.R, "Strength of Materials", DhanpatRai Publications, 2017
- 5. Rajput R.K, "Strength of Materials", 6th Edition, S.Chand and Company Ltd., 2015

	Mapping of COs with POs / PSOs													
	POs													
COs	1	2	3	4	5	6	7	8	9	10	11	12	1	2
1	3												3	
2		3											3	
3	3												3	
4		3											3	
5				2					1	1			3	
CO (W.A)	3	3		2					1	1			3	



22MEC12 - THEORY OF MACHINES				
	L	Т	Р	С
	3	0	2	4

PREREQUISITE:

- To know the basic components and velocity / acceleration analysis of mechanisms
- To understand the basic concepts of toothed gearing and kinematics of gear trains
- To acquire knowledge on cam mechanisms for specified output motions and the effects of friction in machine elements.

Course Objective:

- To introduce the concepts of static and dynamic force analysis in mechanisms and reciprocating engines
- To learn the balancing concepts of rotating and reciprocating masses and the various types of vibrations

	Course Outcomes The Student will be able to	Cognitive Level	Weightage of COs in End Semester Examination
CO1	Apply the concepts of mechanism terminology, degrees of freedom, and Grashof's Law in kinematic inversions of mechanisms.	Ар	20%
CO2	Apply the law of toothed gearing concepts and applications in kinematics gears and gear trains.	Ар	20%
CO3	Design the cam profiles for various follower motions and evaluate friction drives, including plate clutches and belt drives,	An/Ap	20%
CO4	Analyze the static and dynamic forces in mechanisms and reciprocating engines.	An	20%
CO5	Apply the balancing concepts in reciprocating and rotating masses to solve problems; and Compute the frequency of various types of vibrations through experimental analsis.	АР	20%

UNIT - I KINEMATICS OF MECHANISMS AND ANALYSIS

(9)

Mechanisms – Terminology and definitions – Degree freedom of simple mechanism – Grashof"s Law - Kinematic Inversions of Four bar chain, Single slider and Double slider crank chains –kinematics Analysis in slider crank mechanism - Velocity and Acceleration- Analytical method.

UNIT - II GEARS AND GEAR TRAINS

(9)

Spur gear – law of toothed gearing – involute gearing – Interchangeable gears – Gear tooth action interference and undercutting – nonstandard teeth – gear trains – parallel axis gears trains – epicyclic gear trains – automotive transmission gear trains

UNIT- III KINEMATICS OF CAMS AND FRICTION DRIVES

(9)

Classifications of Cams and Followers - Displacement diagrams for uniform velocity, simple harmonic motion, constant acceleration and deceleration, cycloidal motions - Graphical layout of radial cam profile with in-line knife edge follower- tangent cam and circular arc cam. Friction- Surface contacts – Sliding and Rolling friction-Friction drives – Plate clutches and belt drive.

UNIT - IV FORCE ANALYSIS

(9)

Static force analysis - static equilibrium conditions - free body diagrams - static Equilibrium conditions – Two, Three and four members - graphical force analysis without friction for four bar mechanism and slider crank mechanism - Dynamic force analysis in Reciprocating Engines –D'Alembert's principle - analytical method of engine force analysis without inertia.

UNIT - V BALANCING AND VIBRATION

(9)

Static and Dynamic balancing - Balancing of rotating masses - balancing of reciprocating masses - tractive force, swaying couple, hammer blow - vibration- Free longitudinal and transverse vibrations - natural Frequency - Damped Vibration - critical speed of simple shaft -torsional vibrations on single and two rotor systems.

LIST OF EXPERIMENTS

- 1. Determination of transmission angle and toggle position of four bar mechanisms.
- 2. Determination of ratio of time of cutting stroke to return stroke and length of stroke of quick return mechanism
- 3. Experimental study of Gears, Gear trains and Differential unit.
- 4. Determination of moment of inertia of an object by oscillation method.
- 5. Determination of jump speed of the cam.
- 6. Balancing of rotating mass of the shaft.
- 7. Deflection of fixed –free cantilever beam.
- 8. Determination of natural frequency of vibration of the spring mass system.
- 9. Determination of whirling speed of shaft.
- 10. Determination of natural frequency of the free torsional vibration of the single rotor system

TOTAL (L:45 + P:30): 75 PERIODS

TEXT BOOKS:

- 1. John J. Uicker, Jr., Gordon R. Pennock and Joseph E. Shigley, "Theory of Machines and Mechanisms SI Edition", 4th ed., Oxford University Press, 2017
- 2. Khurmi.R.S and Gupta.J.K, "Theory of Machines", 15th ed., S.Chand & Company Pvt. Ltd., 2017

- 1.Rattan.S.S, "Theory of Machines", 5th ed., McGraw Hill Education India Private Limited, 2019
- 2. Ambekar A.G, "Mechanism and Machine Theory",1st ed., Prentice Hall of India, 2013
- 3. Bansal.R.K and Brar.J.S, "Theory of Machines", 5th ed., Laxmi Publications, Revised 2016
- 4. Ghosh A. and Mallick A.K., "Theory of Mechanisms and Machines", East-West Publications, 2008
- 5. Kenneth J Waldron and Gary L Kinzel, "Kinematics, Dynamics, and Design of Machinery", 3rd ed., Wiley India Pvt Ltd, 2016

	Mapping of COs with POs / PSOs													
Cos	Cos											PSOs		
Cos	1	2	3	4	5	6	7	8	9	10	11	12	1	2
1	3												3	
2	3												3	
3			3										3	
4		3											3	
5									3					
CO (W.A)	3	3	3						3				3	



22MEP02 -THERMAL ENGINEERING LABORATORY										
	L T P									
0 0 4										
PREREQUISITE :										
Course Objective:	• To analyze performance of internal combustion engines and compressor to assess their characteristics, efficiency, and work output.									
• To understand the working principles of refrigeration and air conditioning systems and to determine their performance.										
Course Outcomes Cognitive Level										

	Course Outcomes The Student will be able to	Cognitive Level	
CO1	Evaluate the flash point, fire point, and viscosity of fuels and understanding their significance in engine performance.	Ev	
CO2	Conduct performance tests on compression ignition engines and interpret the results.	Ар	
CO3	Perform Morse tests on multi-cylinder engines to determine power outputs of individual cylinder and overall engine efficiency.	An	
CO4	Evaluate the performance characteristics of a reciprocating air compressor through experimental analysis.	Ev	
CO5	Conduct performance tests on refrigeration systems to determine coefficient of performance (COP).	Ev	

LIST OF EXPERIMENTS

PART I - IC ENGINES

CYCLE - I

- 1. Valve timing and Port Timing Diagrams
- 2. Determination of flash point, fire point and viscosity of fuels
- 3. Performance test on C.I engines
- 4. Morse test on multi cylinder engine
- 5. Determination of Frictional power using retardation test
- 6. Heat balance test on C.I engines with Data Acquisition system

PART II- THERMAL SYSTEMS

CYCLE - II

- 7. Performance test on air blower
- 8. Performance test on reciprocating air compressor
- 9. Measurement of lift and drag force of an aero foil model
- 10. Performance test on air conditioning system.
- 11. Performance test on Refrigeration system.
- 12. Study of Steam Generators and Turbines.

TOTAL (P:60) = 60 PERIODS

	Mapping of COs with POs / PSOs													
POs											PS	Os		
COs	1	2	3	4	5	6	7	8	9	10	11	12	1	2
1	3	2	2				2							
2	3	2	2											
3	3	2	2											
4	3	2	2										2	
5	3	2	2				2						2	
CO (W.A)	3												2	



22MEP04 - SUBTRACTIVE MANUFACTURING PROCESSES LABORATORY								
L T P C								
	0	0	4	2				

PREREQUISITE: Nil

Course Objective:

• To carry out machining operations in lathe machines.

- To understand the methods of calculating cutting forces.
- To gain skills in performing shaping, slotting, milling, grinding machine, gear hobbing.
- To acquire knowledge on the cutting forces, average chip-temperature and surface finish during metal removal processes.
- To understand the effect of process parameters on material removal processes.

	·	
	Course Outcomes The Student will be able to	Cognitive Level
CO1	Apply the machining of cylindrical and prismatic parts using metal removal processes.	Ар
CO2	Estimate the cutting forces in machining operations of different materials.	An
CO3	Develop gear model by using gear generation and gear hobbing processes.	An/Cr
CO4	Identify the process parameters for machining various materials.	An
CO5	Design and develop a given components into finished components in subtractive manufacturing processes as a member of a team/ individual.	Cr

LIST OF EXPERIMENTS:

- 1. Fabricating simple structural shapes using Gas and Arc Welding machine
- 2. Preparing green sand moulds with cast patterns.
- 3. Conversion of round rod into square/hexagonal rod using forging.
- 4. Taper Turning, External Thread Cutting & Knurling on circular parts using lathe machine.
- 5. Eccentric Turning on circular parts using lathe machine.
- 6. Shaping Square and Hexagonal Heads on circular parts using shaper machine.
- 7. Drilling and Reaming using vertical drilling machine.
- 8. Milling contours on plates using vertical milling machine.
- 9. Cutting spur and helical gear using horizontal milling machine.
- 10. Generating gears using gear hobbing machine.
- 11. Grinding components using cylindrical and centerless grinding machine.
- 12. Grinding components using surface grinding machine.
- 13. Cutting force calculation using dynamometer in milling machine.
- 14. Cutting force calculation using dynamometer in lathe machine.

TOTAL (P:60) = 60 PERIODS

	Mapping of COs with POs / PSOs													
	POs											PS	PSOs	
COs	1	2	3	4	5	6	7	8	9	10	11	12	1	2
1	3								3				3	
2			3											
3		3												
4														
5							3							
CO (W.A)	3	3	3				3		3				3	



22MAN08- SOFT / ANALYTICAL SKILLS – IV (Common to All Branches and Applicable for (2022-2026) Batch only) L T P C 1 0 2 0

PREREQUISITE: NIL

Course Objective:

- To recollect the functional understanding of basic grammar and its structure
- To enrich their knowledge and to develop their logical reasoning ability

		I	10111
The Stu	Course Outcomes dent will be able to	Cognitive Level	Weightage of Continuous Assessment test
CO1	Construct the sentences with basic grammar.	U	40%
CO2	Analyze quantitative aptitude problems and find solutions.	Ар	30%
CO3	Develop the ability to solve problems through logical reasoning.	An	30%

UNIT I - VERBAL	(5+10)							
Articles - Fill in the blanks - Grammatical Error - Sentence improvement								
UNIT II - APTITUDE (5+								
Speed and Distance-Time and Work- Mixture And Alligations- Permutation and Combinations								
UNIT III - LOGICAL AND REASONING	(5+10)							
Seating Arrangement- Directions and Distance- Non verbal Reasoning								
TOTAL (L:45) = 45 PERIODS								

- 1. Murphy, Raymond. English Grammar in Use. Fourth Edition, Cambridge University, 2012.
- 2. Dr. R.S. Aggarwal. A Modern Approach to Verbal & Non-Verbal Reasoning. S Chand and Company Limited, New Delhi, 2014.
- 3. Aggarwal, Ashish. *Quick Arithmetic*. S Chand and Company Limited, New Delhi, 2014.

	Mapping of COs with POs / PSOs													
POs COs											PSOs			
COS	1	2	3	4	5	6	7	8	9	10	11	12	1	2
1									2	3				
2		2		2										
3		2		2										
CO (W.A)		1		1					1	1				



22MAN08R - SOFT/ANALYTICAL SKILLS – IV (Common to All Branches and Applicable for (2023-2027 Batch only) L T P C 1 0 2 0

PREREQUISITE: NIL

Course Objective:

- To enhance the ability to communicate coherently and effectively across contexts.
- To develop quantitative aptitude and analytical reasoning skills.

The Stu	Course Outcomes dent will be able to	Cognitive Level	Weightage of COs in Continuous Assessment Test
CO1	Develop proficiency to communicate accurately, fluently, and appropriately in various academic, professional and social contexts.		40%
CO2	Solve quantitative aptitude problems with more confidence.	Ар	30%
CO3	Draw valid conclusions, identify patterns, and solve problems.	An	30%

UNIT I - VERBAL ABILITY

(10+5)

Grammar - Sentence Completion – Sentence Improvement - Error Spotting - Listening - TOEFL Listening Practice Tests - Speaking – Interview Skills - Reading - GRE Reading Passages - Writing - Paragraph Writing.

UNIT II – APTITUDE (10+5)

Probability - Permutations and Combinations - Data Interpretation on Multiple Charts - Mensuration - Area, Shapes, Perimeter - Races and Games.

UNIT III - REASONING (10+5)

Data Sufficiency - Mathematical Operations - Pattern Completion - Cubes - Embedded Images.

TOTAL(L:45) = 45 PERIODS

- 1. Rizvi, M.Ashraf. "Effective Technical Communication", Tata McGraw-Hill Education, 2017.
- 2. Aggarwal R S. "Quantitative Aptitude for Competitive Examinations", S.Chand Publishing Company Ltd(s)., 2022.
- 3. Sharma, Arun. "How to Prepare for Quantitative Aptitude for the CAT", Tata McGraw Hill Publishing, 2022.
- 4. Praveen R V. "Quantitative Aptitude and Reasoning", PHI Learning Pvt. Ltd., 2016.

	Mapping of COs with POs / PSOs													
	POs													
COs	1	2	3	4	5	6	7	8	9	10	11	12	1	2
1									2	3				
2		2		2										
3		2		2										
CO (W.A)		1		1					1	1				

M. 4

22MAN06 ENVIRONMENTAL SCIENCE (Common to AGRI 2nd and MECH 4th Branches)				
	L	Т	Р	С
	2	0	0	0

PREREQUISITE: NIL

Course Objective:

- To impart knowledge on ecosystem, biodiversity, environmental pollution and familiarize about sustainable development, carbon credit and green materials.
- To make the students conversant with the global and Indian scenario of renewable resources, causes of their degradation and measures to preserve them.

	Course Outcomes The Student will be able to	Cognitive Level	Weightage of COs in End Semester Examination
CO1	Illustrate the values and conservation methods of biodiversity	Ар	20%
CO2	Predict the causes, effects of environmental pollution and contribute the preventive measures to the society.	An	20%
CO3	Produce the renewable and non-renewable resources and preserve them for future generations.	Ар	20%
CO4	Organize the different goals of sustainable development and apply them for societal development.	Ар	20%
CO5	Evaluate the recycling of battery, cell phone , laptop and PCB	E	20%

UNIT I - ENVIRONMENT AND BIODIVERSITY

(6)

Environment - scope and importance - Eco-system: Structure and function of an ecosystem- types of biodiversity - genetic - species and ecosystem diversity - values of biodiversity - hot-spots of biodiversity - conservation of biodiversity: In-situ and ex-situ.

UNIT II - ENVIRONMENTAL POLLUTION

(6)

Pollution – Causes - Effects and Preventive measures of Water, Air and noise pollution - Solid waste management: methods of disposal of solid waste - Environmental protection act: Air act – Water act.

UNIT III - RENEWABLE SOURCES OF ENERGY

(6)

Energy management and conservation - New Energy Sources: Different types of new energy sources – Solar energy – wind energy - Applications of Hydrogen energy, Ocean energy resources, Tidal energy conversion.

UNIT IV - SUSTAINABILITY AND MANAGEMENT

(6)

Development – Factors affecting development – advantages – disadvantages – GDP - Sustainability- needs – concept - concept of carbon credit – carbon footprint – Environmental management.

UNIT V - BATTERIES AND RECYCLING OF E-WASTE

(6)

Battery lifecycle - Mobile battery life cycle - Laptop battery life cycle - battery maintenance - benefits of recycling battery - E-waste - sources of e-waste - recycling of computing devices - mobile phones - PCB.

TOTAL (L:30): 30 PERIODS

TEXT BOOKS:

- 1. Ravikrishan, A., "Envrionmental Science and Engineering", Sri Krishna Hitech Publishing Co. Pvt. Ltd., 15thEdition, Chennai, 2023.
- 2. Anubha Kaushik and Kaushik's, C. P., "Perspectives in Environmental Studies", 6th Edition, New Age International Publishers, 2018.

REFERENCES:

- 1. Rajagopalan, R., "Environmental Studies-From Crisis to Cure", Oxford University Press, Third Edition, 2015.
- 2. Erach Bharucha, "Textbook of Environmental Studies for Undergraduate Courses", Orient Blackswan Pvt. Ltd. 2013.

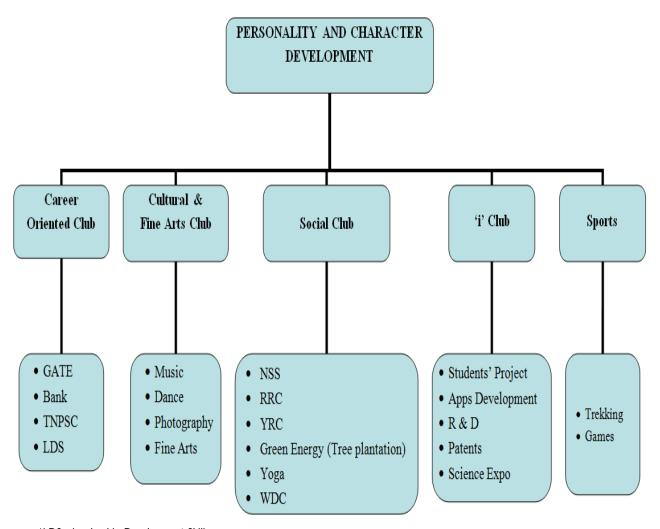
WEB LINK:

- 1. http://www.jnkvv.org/PDF/08042020215128Amit1.pdf
- 2. https://www.conserve-energy-future.com/types-of-renewable-sources-of-energy.php
- 3. https://ugreen.io/sustainability-engineering-addressing-environmental-social-and-economic-issues/
- 4. https://www.researchgate.net/publication/326090368_E-_Waste_and_Its_Management
- 5. https://www.ewaste1.com/how-to-reduce-e-waste/

	Mapping of COs with POs / PSOs														
	POs													PSOs	
COs	1	2	3	4	5	6	7	8	9	10	11	12	1	2	
1		2													
2			2				3								
3	2							2							
4							3		2						
5						3						2			
CO (W.A)	2	2	2			3	3	2	2			2			



L T P C 0 0 2 0



*LDS - Leadership Development Skills

		OBJECTIVES :				
Career Oriented Club	Cultural & Fine Arts Club	Social Club	ʻi' club	Sports		
•To provide support for identifying specific career field of interests and career path •To provide support for preparing for competitive exams	hidden talent of students in music, dance and other fine	 To inculcate socially and environmentally sound practices and be aware of the benefits To encourage the students to workalong with the people in rural areas, thereby 	basic concepts of innovation To foster the networking between students, build teams, exchange ideas, do projects and discuss	 To provide opportunities to excel at sports To promote an understanding of physical and mental well-beingthrough an appreciation ofstress, rest and relaxation. To develop an ability to observe, analyze and judge the performance of self and peers in sporting activities. To develop leadership skills and nurture the team building qualities. Trekking: To provide opportunities to explore nature and educating about the purity of nature To improve physical and mental health. 		

	OUTCOMES: At the end of this course, the students will be able to													
•Find a better	◆Take part in various	• Develop	socially	Apply the	acquired	 Demonstrate 	ро	sitive						
career of their	events	responsive	qualities by	knowledg	e in	leadership	skills	that						
interest.	 Develop team spirit, 	applying	acquired	creating	better	contribute	to	the						
 Make use of their 	leadership and	knowledge	<u> </u>	solutions	that	organization	ıal							
knowledge	managerial qualities	Build	character,	meet	new	effectiveness	S							
during		social cons	sciousness,	requireme	nts and	Take part an	active r	ole in						
competitive		commitmer	nt and	market nee	eds	their perso	onal we	ellness						
exams and		discipline		Develop sk	ills on	(emotional,	physical,	and						
interviews.	transforming			spiritual) tha	at suppo	rts a								
				new kno	wledge	healthy lifesty	le							
				or	new	 Create inclin 	ation to	wards						
				technolo	ogy into	outdoor act	ivity like							
				viable	products	nature	study	and						
				and ser	vices on	Adventure.								
				comm	nercial									
				markets	as a									
				tea	am									

TOTAL [2 x (P: 15)]: 30 PERIODS

(Cumulatively for Two Semesters)



22MEC14 MACHINE DESIGN									
	L	Т	Р	С					
	3	1	0	4					

PREREQUISITE:

Course Objective:

• To introduce the design methodology of machine elements

To acquire knowledge on analysis of forces acting on the machine elements and appropriate design methodology

- To analyse the stresses acting on the temporary and permanent joints
- To gain knowledge about the design of couplings and/or springs
- To teach various standards, and selection procedures of machine elements

	Course Outcomes The Student will be able to	Cognitive Level	Weightage of COs in End Semester Examination
CO1	Apply concepts of strength of materials to estimate the stresses in a machine element and predict failure of components.	Ар	20%
CO2	Analyse the effect of fatigue load on machine elements and factors affecting it to predict failure.	An	20%
CO3	Design the machine elements such as Shafts, Keys, springs and bearings	An/E	40%
CO4	Design the various joints such as temporary joints, permanent joints and couplings	E	20%
CO5	Implement standards, codes, and regulations in machine design	U/Ap	Internal Assessment

UNIT I: STRESSES IN MACHINE ELEMENTS

(9+3)

Procedure in design process - factors influencing machine design - selection of materials based on mechanical properties preferred numbers, fits and tolerance - direct, bending and torsional stress equation - Modes of failure- bending stress incurved beams - crane hook and 'C' frame - factor of safety - theories of failures

UNIT II: VARIABLE STRESSES AND DESIGN OF SHAFTS

(9+3)

Variable stresses in machine parts - stress concentration factor - cyclic stresses - fatigue and endurance limit - Goodman and Soderberg methods - combined normal stress and variable stress - design of solid and hollow shafts based on strength and rigidity

UNIT III: PERMANENT AND TEMPORARY JOINTS

(9+3)

Welded joints - types - basic weld symbols - strength of transverse and parallel fillet welded joints - eccentrically loaded welded joints. Threaded joints - terms - forms - design of bolted joints under eccentric loading - introduction to riveted joints

UNIT IV: DESIGN OF COUPLINGS AND SPRINGS

(9+3)

Couplings - types - design of muff coupling, unprotected type flange coupling, bushed pin flexible coupling - Introduction to ELBO flexible pin-type coupling, springs- types, helical springs, materials, end connections, terms used in compression springs - stresses and deflection in helical springs of circular wire - surge in springs - design of leaf springs - stress and deflection equation, nipping

UNIT V : BEARINGS	(9+3)

Sliding contact bearings – theory of lubrication, hydrodynamic bearings, Sommerfield number – design of hydrodynamic bearings – rolling contact bearings, static and dynamic load capacity, cubic mean load, variable load, probability of survival, selection of deep groove ball bearing, Introduction to Magnetic bearings and its applications.

S. No.	Practice Titles	Unit
1	Fits and Tolerances	1
2	Welded joints	3
3	Helical Springs	4

TOTAL: 60 Hours (45 L +15 T)

TEXT BOOKS

- 1. Joseph Shigley, Charles Mischke, Richard Budynas and Keith Nisbett "Mechanical Engineering Design", 10th ed., McGraw-Hill Education, 2015
- 2. Bhandari V.B, "Design of Machine Elements", 4th ed., McGraw Hill Education India Private Limited, 2017 REFERENCES:
 - 1. Khurmi. R.S and Gupta. J. K, "A Textbook of Machine Design", S. Chand and Company Ltd., New Delhi, 2014
 - 2. Jalaludeen S.Md, "Machine Design (Volume-1)", 4th ed., Anuradha Publications, Chennai, 2011
 - 3. Sundararajamoorthy T. V. Shanmugam. N, "Machine Design", Anuradha Publications, Chennai, 2003
 - 4. Robert C. Juvinall, Kurt M. Marshek, "Machine Component Design", Wiley India Pvt Ltd., 2016
 - 5. Ganesh Babu.K, Srithar.K, "Design of Machine Elements", 2nd ed., McGraw Hill Education (India) Private Limited, 2009

	Mapping of COs with POs / PSOs													
Cos			PSOs											
	1	2	3	4	5	6	7	8	9	10	11	12	1	2
1	3												3	
2		3											3	
3			3										3	
4				2									3	
5								2						
CO (W.A)	3	3	3	2				2					3	



22MEC15 METROLOGY AND MEASUREMENTS									
	L	Т	Р	С					
	3	0	0	3					

PREREQUISITE:

- To introduce the principles of metrology and measurements
- To acquire knowledge on measurement parameters and its applications

Course Objective:

- To acquire knowledge on the concept of various measurements like linear and angular measurements
- To impart knowledge on statistical measurements and surface finish
- To gain knowledge on laser and advances in metrology system

	Course Outcomes The Student will be able to	Cognitive Level	Weightage of COs in End Semester Examination		
CO1	Apply the concept of measurement system for industrial components	Ар	30		
CO2	Apply the various measuring methods in mechanical applications	Ар	30		
CO3	Design the various components using measuring instruments	Ар	20		
CO4	Develop competence in form measurement and optical measurement methods, including 3D surface metrology	An	20		
CO5	Engage in independent study as a member of a team or individual and make effective oral presentation on measurement systems	U	Internal Evaluation		

UNIT I: MEASUREMENT SYSTEMS

(9)

General concept - units and standards - characteristics of measuring instruments - sensitivity, stability, range, accuracy and precision - static and dynamic response - repeatability, hysteresis - systematic and random errors - correction, calibration - interchangeability

UNIT II: PARAMETER MEASUREMENTS

(9

Measurement of force, torque, power using mechanical, pneumatic, hydraulic, electrical instruments - flow measurement - rotameter, pitot tube - Temperature measurement - bimetallic strip, thermocouple, electrical resistance thermometer

UNIT III: LINEAR AND ANGULAR MEASUREMENTS

(9)

Linear measuring instruments - vernier, micrometer, slip gauges, limit gauges, tool maker's microscope - interferometry, optical flats, comparators - mechanical, pneumatic, electrical applications - angular measurements - sine bar, sine center, bevel protractor, autocollimator, Angle Dekkor.

UNIT IV: FORM MEASUREMENT

(9)

Fundamentals of GD & T - Measurement of Screw Thread - Measurement of Gears - Measurement of straightness, flatness and roundness - measurement of surface finish - stylus based - Tomlinson surface meter and Taylor-Hobson Talysurf - optical measurement - light cross section method - Introduction to 3D surface metrology

UNIT V: ADVANCED METROLOGY

(9)

Precision instruments based on laser principles - interferometer - application in linear, angular measurements - Coordinate Measuring Machine (CMM) - constructional features - types, applications - computer aided inspection - Introduction to machine vision system - Demonstration of Modern Measurement System for Industrial Applications.

TEXT BOOKS:

- 1. Thomas G. Beckwith, Roy D, Marangoni, John H.Lienhard V., "Mechanical Measurements", 6th ed., Pearson Education India, 2014
- 2. Jain R.K., "Engineering Metrology", 20th ed, Khanna Publishers, 2009

- 1. Raghavendra N.V, Krishnamurthy L, "Engineering Metrology and Measurements", 1st ed., Oxford University Press, 2013
- 2. R.K.Rajput A textbook of measurement and metrology ,S.K. Kataria & Sons,2013.
- 3. Gupta.I.C., "Engineering Metrology", 10th ed., Dhanpat Rai Publications, 2013
- 4. Anand K Bewoor, Vinay A Kulkarni, "Metrology & Measurement", McGraw Hill Education, 2009
- 5. Mahajan.M, "Engineering Metrology", Dhanapat Rai publications, 2014
- 6. Tayal A.K, "Instrumentation and Mechanical Measurements", 4th ed., Galgotia Publications, 2000

Mapping of COs with POs / PSOs														
Cos	POs								PSOs					
	1	2	3	4	5	6	7	8	9	10	11	12	1	2
1	3												2	2
2		2											2	
3			2										1	
4					2									1
5					2									2
CO (W.A)	3	2	2		2								1.67	1.67



22MEC16 HEAT AND MASS TRANSFER L T P C 3 0 0 3

PREREQUISITE:

- To introduce the concept of heat conduction in various systems.
- To analyze about the internal heat generation and transient heat conduction.
- **Course Objective:**
- To acquire knowledge on convection in various systems.
- To acquire knowledge on Boiling and Condensation, radiation heat transfer.
- To learn the basic of heat exchangers, develop the basic concept, diffusion and convective mass transfer.

	Course Outcomes The Student will be able to	Cognitive Level	Weightage of COs in End Semester Examination
CO1	Apply the concept of heat transfer to calculate the rate of heat transferred through conduction and convection in various thermal systems.	Ар	40%
CO2	Numerically determine and compare the emissivity of grey bodies with that of a black body.	Ар	20%
CO3	Compare the modes of heat transfer by solving numerical problems relevant to real-time applications.	Ар	20%
CO4	Analyze the transfer of matter on a microscopic level as a result of diffusion from a region of higher concentration to lower concentration region.	An	20%
CO5	Engage in an independent study to deliver a compelling oral presentation on heat transfer modes in diverse thermal applications.	U	Internal Assessment

UNIT I: STEADY STATE HEAT CONDUCTION

(9)

Mechanisms of heat transfer - General heat conduction equation in Cartesian coordinates - One dimensional steady state heat conduction in composite and plane walls with constant thermal conductivity - critical radius of insulation - Rectangular plate fins and pin fins with uniform cross section - Efficiency and effectiveness - circumferential fins.

UNIT II - CONDUCTION WITH HEAT GENERATION

(9)

Solid cylinder with internal heat generation - Transient heat conduction - plane wall with negligible internal resistance - heat flow in an infinitely thick plate - chart solutions of transient heat conduction problems in plane wall.

UNIT III - CONVECTION

(9

Thermal and velocity boundary layer in flow over flat plate and flow through circular pipe - forced convection - correlations for flow over flat plate - flow across tube banks - correlations for flow through circular tubes - Natural convection in vertical and horizontal plates

UNIT IV - RADIATION, BOILING AND CONDENSATION

(9)

Thermal radiation - emissive power - absorption, reflection and transmission - Plank's, Wien's displacement, Stefan- Boltzmann, Kirchhoff's laws - emissivity - grey body - Radiation shields - pool boiling curve for water - boiling correlations - Nusselt's theory - condensation on vertical surfaces and horizontal tubes

UNIT V - HEAT EXCHANGERS AND MASS TRANSFER

(9)

Types of heat exchangers - overall heat transfer coefficient - fouling factors - LMTD and NTU methods - Diffusion mass transfer - Fick's law of diffusion - diffusion coefficient - equimolar counter diffusion - concentration boundary layer - governing equations - convective mass transfer correlations

TOTAL = 45 PERIODS

TEXT BOOKS

- 1. Sachdeva.R.C, "Fundamentals of Engineering Heat and Mass transfer", 6th ed., New age international publishers, 2022.
- 2. Yunus A Cengel, "Heat and Mass Transfer", 6th ed., McGraw Hill Education (India) Pvt Ltd, 2020

- 1. Kothandaraman.C.P, "Fundamentals of Heat and Mass transfer", 4th ed., New age international publishers, 2012
- 2. Nag.P.K, "Heat and Mass Transfer", 3rd ed., McGraw Hill Education, 2011
- 3. Holman.J.P, "Heat Transfer", McGraw Hill Education (India) Pvt Ltd, 2017
- 4. Incropera and Dewitt, "Fundamentals of Heat and Mass Transfer", 7th ed., Wiley India Pvt Ltd, 2013

	Mapping of COs with POs / PSOs														
COs						F	POs						PS	SOs	
	1	2	3	4	5	6	7	8	9	10	11	12	1	2	
1	3												2		
2	3												2		
3	3												2		
4		3											2		
5										2					
CO (W.A)	3	3								2			2		



22MEC17 HYDRAULICS AND PNEUMATICS L T P C 3 0 0 3

PREREQUISITE:

- To provide the knowledge on the working principles of fluid power systems.
- To study the fluids and components used in modern industrial fluid power system.
- Course Objective:

 To develop the design, construction and operation of fluid power circuits.
 - To learn the working principles of pneumatic power system and its components.
 - To provide the knowledge of trouble shooting methods in fluid power systems.

	Course Outcomes The Student will be able to	Cognitive Level	Weightage of COs in End Semester Examination
CO1	Apply the concepts of fluid power in controlling actuators/components.	АР	20
CO2	Apply the concepts of hydraulics and pneumatics to obtain automation industrial applications.	АР	40
CO3	Analyze various fluid power circuits and select suitable actuators and control components.	AN	20
CO4	Design hydraulic and pneumatic circuits to meet the given specifications.	AN/C	20
CO5	Formulate, Design, Implement, Demonstrate, Analyze a mini project relate to the course.	AN/C	Internal Assessment

UNIT I - FLUID POWER PRINICIPLES AND HYDRAULIC PUMPS

9)

Fluid power systems – Introduction to Fluid power – Advantages and Applications – Types of fluids - Properties of fluids – Basics of Hydraulics – Pascal's Law – Problems, Sources of Hydraulic power: Pumping Theory – Pump Classification – Construction, Operation, Advantages, Disadvantages and Applications

UNIT II - HYDRAULIC ACTUATORS AND CONTROL COMPONENTS

(9)

Hydraulic Actuators: Cylinders – Types and construction, Application, Hydraulic cushioning – Rotary Actuators – Hydraulic motors - Control Components: Direction Control, Flow control and pressure control valves – Types, Construction, Operation and Applications – Fluid Power ANSI Symbols

UNIT III - HYDRAULIC CIRCUITS AND SYSTEMS

(

Accumulators, Intensifiers, Industrial hydraulic circuits – Regenerative, Pump Unloading, Double-Pump, Pressure Intensifier, Sequence, Reciprocation, Synchronization, Fail-Safe, Speed Control, Deceleration circuits – Applications – Mechanical, hydraulic servo systems

UNIT IV - PNEUMATIC AND ELECTRO PNEUMATIC SYSTEMS

(9)

Properties of air – Air preparation and distribution – Filters, Regulator, Lubricator, Muffler, Air control Valves, Quick Exhaust Valves, Compressors and types, Pneumatic actuators, Design of Pneumatic circuit – classification – single cylinder and multi cylinder circuits – Cascade method – Electro Pneumatic System – Elements – timer circuits

UNIT V - TROUBLE SHOOTING AND APPLICATIONS

(9)

Installation, Selection, Maintenance, Trouble Shooting and Remedies in Hydraulic and Pneumatic systems, Design of hydraulic circuits for Drilling, Surface grinding, Press and Forklift applications – Design of Pneumatic circuits for metal working, handling, clamping counter and timer circuits – IoT in Hydraulics and pneumatics

TOTAL = 45 PERIODS

TEXT BOOKS:

- 1. Anthony Esposito, "Fluid Power with Applications", Prentice Hall, 2009.
- 2. James A. Sullivan, "Fluid Power Theory and Applications", Fourth Edition, Prentice Hall, 1997

- 1. Jagadeesha. T., "Pneumatics Concepts, Design and Applications ", Universities Press, 2015.
- 2. Joshi.P., Pneumatic Control", Wiley India, 2008.
- 3. Majumdar, S.R., "Oil Hydraulics Systems Principles and Maintenance", TataMcGraw Hill, 2001.
- 4. Shanmugasundaram.K., "Hydraulic and Pneumatic Controls". Chand & Co, 2006.
- 5. Srinivasan.R., "Hydraulic and Pneumatic Controls", Vijay Nicole Imprints, 3rd edition, 2019.

СО		POs												
	1	2	3	4	5	6	7	8	9	10	11	12	1	2
1	3												3	
2	3												3	
3		3											3	
4			3										3	
5			2						2	1	1	1	3	2
CO (W.A)	3	3	2.5						2	1	1	1	3	2



22MEP05 HEAT AND MASS TRANSFER LABORAT	ORY			
	L	Т	Р	С
	0	0	4	2

PREREQUISITE:

- To calculate the thermal conductivity of different materials.
- To analyze the efficiency of fin.

Course Objective:

- To acquire knowledge on natural convection from a vertical cylinder and forced convection inside tube.
- To identify the value of Stefan Boltzmann constant and emissivity of a grey body.
- To learn the basics of parallel and counter flow heat exchangers and to acquire knowledge on Boiling and Condensation.

	Course Outcomes The Student will be able to	Cognitive Level
CO1	Apply the concept of heat transfer to calculate the thermal conductivity of different insulating materials and heat transfer through natural and forced convection.	40%
CO2	Analyze the efficiency of fin using pin-fin apparatus and its effect on heat transfer.	20%
CO3	Analyze the radiation heat transfer in a grey body and experimentally calculate the value of Stefan - Boltzmann constant	20%
CO4	Evaluate the effectiveness of parallel and counter flow heat exchangers as well as the mechanisms of heat transfer through boiling and condensation.	20%
CO5	Engage in an independent study focusing on analyzing various heat transfer mechanisms within thermal systems.	Internal Assessment

LIST OF EXPERIMENTS

- 1. Thermal conductivity measurement using guarded plate apparatus
- 2. Thermal conductivity measurement of pipe insulation using lagged pipe apparatus
- 3. Efficiency calculation of a pin-fin apparatus
- 4. Determination of heat transfer coefficient under natural convection from a vertical cylinder
- 5. Determination of heat transfer coefficient by forced convection inside tube
- 6. Determination of Stefan Boltzmann constant
- 7. Determination of emissivity of a given grey surface
- 8. Determine the effectiveness of parallel / counter flow heat exchanger
- 9. Determination of heat flux in boiling and condensation heat transfer
- 10. Determination of thermal conductivity of insulating powder

TOTAL (P:60) = 60 PERIODS

REFERENCES:

1. Sachdeva.R.C, "Fundamentals of Engineering Heat and Mass transfer", 6th ed., New age international publishers, 2024.

	Mapping of COs with POs / PSOs													
COs						F	POs						PS	Os
	1	2	3	4	5	6	7	8	9	10	11	12	1	2
1	3												2	
2		3											2	
3		3											2	
4		3											2	
5									2					
CO (W.A)	3	3							2				2	



22MEP06 METROLOGY AND MEASUREMENTS LABOR	ATOF	RY		
	L	Т	Р	С
	0	0	4	2
PREREQUISITE:				
To massure the linear dimensions of the components				

- To measure the linear dimensions of the components.
- To identify the various gear teeth parameters.

Course Objective:

- To measure the angular dimensions of the components
- To measure the straightness, flatness of the surface
- To acquire knowledge on measurement parameters and its applications

	Course Outcomes The Student will be able to	Cognitive Level
CO1	Calibrate the measuring instruments and measure the dimension of the components	40%
CO2	Select proper instruments for measurement	20%
CO3	Calculate least count of instrument, take reading using the instrument.	20%
CO4	Determine the characteristics of instruments.	20%
CO5	Identify the surface finish of a component.	Internal Assessment

List of Experiments

- 1. Determination of Linear dimensions of a part using Vernier Caliper / Micrometer.
- 2. Determination of Linear dimensions of a part using Vernier Height Gauge and Vernier depth gauge.
- 3. Measurement of Internal Bore diameter using Digital Bore Gauge.
- 4. Measurement of Gear Tooth Dimensions using Gear Tooth vernier.
- 5. Measurement of Taper Angle using Bevel Protractor / Sine bar / Slip Gauges.
- 6. Measurement of given Component using Profile Projector.
- 7. Measurement of screw thread parameters using Tool Makers Microscope.
- 8. Measurement of straightness and flatness of surface plate using Autocollimator.
- 9. Measurement Surface Finish using surface roughness tester.
- 10. Measurement of Force /torque.
- 11. Measurement of Temperature using thermo couples.
- 12. Measurement of displacement using LVDT.

TOTAL (P:60) = 60 PERIODS

	Mapping of COs with POs / PSOs													
Cos						P	Os						PSC	Os
Cus	1	2	3	4	5	6	7	8	9	10	11	12	1	2
1	3												2	2
2		2											2	1
3			2										1	
4					2								1	2
5										2				
CO (W.A)	3	2	2		2					2			1.5	1.67



22MAN10R - COMMUNICATION AND QUANTITATIVE REASONING L T P C 1 0 2 0

PREREQUISITE: Nil

Course Objective:

- To enhance the proficiency of the students in both spoken and written communication
- To acquire skills required to solve quantitative aptitude problems

	Course Outcomes The Student will be able to	Cognitive Level	Weightage of COs in Continuous Assessment Test
CO1	Converse and draft ideas clearly and persuasively in various contexts.	U	40%
CO2	Solve quantitative aptitude problems with confidence.	Ар	30%
CO3	Draw valid conclusions, identify patterns, and solve problems.	An	30%

UNIT I - LANGUAGE BOOSTERS

(5+10)

JAM - General Topic Presentation - Group Discussion - Mock Interview - E Mail Writing - Essay writing

UNIT II – APTITUDE (5+10)

Mensuration - Area, Shapes, Perimeter - Races and Games - Data Interpretation on Multiple Charts.

UNIT III - REASONING (5+10)

Venn diagram - Syllogism - Data Sufficiency - Cubes & Embedded Images.

TOTAL (L:45) = 45 PERIODS

- 1. Rizvi, M.Ashraf. Effective Technical Communication. Tata McGraw-Hill Education, 2017.
- 2. Aggarwal R S. *Quantitative Aptitude for Competitive Examinations*. S.Chand Publishing Company Ltd(s)., 2022.
- 3. Arun Sharma. How to Prepare for Quantitative Aptitude for the CAT. Tata McGraw Hill Publishing, 2022.
- 4. Praveen R V. Quantitative Aptitude and Reasoning. PHI Learning Pvt. Ltd., 2016.

	Mapping of COs with POs / PSOs													
	POs											PS	Os	
COs	1	2	3	4	5	6	7	8	9	10	11	12	1	2
1									2	3				
2		2		2										
3		2		2										
CO (W.A)		1		1					1	1				



22MEC18 – FINITE ELEMENT ANALYSIS				
	L	Т	Р	С
	3	0	0	3
DDE DECLUCITE AU				

PRE REQUISITE : NIL

Course Objectives:

- To introduce the concepts of Mathematical Modeling and numerical solution of engineering problems
- To appreciate the use of Finite Element Method to a range of engineering problems
- To gain knowledge related to two dimensional scalar variable problems with heat transfer
- To introduce the vector variable of the axisymmetric problems and fluid mechanics
- To teach Isoparametric formulation and advanced topics in FEM

	Course Outcomes The Student will be able to	Cognitive level	Weightage of COs in End Semester Examination
CO1	Apply the finite element theory and procedures to various structural and non-structural applications	Ар	40%
CO2	Calculate the stiffness matrices and stress values in 1D and 2D elements using static/ dynamic finite element concepts	Ар	20%
CO3	Analyze the three dimensional elements using axisymmetric concepts	An	20%
CO4	Investigate and estimate the stiffness matrices of isoparametric elements using Finite Element concepts	An	20%
CO5	Solve engineering problems using the Finite Element Method, and engage independently or as a member of a team to submit the assignment	Ар	Internal Assessment

UNIT I - BASIC CONCEPTS AND 1D ELEMENTS

(9)

Basic concepts - types of analysis - general procedure for FEA - meshing - discretization - weak form - governing equations - discrete and continuous models - boundary, initial and eigen value problems - weighted residual method - Ritz method- applications - finite element modeling - coordinates - shape functions - stiffness matrix and assembly - boundary conditions - solution of equations - mechanical loads, stresses and thermal effects - bar and beam elements - one-dimensional heat transfer problems

UNIT II - 2D ELEMENTS

(9)

Finite element modeling - Poisson equation - Laplace equation - plane stress, plane strain - CST element - element equations, load vectors and boundary conditions - truss - deflection - stresses - Pascal's triangles - assembly - application in two dimensional heat transfer problems

UNIT III - AXISYMMETRIC PROBLEMS

(9

Vector variable problems - elasticity equations - axisymmetric problems - formulation - element matrices - assembly - boundary conditions and solutions - introduction to plates and shells

UNIT IV - ISOPARAMETRIC ELEMENTS

(9

Isoparametric elements - four node quadrilateral element - shape functions - Jacobian matrix - element stiffness matrix and force vector - serendipity elements - numerical integration - stiffness integration - displacement and stress calculations

UNIT V - DYNAMIC ANALYSIS

(9)

Types of dynamic analysis - general dynamic equation of motion, point and distributed mass - lumped and consistent mass - mass matrices formulation of bar and beam element - undamped - free vibration - eigen value and eigen vectors problems

TOTAL = 45 PERIODS

TEXT BOOKS

- 1. S.S. Rao, "The Finite Element Method in Engineering", 6th Edition, Butterworth-Heinemann, 2019.
- 2. J.N. Reddy, "Introduction to the Finite Element Method", 4th Edition, Tata McGrawHill, 2020.

- 1. K. Tirupathi, Chandrupatla and D. Ashok Belegundu, "Introduction to Finite Elements in Engineering", International Edition, Pearson Education Limited, 2014.
- 2. David Hutton, "Fundamentals of Finite Element Analysis", Tata McGrawHill, 2017
- 3. R. Dhanaraj and K. Prabhakaran Nair, "Finite Element Analysis", Oxford Publications, 2015.
- 4. D. Robert Cook, S. David Malkus, E. Michael Plesha, J. Robert Witt, "Concepts and Applications of Finite Element Analysis", 4th Edition, Wiley Student Edition, 2007.
- 5. P. Seshu, "Text Book of Finite Element Analysis", PHI Learning Pvt. Ltd., NewDelhi, 2012.

	Mapping of COs with POs / PSOs													
COs		PS	PSOs											
COS	1	2	3	4	5	6	7	8	9	10	11	12	1	2
1	3												3	
2	3												3	
3		3											3	
4		3		1									3	
5						1			1	2		2	3	
CO (W.A)	3	3		1		1			1	2		2	3	



22MEC19 MECHATRONICS AND INTERNET OF	THIN	GS		
	L	Т	Р	С
	3	0	0	3

PRE REQUISITE: 22MEC17

Course Objectives:

- To make students get acquainted with the sensors and the actuators in mechatronics systems
- To provide insight into the control systems in Mechatronics
- To understand the concepts and programming in PLC
- To make students familiarize with the fundamentals of IoT systems
- To inculcate skills in the design and development of mechatronics and IoT based systems

	3		
	Course Outcomes The Student will be able to	Cognitive level	Weightage of COs in End Semester Examination
CO1	Apply the concept of sensors and actuator for mechatronics application	Ар	40%
CO2	Analyze the output response of various control modes of systems	An	20%
CO3	Investigate and analyze the operations of microcontroller and PLC for mechatronics applications	An	20%
CO4	Interfacing the IoT concepts in the Mechatronics systems	Ар	20%
CO5	Engage in an independent study as a member of a team or individual and investigate, design, develop a mini-project demonstrating the Mechatronics and IoT applications	С	Internal Assessment

UNIT I - SENSORS AND ACTUATORS

(9)

Introduction to Mechatronics - emerging areas of Mechatronics - sensors and transducers - static and dynamic characteristics, transducers - resistive, capacitive, inductive and resonant, optical sensors - photodetectors - vision systems - laser - fibre optic - non-fibre optic, solid state sensors, piezoelectric and ultrasonic sensors - humidity sensor - temperature sensors - actuators - brushless permanent magnet DC motor - PM, VR and hybrid stepper motors - DC and AC servo motors

UNIT II - CONTROL SYSTEMS, MICROPROCESSOR AND MICROCONTROLLER (9)

Control systems - open and closed loop systems - automatic control of water level - analogue and digital control systems - control modes - two step, proportional, derivative, integral and PID controllers - microprocessor - architecture of 8085 microprocessor - pin configuration - architecture of 8051 microcontroller - single-chip microcontroller systems - single-board microcontroller systems - single-board computer systems - embedded systems - peripherals - typical architecture of a CAN based system

UNIT III - PROGRAMMABLE LOGIC CONTROLLER

(9)

Programmable logic controller - architecture - input / output processing - ladder diagrams - latching, sequencing, timers, counters and internal relays - data handling - selection of PLC - application of PLCs for control

UNIT IV - FUNDAMENTALS OF IOT AND CONTROLLERS

(9)

TThe Internet of Things (IoT) - introduction to the IoT framework - IoT enabling technologies - the effective implementation of IoT - foundation topics: Programming Languages: C and Python - Arduino: the Arduino Boards - Arduino peripherals- Arduino IDE - ESP series Wi-Fi module - (typical peripherals) interfacing and controlling I/O devices by Arduino: LEDs - sensor and actuator interactions

UNIT V - MECHATRONICS AND IOT CASE STUDIES

(9)

Mechatronics systems: Drone actuation and Control -Autonomous Robot with Vision System, Automotive Mechatronics: Electronic Ignition System - ABS - EBD - Adaptive Cruise Control. IoT case studies: Remote Monitoring Systems- Remotely Operated Autonomous Systems - Centralized Water Management System - IoT sensors for climate control - IoT Enabled Robotic Camera Dolly - Portable, Wireless, Interactive IoT Sensors for Agriculture - IoT Vehicle Management System with Network Selection

TEXT BOOKS:

- 1. D.A. Bradley, N.C. Burd, D. Dawson, A.J. Loader, "Mechatronics: Electronics in Products and Processes", Routledge, 2018.
- 2. S.H. Sami and G. Kisheen Rao, "The Internet of Mechanical Things: The IoT Framework for Mechanical Engineers", CRC Press, 2022.

- 1. John Billingsley, "Essentials of Mechatronics", Wiley, 2006.
- 2. David H., Gonzalo S., Patrick G.,Rob B. and Jerome H.,"IoT Fundamentals: Networking Technologies, Protocols, and Use Cases for the Internet of Things", Pearson Education, 2018
- 3. Nitin G and Sharad S, "Internet of Things: Robotic and Drone Technology", CRC Press, 2022
- 4. Newton C. Braga, "Mechatronics for The Evil Genius", McGrawHill, 2005.
- 5. Bell C., "Beginning Sensor Networks with Arduino and Raspberry Pi", Apress, 2013

	Mapping of COs with POs / PSOs													
COs	POs COs											PSOs		
COS	1	2	3	4	5	6	7	8	9	10	11	12	1	2
1	3												3	1
2		3											3	1
3		3		1									3	1
4	3												3	1
5			1	2	1				1	1	2	1	3	1
CO (W. A)	3	3	1	1.5	1				1	1	2	1	3	1



	2	2MEP07 COMPUTER AIDED ANALYSIS LABORATO	ORY	•		
			L	Т	Р	С
			0	0	4	2
PRER	EQUISITE :					
Cour	rse Objective:	 To acquire skill in finite element simulations using soft To know the steps involved in discretization of the elements To teach the steps involved in solving structus specifications To gain knowledge on modal and harmonic analysis To understand the thermal analysis with given specifications 	: CA ural	ND mo	ems	Ü
		Course Outcomes The Student will be able to		Cogn	itive I	Level
CO1	Apply the Finite the structural c	e element method to calculate the deformation and stress in omponent			Ар	
CO2	Analyze the s conditions	tatic and axi-symmetric component under the boundary			An	
CO3	Design a structer	ctural component and simulate the modal and harmonic e component			C/An	
CO4		iments to interpret the simulation results for engineering heat tions using a software tool			An	
CO5	Engage in indep	pendent study as an individual and simulate the components			An	

LIST OF EXPERIMENTS

- 1. Calculate the stress and deformation of a plate with a circular hole.
- 2. Analysis of bar (Straight, Stepped, Taper bar).
- 3. Analysis of beams (Cantilever, Simply supported, Fixed ends).
- 4. Analysis of truss component.

using software

- 5. Analysis of an Axi-symmetric component.
- 6. Modal analysis of a component.
- 7. Harmonic analysis of a component.
- 8. Thermal analysis of the components (Fin and Wall).
- 9. Thermal mixed boundary conditions (Conduction and Convection).
- 10. Contact analysis experiment of beam
- 11. Topology optimization of L brackets
- 12. Coupled field analysis

TOTAL (P:60) = 60 PERIODS

	Mapping of COs with POs / PSOs													
COs		PS	PSOs											
COS	1	2	3	4	5	6	7	8	9	10	11	12	1	2
1	3												1	3
2		3											1	3
3			3										1	3
4				3	2								1	3
5					2	1						2	1	3
CO (W.A)	3	3	3	3	2	1						2	1	3



22MEP08 MECHATRONICS AND INTERNET OF THINGS LABORATORY										
		L	Т	Р	С					
		0	0	4	2					
PRE REQUISITE : 2	2MEC17									
	To introduce the integrated approach of Mechatronics syst	ems								
	To design, model and analyze the electrical, hydraulic and p	neuma	tic sys	stems						
	with mechatronics perspective									
Course Objective:	To understand the concepts of computerized data logging s	system								
	To stimulate interfacing techniques between electromechan	nical ar	ıd							
	microcontrollers									
	 To know the fundamentals of IoT and IoT boards 									

		Course Outcomes The Student will be able to	Cognitive Level
CO1	Apply the conce	ept of fluid power systems to activate the cylinders	Ap
CO2	simulate the cyl	inder sequencing using the software tool	Ap
CO3	analyze the syst	em automation by interfacing with microcontroller and PLC	An
		ments and analyze the functioning / performance of the control g computerized data logging in mechatronics system	An
		pendent study and design and develop a program to automate es elements using IoT	An / C

LIST OF EXPERIMENTS

- 1. Manual Control of single and double acting cylinders with direction control valves using pneumatic trainer kit
- 2. Simulation of cylinder sequencing using hydraulic control by Cascade method
- 3. Pneumatic cylinder sequencing using electrical control with Internal Relay
- 4. Process control using PID controller
- 5. Control of double acting cylinder using Timer, DPDT relay with solenoid operated valves
- 6. Stepper motor interfacing using 8051 microcontroller
- 7. Process control of Automatic bottle filling system using PLC
- 8. Computerized data logging system for process control variables like level and temperature
- 9. To interface LED/Buzzer with Arduino/Raspberry Pi and write a program to turn ON LED for 1 sec after every 2 seconds.
- 10. To interface Push button/Digital sensor (IR/LDR) with Arduino/Raspberry Pi and write a program to turn ON LED when push button is pressed or at sensor detection.
- 11. Speed Torque characteristics of AC Servo motor
- 12. Design and testing of fluid power circuits to control direction, velocity and force in double acting cylinder using hydraulic trainer kit

TOTAL (P:60) = 60 PERIODS

	Mapping of COs with POs / PSOs													
COs			PS	PSOs										
COS	1	2	3	4	5	6	7	8	9	10	11	12	1	2
1	3												2	3
2	3				1								2	3
3		3											2	3
4		2		2									2	3
5			2	1	2	1			1			1	2	3
CO (W.A)	3	3	2	1.5	1.5	1			1			1	2	3



22MEX01 COMPOSITE MATERIALS				
	L	Т	Р	С
	3	0	0	3

PREREQUISITE: NIL

Course Objective:

- To introduce the fundamentals and manufacturing aspects of composite materials
- To acquire knowledge on Lamina Constitutive Equations and analysis of laminated flat plates
- To introduce the thermal analysis of various laminates
- To understand various failure criterions related to laminated plates
- To gain knowledge about thermal analysis of composites

	e Outcomes dent will be able to	Cognitive Level	Weightage of COs in End Semester Examination
CO1	Apply the rule of mixtures to predict the properties of composite materials.	Ар	20%
CO2	Analyze the mechanical properties and applications of various composites.	An	20%
CO3	Develop the role of interfaces in composite manufacturing.	Ар	20%
CO4	Make use of strength analysis techniques to predict the failure of laminated plates	Ар	20%
CO5	Evaluate the Coefficient of Thermal Expansion of composites by selecting a thermal analysis	An	20%

UNIT I- INTRODUCTION TO COMPOSITE MATERIALS

(9)

Definition - matrix materials - polymers - metals - ceramics - reinforcements - particles, whiskers, inorganic fibers, metal filaments - ceramic fibers - fiber fabrication - natural composite wood, jute - advantages and drawbacks of composites over monolithic materials - mechanical properties and applications of composites, particulate reinforced composite materials, dispersion strengthened composite, fiber reinforced composites - rule of mixtures - characteristics of fiber reinforced composites, manufacturing fiber and composite .

UNIT II - MANUFACTURING OF COMPOSITES

(9)

Manufacturing of Polymer Matrix Composites (PMCs) - handlay up, spray technique, filament winding, pultrusion, Resin Transfer Moulding (RTM) - bag moulding, injection moulding, Sandwich Mould Composites (SMC) - manufacturing of Metal Matrix Composites (MMCs) - solid state, liquid state, vapour state processing, manufacturing of Ceramic Matrix Composites (CMCs) - hot pressing - reaction bonding process - infiltration technique, direct oxidation – interfaces.

UNIT III - INTRODUCTION, LAMINA CONSTITUTIVE EQUATIONS

(9)

Lamina Constitutive Equations: Lamina Assumptions - macroscopic viewpoint - generalized Hooke's Law - reduction to Homogeneous Orthotropic Lamina - Isotropic limit case, Orthotropic Stiffness matrix (Qij), definition of stress and moment resultants - strain displacement relations - basic assumptions of laminated anisotropic plates - laminate constitutive equations - coupling - Interactions, balanced laminates, symmetric laminates, angle ply laminates, cross ply laminates - laminate structural moduli - evaluation of lamina properties from laminate tests - quasi Isotropic laminates - determination of lamina stresses within Laminates.

UNIT IV - LAMINA STRENGTH ANALYSIS AND ANALYSIS OF LAMINATED FLAT PLATES

(9)

Introduction - maximum stress and strain criteria - Von-Misses yield criterion for isotropic materials - generalized Hill'scriterion for anisotropic materials - Tsai-Hill's failure criterion for composites - tensor polynomial (Tsai-Wu) - failure criterion - prediction of laminate failure equilibrium equations of motion - energy formulations - static bending analysis -buckling analysis - free vibrations - natural frequencies .

UNIT V - THERMAL ANALYSIS

(9)

Assumption of constant Coefficient of Thermal Expansion (C.T.E.) - modification of Hooke's law - modification of laminate constitutive equations - orthotropic lamina C.T.E's - C.T.E's for special laminate configurations - unidirectional, off-axis, symmetric balanced laminates, zero C.T.E laminates, thermally quasi-isotropic laminates

TOTAL = 45 PERIODS

TEXT BOOKS

1.Malik, P.K., "Fiber Reinforced Composite: Materials, Manufacturing and Design", 3rd ed., CRC Press, 2007 2. Ronald F. Gibson, "Principles of Composite Material Mechanics", 2nd ed., CRC Press, 2007

- 1.Michael Hyer and Scott R White, "Stress Analysis of Fibre Reinforced Composite Materials", International edition, McGraw-Hill Education, 1998
- 2.Issac M. Daniel and Oril Shai, "Engineering Mechanics of Composite Materials", 2nd ed., Oxford UniversityPress, 2005
- 3.Bhagwan D. Agarwal, Lawrence J. Broutman and K. Chandrashekhara, "Analysis and Performance of Fiber Composites", 3rd ed., Wiley Publications, 2012
- 4.Mallick.P.K and Newman.S, "Composite Materials Technology: Processes and Properties", Hanser Gardner Publications,1991
- 5. Deborah D. L. Chung, "Composite Materials: Science and Applications", 2nd ed., Springer, 2012

	Mapping of COs with POs / PSOs														
Cos	Cos													PSOs	
Cos	1	2	3	4	5	6	7	8	9	10	11	12	1	2	
1	2												2		
2		2											2		
3			2										2		
4				1									2		
5					1		1	2	1	1		2	2		
CO (W.A)	2	2	2	1	1	2	1	2	1	1		2	2		



22MEX02 TOOL DESIGN				
	L	T	Р	С
	3	0	0	3

PREREQUISITE: NIL

Course Objective:

- To teach students the fundamentals of work holding devices.
- To enable the students design tools, dies, jigs and fixtures.
- To teach students to analyze and optimize an existing jigs.
- To gain knowledge about the design of various fixtures.
- To expose students to design of dies for press work and forging

	e Outcomes dent will be able to	Cognitive Level	Weightage of COs in End Semester Examination
CO1	Apply general considerations in the design of jigs and fixtures and their methods of construction.	Ар	20%
CO2	Apply principles of mechanical, pneumatic, and hydraulic clamping.	Ар	20%
CO3	Comprehend the metal cutting process and selection of appropriate tool materials	Ар	20%
CO4	Analyze the required specifications of a press for required operations	An	20%
CO5	Identify the importance of forging die design, including flow lines, parting lines, and materials for die blocks.	An	20%

UNIT I- DESIGN OF CUTTING TOOLS

(9)

Metal cutting process - selection of tool materials - design of single point and multipoint cutting tool - form tools, drills, milling cutters, broaches and chip breakers - problems on design of single point cutting tools only .

UNIT II - LOCATING AND CLAMPING METHODS

(9)

Basic principles of location - locating methods and devices - principles of clamping - mechanical, pneumatic and hydraulic actuation - clamping force analysis - design problems.

UNIT III - DESIGN OF JIGS

(9)

Types of drill jigs - general considerations in the design of drill jigs - drill bushings - types, methods of construction- simple designs of plate, channel, boxes, post, angle plate, turnovers and pot jigs.

UNIT IV - DESIGN OF FIXTURES

(9)

Design principles - types of fixtures - fixtures for machine tools: lathe, milling, boring, broaching and grinding - assembly fixtures - inspection and welding fixtures.

UNIT V - DESIGN OF DIES

(9)

Press tools - Fundamentals of die-cutting operations - Cutting action in punch and die operations - Die clearance - Blanking and Piercing Die construction - Pilots - Strippers and Pressure Pads - Press work materials - Strip layout - Design of simple progressive and compound die sets - Forging Die - Flow lines, parting lines, open and close die forging; Materials for die block.

TOTAL = 45 PERIODS

TEXT BOOKS

- 1. Donaldson, Lecain and Goold, "Tool Design", 3rd ed., Tata McGraw Hill, 2012
- 2. John G. Nee, "Tool Design", 6th ed., Society of Manufacturing Engineers, 2010

- 1. Venkataraman. K, "Design of Jigs Fixtures and Press Tools", Tata McGraw Hill, New Delhi, 2005
- 2. Joshi. P.H, "Jigs and Fixtures", 2nd ed., Tata McGraw Hill Publishing Co. Ltd., New Delhi, 2004
- 3. Elanchezhian. C, "Design of Jigs Fixtures and Press Tools", EswarPress, Chennai, 2004
- 4. Hoffman, "Jigs and Fixture Design", Thomson Delmar Learning, Singapore, 2004
- 5. VukotaBoljanovicPaquin J. R, "Die Design Fundamentals", 3rd ed., Industrial Press, 2005

	Mapping of COs with POs / PSOs														
Cos													PS	PSOs	
003	1	2	3	4	5	6	7	8	9	10	11	12	1	2	
1	2			2									2		
2		2											2		
3			2										2		
4													2		
5				2	2	1	2	1	1	1		2	2		
CO (W.A)	2	2	2	2	2	1	2	1	1	1		2	2		



22MEX03 NON TRADITIONAL MACHINING PROCESSES							
	L	Т	Р	С			
	3	0	0	3			

PREREQUISITE:

Course Objective:

To classify non-traditional machining processes and describe mechanical energy based non-traditional machining processes.

- To differentiate chemical and electro chemical energy-based processes.
- To describe thermo-electric energy-based processes
- To explain nano finishing processes.
- To introduce hybrid non-traditional machining processes and differentiate hybrid non-traditional machining processes.

	Course Outcomes The Student will be able to	Cognitive Level	Weightage of COs in End Semester Examination
CO1	Formulate different types of non-traditional machining processes and evaluate mechanical energy based non-traditional machining processes.	AP	30
CO2	Investigate the mechanisms and characteristics of mechanical energy-based processes, such as Ultrasonic Machining and Water Jet Machining.	AN	30
CO3	Compare the advantages and limitations of USM and WJM against other non-traditional methods, such as EDM or Laser Machining, with respect to specific manufacturing scenarios.	E	20
CO4	Develop criteria for selecting nano finishing processes by integrating knowledge of material properties, desired surface finish, and production volume.	AN	20
CO5	Analyse hybrid non-traditional machining processes and differentiate non- traditional machining processes.	AN	Internal Assessment

UNIT I - INTRODUCTION AND MECHANICAL ENERGY BASED PROCESSES (9)

Introduction - Need for non-traditional machining processes - Classification of non-traditional machining processes - Applications, advantages and limitations of non-traditional machining processes - Abrasive jet machining, Abrasive water jet machining, Ultrasonic machining their principles, equipment, effect of process parameters, applications, advantages and limitations.

UNIT II - CHEMICAL AND ELECTRO CHEMICAL ENERGY BASED PROCESSES (9)

Principles, equipments, effect of process parameters, applications, advantages and limitations of Chemical machining, Electro-chemical machining, Electro-chemical honing, Electro-chemical grinding, Electro chemical deburring.

UNIT III - THERMO-ELECTRIC ENERGY BASED PROCESSES (9)

Principles, equipments, effect of process parameters, applications, advantages and limitations of Electric discharge machining, Wire electric discharge machining, Laser beam machining, Plasma arc machining, Electron beam machining, Ion beam machining.

UNIT IV - NANO FINISHING PROCESSES (9)

Principles, equipments, effect of process parameters, applications, advantages and limitations of Abrasive flow machining – Chemo mechanical polishing, Magnetic abrasive finishing, Magneto rheological finishing, Magneto rheological abrasive flow finishing.

UNIT V – HYBRID NON-TRADITIONAL MACHINING PROCESSES (9)

Introduction - Various hybrid non-traditional machining processes, their working principles, equipments, effect of process parameters, applications, advantages and limitations. Selection and comparison of different non-traditional machining processes.

TOTAL = 45 PERIODS

TEXT BOOKS:

- 1. Adit han. M., "Unconventional Machining Processes", Atlantic, New Delhi, India, 2009. ISBN 13: 9788126910458
- 2. Ana nd Pandey, "Modern Machining Processes", Ane Books Pvt. Ltd., New Delhi, India, 2019.

- 1. Benedict, G.F., "Non-traditional Manufacturing Processes", Marcel Dekker Inc., New York 1987. ISBN-13: 978-0824773526.
- 2. Carl Sommer, "Non-Traditional Machining Handbook", Advance Publishing., United States, 2000, ISBN-13: 978-1575373256.
- 3. Golam Kibria, Bhattacharyya B. and Paulo Davim J., "Non-traditional Micromachining Processes: Fundamentals and Applications", Springer International Publishing., Switzerland, 2017, ISBN:978-3-319-52008-7.
- 4. Jagadeesha T., "Non-Traditional Machining Processes", I.K. International Publishing House Pvt. Ltd., New Delhi, India, 2017, ISBN-13: 978-9385909122.
- 5. Kapil Gupta, Neelesh K. Jain and Laubscher R.F., "Hybrid Machining Processes: Perspectives on Machining and Finishing", 1st edition, Springer International Publishing., Switzerland, 2016, ISBN- 13: 978-3319259208.

СО	POs												PSOs	
	1	2	3	4	5	6	7	8	9	10	11	12	1	2
1	3												2	
2		3											2	
3				3									2	
4		3											2	
5		2											2	
CO (W.A)	3	2.7		3									2	



22MEX04 - DESIGN CONCEPTS IN ENGINEERING L T P C 3 0 0 3

PREREQUISITE: NIL

Course Objective:

- To study the various design requirements and get acquainted with the processes involved in product development.
- To study the design processes to develop a successful product.
- To learn scientific approaches to provide design solutions.
- Designing solution through relate the human needs and provide a solution.
- To study the principles of material selection, costing and manufacturing in design.

	Course Outcomes The Student will be able to	Cognitive Level	Weightage of COs in End Semester Examination
CO1	Analyze the various design requirements and get acquainted with the processes involved in product development.	An	20%
CO2	Apply the design processes to develop a successful product.	Ар	20%
CO3	Apply scientific approaches to provide design solutions.	Ар	20%
CO4	Design solution through relate the human needs and provide a solution.	Cr	20%
1 (.(.)5	Apply the principles of material selection, costing and manufacturing in design.	Ар	20%

UNIT I- DESIGN TERMINOLOGY

(9)

Definition-various methods and types of design-importance of product design-various design projectsmorphology of design-requirements of a good design-design guidelines-design catalogs-codes and standardsdesign product and process cycles-bench marking.

UNIT II - INTRODUCTION TO DESIGN PROCESSES

(9)

Basic modules in design process-scientific method and design method- identification, importance of problem - structured problem, real life problem- information gathering -customer requirements- Quality Function Deployment (QFD)- Detail design and engineering drawings-prototyping and testing-Design for X.

UNIT III - CREATIVITY IN DESIGN

(9)

Creativity and problem solving-vertical and lateral thinking-invention, innovation, diffusion-psychological view, mental blocks- Creativity methods-brainstorming, mind map, concept map-Theory of innovative problem solving (TRIZ) –Axiomatic design.

UNIT IV - HUMAN AND SOCIETAL ASPECTS IN PRODUCT DEVELOPMENT

(9)

Human factors in design, ergonomics, user friendly design-Aesthetics and visual aspects - environmental aspects-marketing aspects-team aspects-legal aspects-presentation aspects

UNIT V - MATERIAL AND PROCESSES IN DESIGN

(9)

Material selection for performance characteristics of materials-selection for new design substitution for existing design-economics of materials-selection methods-recycling and material selection-types of manufacturing process, process systems-Design for Manufacture (DFM)-Design for Assembly (DFA).

TOTAL (L:45) = 45 PERIODS

TEXT BOOKS:

- 1. Dieter. G. N., Linda C. Schmidt, "Engineering Design", McGraw Hill, 2013.
- 2. Horenstein, M. N., Design Concepts for Engineers, Prentice Hall, 2010.

- 1. Edward B. Magrab, Satyandra K. Gupta, F. Patrick McCluskey and Peter A. Sandborn, "Integrated Product and Process Design and Development", CRC Press, 2009.
- 2. Sumesh Krishnan and MukulSukla, Concepts in Engineering Design, Notion Press, 2016.

	Mapping of COs with POs / PSOs													
	POs												PS	Os
COs	1	2	3	4	5	6	7	8	9	10	11	12	1	2
1	2	3		1									3	
2	3		1										2	
3	2		3	1									2	
4		2	3		1								1	
5										1	2	2	1	
CO (W.A)	2.3	2.5	2.3	2.0	1.0					1.0	2.0	2.0	1.8	

22MEX05 DESIGN OF TRANSMISSION SYSTEMS L T P C 2 1 0 3

PREREQUISITE: 22MEC14

- To understand and apply the fundamental design principles
- To analyze complex gear drive problems

Course Objective:

- To design and draft gearbox layouts
- To evaluate mechanical power transmission systems
- To implement standards and regulations

	Course Outcomes The Student will be able to	Cognitive Level	Weightage of COs in End Semester Examination
CO1	Apply fundamental design principles to calculate the parameters for various gear drives, belt drives, chain drives, clutches, and brakes.	Ар	20%
CO2	Analyze complex problems related to spur, helical, bevel and worm gear drives by considering factors like materials, loads, stresses and efficiency.	An	40%
CO3	Design the multistage gear box and draft the kinematic arrangement and ray diagram.	An/E	20%
CO4	Evaluate various mechanical power transmission systems, including belts, chains, gears, gearboxes, clutches, and brakes by using engineering principles and manufacturer data	E	20%
CO5	Implement standards, codes, and regulations in transmission system design.	U/Ap	Internal Assessment

UNIT I - DESIGN OF FLEXIBLE POWER TRANSMISSION SYSTEMS

(6+3)

Design flat belt and V belt drive based on manufacturer's catalogue- design of transmission chains and sprockets. Introduction to timing belt and silent chain.

UNIT II - SPUR GEARS AND HELICAL GEARS

(6+3)

Gear materials- design of straight tooth spur gear & Parallel axis helical gears based on speed ratio, number of teeth, Fatigue strength, Factor of safety, Strength and wear considerations. Forces on teeth-stresses on teeth-gear failures-Helical gear-Module-Normal and transverse, Equivalent number of teeth.

UNIT III - BEVEL AND WORM GEARS

(6+3)

Straight bevel gear: Gear materials - tooth terminology - tooth forces and stresses - Design of straight bevel gears based on speed ratio, number of teeth, Fatigue strength, Factor of safety, Strength and wear considerations - Worm gear: Gear materials -tooth terminology, Thermal capacity, Forces and stresses, efficiency, design of worm gear drive by checking surface and bending stresses.

UNIT IV - DESIGN OF GEAR BOXES

(6+3)

Gear boxes - speed selection - geometric progression - standard step ratio - ray diagram, kinematic layout - design of multistage multi speed constant mesh gear boxes. Introduction to automobile gear box design.

UNIT V - MOTION CONTROL: CLUTCHES AND BRAKES

(6+3)

Clutches - types - materials - design of single plate, multi plate and cone clutches - brakes - types - friction materials - design of single block brake, simple band brake, and internal expanding brake. Introduction to Design of Disc brake.

TOTAL (L:30 +T:15) =45 PERIODS

SI.No	Practice Titles	Unit
1	Flat belt and V belt drive	1
2	Design of straight tooth spur gear	1
3	Design of straight bevel gears	3

TEXTBOOKS:

- 1. Joseph Shigley, Charles Mischke, Richard Budynas and Keith Nisbett "Mechanical Engineering Design", 10th ed., Tata McGraw-Hill, 2015
- 2. Bhandari V.B, "Design of Machine Elements", 4th ed., Tata McGraw-Hill Book Co, 2017

- 1. Jalaludeen S.Md, "Machine Design (Volume-2)", 4th ed., Anuradha Publications, Chennai, 2012
- 2. Robert C. Juvinall, Kurt M. Marshek, "Machine Component Design", Wiley India Pvt Ltd., 2016
- 3. Sharma P. C, Aggarwal D. K., "A Textbook of Machine Design" S K Kataria & Sons-New Delhi, 2013
- 4. Spotts M. F, Shoup T. E, Hornberger L.E, David O. Kazmer, "Design of Machine Elements", 8th ed., Pearson India, 2006
- 5. Sundararajamoorthy T. V, Shanmugam .N, "Machine Design", Anuradha Publications, Chennai, 200

	Mapping of COs with POs / PSOs														
Coo		POs													
Cos	1	2	3	4	5	6	7	8	9	10	11	12	1	2	
1	3												3		
2		3											3		
3			3										3		
4			3										3		
5						2		2							
CO (W.A)	3	3	3			2		2					3		



22MEX06 - AUTOMOBILE ENGINEERING				
	L	Т	Р	С
	3	0	0	3

PREREQUISITE: NIL

Course Objective:

- To introduce the types of automobiles, structure and construction details
- To acquire knowledge on engine auxiliary system and ignition systems
- To know about the engine transmission systems
- To learn the working principle of steering, brakes and suspension systems
- To introduce the types of emissions in automobiles, emission control techniques and advanced technologies

	Course Outcomes The Student will be able to	Cognitive Level	Weightage of COs in End Semester Examination
CO1	Apply the working concept of cooling and lubrication system in internal combustion engines	Ар	30%
CO2	Apply the design concept in clutch, gear box and other transmission systems.	Ар	30%
CO3	Analyze the performance of steering, braking and suspension systems.	An	20%
CO4	Analyze the emission norms and safety systems in automobile.	An	20%
CO5	Seminar presentation in the recent technologies in automobiles	U	Internal Assessment

UNIT I - VEHICLE STRUCTURE AND ENGINE COMPONENTS

(9)

Types of automobiles - vehicle construction and layouts - chassis - frame and body - Vehicle aerodynamics, resistances and moments - components of IC engines- their forms, functions and materials - cooling system - lubrication system.

UNIT II - ENGINE AUXILIARY SYSTEMS

(9)

Fuel supply system, Simple Carburetor - electronically controlled gasoline injection system for SI engines - Mono point and multi point fuel injection system - electronically controlled diesel injection system - rotary distributor type, CRDI, unit injector system - Ignition system - battery coil ignition system, magneto coil ignition system, electronic coil ignition system (Transistorized coil ignition system, capacitive discharge ignition system) - Turbo charger - super charger - electronic engine management system

UNIT III - TRANSMISSION SYSTEMS

(9)

Clutch - Types and construction - single plate, multi plate, diaphragm clutch - types of gear boxes - sliding mesh, constant mesh, synchromesh - gear shifting mechanism - overdrive - transfer box- fluid flywheel - torque converter - propeller shaft - slip joint - universal joint - differential - Hotchkiss drive and torque tube drive.

UNIT IV - STEERING, BRAKES AND SUSPENSION SYSTEMS

(9)

Principle of steering - steering geometry - steering linkages - steering gear box - power steering - Direct adaptive steering - brakes - types and construction - drum brake, disc brake, pneumatic braking system, hydraulic braking system, anti lock braking system (ABS) - types of front and rear axle - suspension system - types and construction - coil spring, leaf spring, stabilizer bars- air suspension -shock absorber

UNIT V - EMISSION CONTROL, SAFETY SYSTEMS

(9)

Automobile emissions - standards - Control techniques - exhaust gas recirculation - 3 way catalytic converter - Safety standards for automobiles - seat belts - air bags -Electronic Brake Distribution (EBD) - Electronic Stability Program (ESP) - Traction Control System (TCS) - Global Positioning System (GPS) - Collision avoiding system, low tire pressure warning system, driver information system. Blind spot detection and warning.

TOTAL (L:45) = 45 PERIODS

TEXT BOOKS:

- 1. Babu.A.K and Ajit Pal Singh, "Automobile Engineering", 1st ed., S.Chand Publications, 2014
- 2. Kirpal Singh, "Automobile Engineering Vol.1 and 2", Standard Publishers, New Delhi, 2021

- 1. William H. Crouse and Donald L Anglin, "Automotive Mechanics", McGraw Hill Education (India) Private Limited, 10th Edition, 2017
- 2. Rajput.R.K, "A textbook Automobile Engineering" Laxmi Publishers, 3rd ed., New Delhi, 2018
- 3. Ramakrishna K, "Automobile Engineering", Prentice Hall India Learning Private Limited, 2012
- 4. Srinivasan.S, "Automotive Mechanics", 2nd ed., McGraw Hill Education (India) Private Limited, 2017
- 5. Jain K.K and Asthana.R.B, "Automobile Engineering", 1st ed., McGraw Hill Education Pvt. Ltd., 2017

	Mapping of COs with POs / PSOs														
POs														Os	
COs	1	2	3	4	5	6	7	8	9	10	11	12	1	2	
1	2												1		
2	2												1		
3		1													
4		1													
5										1					
CO (W.A)	2	1								1			1		



22MEX07 INDUSTRIAL LAYOUT DESIGN AND SAFETY L T P C 3 0 0 3

PREREQUISITE: NIL

Course Objective:

- To introduce the industrial facility layout design principles, process and material flow analysis and product and equipment analysis.
- To learn the facilities layout design algorithms and selecting appropriate software.
- To study the facilities layout problem modelling tools and algorithms for production, warehouse, and material handling.
- To learn the safety planning and management principles in industries.
- To learn the various safety management approaches in industries.

	e Outcomes dent will be able to	Cognitive Level	Weightage of COs in End Semester Examination
CO1	Analyze industrial facility layout design principles, process and material flow analysis and product and equipment analysis.	An	20%
CO2	Apply the engineering design problem approach to analyze products, select equipment and analyze space requirements and availability.	Ар	20%
CO3	Upgrade safety developmental programs by implementing safety procedures, arrangements, and performance measures.	Ар	20%
CO4	Evaluate safety performance by understanding accidents, occupational health, and industrial hygiene.	An	20%
CO5	Illustrate the various safety management approaches in industries.	An	20%

UNIT I- INTRODUCTION

(9)

Industrial Facility Layout: Definition, Types of Layout Problems, Engineering Design Problem Approach – Product Analysis, Equipment Selection, Personnel Requirement Analysis, Space Requirement and Availability – Process and Material Flow Analysis, Data Requirement for Layout Decisions, Tools for Presenting Layout Designs.

UNIT II - FACILITIES LAYOUT DESIGN & ALGORITHMS

(9)

Traditional Approaches to Facility Layout, Systematic Layout Planning, Special Considerations in Office Layout, Engineering Design Problem Approach, Code Compliance, OSHA, ADA Regulations, and Other Considerations in Facility Design – Algorithms for the Layout Problem, Construction Algorithms, Improvement Algorithms, Hybrid Algorithms, Layout Software (CRAFT, BLOCPLAN, PFAST, Layout-iQ, VIP-PLANOPT, Factory CAD, Factory FLOW, Plant Simulation)

UNIT III - FACILITIES LAYOUT PROBLEM MODELS & ALGORITHMS

(9)

Models for the Layout Problem, Generic Modeling Tools, Models for the Single-Row Layout Problem, Models for the Multi row Layout Problem with Departments of Equal and Unequal Area – Material Handling, Principles, Types, Models for Material-Handling System Design – Storage and Warehousing, Warehouse Functions, Warehouse Design and Operation.

UNIT IV - SAFETY PLANNING & MANAGEMENT

(9)

Introduction: Elements of Safety Programming, Safety Management. Upgrading Safety Developmental Programs: Safety Procedures, Arrangements and Performance Measures, Education, Training and Development in Safety. Safety Performance: An Overview of an Accident, Occupational Health and Industrial Hygiene. Understanding the Risks: Prevention of Accidents Involving Hazardous Substances. Indian Factories Act 1948 for Health and Safety.

UNIT V - APPROACHES IN SAFETY MANAGEMENT

(9)

Safeguarding against Common Potential Hazards: Trips, Slips and Falls, Preventing Electrocution, Static Electricity, Hazardous Energy Control. Specific Hazard Control Measures: Forklift Hazard Control, Tractor Hazard Control. Safe Handling and Storage: Material Handling, Compressed Gas Cylinders, Corrosive Substances, Hydrocarbons, Waste Drums and Containers.

TOTAL (L:45) = 45 PERIODS

TEXT BOOKS

- 1. Sunderesh S. Heragu, "Facilities Design", 3rd Edition, CRC Press Taylor & Francis Group, 2008.
- 2. L. M. Deshmukh, "Industrial Safety Management: Hazard Identification and Risk Control", Tata McGraw-Hill Publishing

Co. Ltd., 2005.

- 1.EricTeicholz, "Facility Design and Management Handbook", Tata McGraw-Hill Publishing Co. Ltd., 2001.
- 2.James A. Tompkins, John A. White, Yavuz A. Bozer, and J. M. A. Tanchoco, "Facilities Planning", 4th Edition, John Wiley &Sons, 2010.
- 3.Matthew P. Stevens and Fred E. Meyers, "Manufacturing Facilities Design and Material Handling", 5th Edition, Purdue University Press, 2013.
- 4. Charles D. Reese, Occupational Health and Safety Management: A Practical Approach, CRC Press, 2003.
- 5.JMaiti, Pradip Kumar Ray, Industrial Safety Management: 21st Century Perspectives of Asia, Springer, 2017.
- 6.Industrial Hazard and Safety Handbook: (Revised impressionby Ralph W King and John Magid | 24 September 2013

				Ma	pping	of CO	s with	POs / P	SOs					
Coc	Cos POs													
COS	1 2 3 4 5 6 7 8 9 10 11 12												1	2
1	1	2	2										2	
2													2	
3													2	
4				2									2	
5						3		3	2	1	1	3	2	
CO (W.A)	1	2	2	2		3		3	2	1	1	3	2	



22MEX08 – MODERN ROBOTICS				
	L	Т	Р	С
	3	0	0	3

PREREQUISITE:

- To introduce definition, history of robotics and robot anatomy.
- To learn the simulation of robot kinematics
- **Course Objective:**
- To study the grasping and manipulation of robots.
- To study about mobile robot and manipulation.
- To study the applications of industrial, service, domestic robots.

	Outcomes dent will be able to	Cognitive Level	Weightage of COs in End Semester Examination
CO1	Apply the definition, history of robotics and robot anatomy.	Ар	20%
CO2	Design and Develop the simulation of robot kinematics	An	20%
CO3	Optimize ethical knowledge in the grasping and manipulation of robots.	An	40%
CO4	Establish real time working about mobile robot and manipulation.	Ар	20%
CO5	Manipulate the applications of industrial, service, domestic robots.	An/ Cr	Internal Assessment

UNIT I - INTRODUCTION

(9)

Robot: Definition, History of Robotics, Robot Anatomy, Co-ordinate systems, types and classification, Configuration space and degrees of freedom of rigid bodies and robots, Configuration space topology and representation; configuration and velocity constraints; task space and workspace, Rigid-body motions, rotation matrices, angular velocities, and exponential coordinates of rotation, Homogeneous transformation matrices.

UNIT II - SIMULATION OF ROBOT KINEMATICS

(9)

Robot kinematics, Forward and inverse kinematics (two three four degrees of freedom), Forward and inverse kinematics of velocity, Homogeneous transformation matrices, translation and rotation matrices Dennavit and Hartenberg (D-H) transformation, Dynamics of Open Chains, Trajectory Generation, motion planning, robot control: First- and second-order linear error dynamics, stability of a feedback control system. Sensors- Infrared, Temperature, Proximity, Ultrasonic, Gyroscope, Hall effect and Light sensor.

UNIT III - GRASPING AND MANIPULATION OF ROBOTS

(9)

Kinematics of contact, contact types (rolling, sliding, and breaking), graphical methods for representing kinematic constraints in the plane, and form-closure grasping, Coulomb friction, friction cones, graphical methods for representing forces and torques in the plane, End effectors, grippers, types of gripper, gripper force analysis, and examples of manipulation and grasping.

UNIT IV - MOBILE ROBOTS

(9)

Mobile robot, Wheeled Mobile Robots: Kinematic models of omnidirectional and non-holonomic wheeled mobile robots, Controllability, motion planning, feedback control of non-holonomic wheeled mobile robots; odometry for wheeled mobile robots; and mobile manipulation. Reference Trajectory generation, feed forward control. Mobile Robots applications and case studies on aerospace, medical, chemical industry, UAV's & UGV's triage and surveillance.

UNIT V - APPLICATIONS OF ROBOTS

(9)

Application of robotic: industrial robots, Service robots, domestic and house hold robots, Medical robots, military robots, agricultural robots, space robots, Aerial robotics Role of robots in inspection, assembly, material handling, underwater, space and healthcare. Case studies on mobile manipulator, transportation and picking areas.

TOTAL (L:45) = 45 PERIODS

TEXT BOOKS:

- 1. Modern Robotics: Mechanics, Planning, and Control, by Kevin M. Lynch , Frank C. Park , Cambridge University Press; 1st edition (25 May 2017), ISBN-10: 110715
- 2. Modern Robotics: Mechanics, Systems and Control, by Julian Evans, Larsen and Keller Education (27 June 2019), ISBN-10: 1641720751

REFERENCES:

- 1. Modern Robotics: Designs, Systems and Control, by Jared Kroff, Willford Press (18 June 2019)ISBN-10: 1682856763
- Advanced Technologies in Modern Robotic Applications, by ChenguangYang, Hongbin Ma, Mengyin Fu, Springer; Softcover reprint of the original 1st ed. 2016 edition (30 May 2018), ISBN - 10:981109263X
- 3. Modern Robotics: Building Versatile Machines, by Harry Henderson, Facts On File Inc; Illustrated edition (1 August 2006), ISBN-10: 0816057451
- 4. Artificial Intelligence for Robotics, by Francis X. Govers, Packt Publishing Limited; Standard Edition (30 August 2018), ISBN-10: 1788835441
- 5. Modern Robotics Hardcover by Lauren Barrett (Editor), Murphy & Moore Publishing (1 March 2022), ISBN-10: 1639873732

	Mapping of COs with POs / PSOs														
	POs														
COs	1	2	3	4	5	6	7	8	9	10	11	12	1	2	
1	3												2		
2					2										
3			3												
4												3			
5								3							
CO (W.A)	3		3		2			3				3	2		

Gn

22MEX11 - AUTOMOTIVE MATERIALS, COMPONENTS, DESIGN AND TESTING L T P C 2 0 2 3

PREREQUISITE: Nil

Course Objective:

- To analyze and prioritize functional requirements of engine components while critically assessing suitable materials for optimal performance
- To design cylinder and piston components
- To design connecting rod and crank shaft
- To design of flywheel and valve train
- To describe the Engine Testing cycles, Emission measurement technologies

	Course Outcomes The Student will be able to	Cognitive Level	Weightage of COs in End Semester Examination
CO1	Apply knowledge to select suitable materials for various engine components based on their functional requirements.	Ар	20%
CO2	Design the cylinder and piston components considering engineering principles and material properties.	С	30%
CO3	Apply analytical skills to design a connecting rod and crankshaft under different loading conditions.	С	30%
CO4	Design a flywheel and valve train design to meet specified performance criteria.	С	20%
CO5	Demostrate the engine testing procedures and current standards followed in India for engine testing.	U	Internal Assessment

UNIT - I FUNCTIONAL REQUIREMENTS OF ENGINE COMPONENTS AND (6) SUITABLE MATERIALS

Functional requirements of engine components – Piston, piston pin, cylinder liner, connecting rod, crank shaft, valves, spring, engine block, cylinder head, and flywheel. Suitable materials for engine components.

UNIT - II DESIGN OF CYLINDER AND PISTON COMPONENTS (6)

Design of cylinder, cylinder head, piston, piston rings and piston pin

UNIT - III DESIGN OF CONNECTING ROD AND CRANK SHAFT (6)

Design of connecting rod – Shank design – small end design – big end design – bolts design. Design of overhang crank shaft under bending and twisting – Crank pin design – Crank web design – Shaft design.

UNIT – IV DESIGN OF FLYWHEEL AND VALVE TRAIN (6)

Design of valve – inlet valve – exhaust valve - Valve springs – Camshafts – SOHC & DOHC– tappet – rocker arm. Determination of mass of flywheel for a given coefficient of fluctuation of speed. Design of flywheel - rim - hub – arm.

UNIT - V ENGINE TESTING (6)

Engine test cycles – Worldwide harmonized Light-duty vehicles Test Cycles ((WLTC) – World Harmonized Stationary Cycle (WHSC) – World Harmonized Vehicle Cycle (WHVC) – Nonroad Transient Cycle (NRTC) – ISO 8178. Dynamometer - Chassis dynamometer - transient dynamometer. Emission measurement technologies and instruments - NO_X – Smoke – Particulate matter – CO – CO_2 - HC.-Particle counter, Current Standards followed in India for Engine Testing.

EXPERIMENTS

- 1. Design and animate Piston Cylinder assembly and motion study using CAD software.
- 2. Design and simulate Connecting rod and crank shaft
- 3. Design flywheel and valve
- 4. Design and simulate Two Cylinder Engine assembly using CAD software.
- 5. Conduct the engine performance test
- Conduct the emission test

TOTAL (L:30 + P:30) = 60 PERIODS

TEXT BOOKS:

- 1. Khurmi. R.S. & Gupta. J.K., "A text book of Machine Design", Eurasia Publishing House (Pvt) Ltd, 2001.
- 2. The Automotive Chassis: Volume 1: Components Design (Mechanical Engineering Series) by Giancarlo Genta and Lorenzo Morello | 24 December 2019

REFERENCES:

- 1. Hiroshima Yamagata, "The science and technology of materials in automotive engines", Woodhead Publishing Limited, Cambridge, England.
- 2. Jain.R.K, "Machine Design", Khanna Publishers, New Delhi, 2005
- 3. Manufacturing Automotive Components from Sustainable Natural Fiber Composites (SpringerBriefs in Materials) by Lobna A. Elseify, Mohamad Midani, et al. | 9 August 2021
- 4. Mechanical and Materials Engineering of Modern Structure and Component Design (Advanced Structured Materials Book 70) by Andreas Öchsner and Holm Altenbach | 6 June 2015
- 5. Advanced Technology for Design and Fabrication of Composite Materials and Structures: Applications to the Automotive, Marine, Aerospace and ... Applications of Fracture Mechanics) by George C. Sih, Alberto Carpinteri, et al. | 15 December 2010

	Mapping of COs with POs / PSOs														
	POs													Os	
COs	1	2	3	4	5	6	7	8	9	10	11	12	1	2	
1	3														
2	3	3											3		
3	3	3											3		
4	3	3											3		
5							3	3							
CO (W.A)	3	3					3	3					3		

gn

22MEX12 - CONVENTIONAL AND FUTURISTIC VEHICLE TECHNOLOGY L T P C 3 0 0 3

PREREQUISITE:Nil

• To determine the number of stages/plates required

- To learn various advanced combustion technologies and its benefits
- To learn the methods of using low carbon fuels and its significance
- To analyze the advanced engine technologies
- To apply advanced principles of drivetrain technology in diverse operational scenarios
- To study the application of fuel cell technology in automotives

	Course Outcomes The Student will be able to	Cognitive Level	Weightage of COs in End Semester Examination
CO1	Apply combustion technology principles to analyze and optimize Spark Ignition and Compression Ignition combustion processes.	Ар	20%
CO2	Evaluate and apply low carbon fuel technologies such as Alcohol Fuels, Methane, and Hydrogen for automotive applications.	E	20%
CO3	Apply advanced engine technologies in engine design and performance optimization.	Ар	30%
CO4	Analyze the design and performance challenges of hybrid and pure electric vehicles to propose solutions for efficiency improvements.	An	30%
CO5	Demonstrate the advancements and operational principles of fuel cell technology for automotive applications and their road map to market integration.	U	Internal Assessment

UNIT - I COMBUSTION TECHNOLOGY

Course Objective:

(9)

Spark Ignition combustion, Compression Ignition Combustion, Conventional Dual Fuel Combustion, Low Temperature Combustion Concepts— Controlled Auto Ignition, Homogeneous Charge Compression Ignition, Premixed Charge Compression Ignition, Partially Premixed Compression Ignition, Reactivity Controlled Compression Ignition, Gasoline Direct Injection Compression Ignition.

UNIT - II LOW CARBON FUEL TECHNOLOGY

(9)

Alcohol Fuels, Ammonia Fuel and Combustion, Methane Technology, Dimethyl Ether, Hydrogen Fuel Technology, Challenges, and way forward

UNIT - III ADVANCED ENGINE TECHNOLOGY

(9)

Gasoline Direct Injection, Common Rail Direct Injection, Fixed Geometry Turbocharger, Variable Geometry Turbocharger (VGT), Variable Compression Ratio Turbocharged Engines, Electric Turbochargers, Variable valve timing (VVT), Intelligent Cylinder De-activation, After Treatment Technologies, Electric Exhaust Gas Recirculation, recent Engine Management System architecture

UNIT - IV ADVANCED DRIVE TRAIN TECHNOLOGY

(9)

Automatic Planetary Gearbox, Torque Converter, Fluid Coupling, Continuously Variable Transmission (CVT), Automated Manual Transmission (AMT), Dual clutch transmission (DCT)/ Direct Shift Gearbox (DSG), Intelligent Manual Transmission (IMT) / Clutch-less Transmission, Limited Slip Differential

UNIT - V FUEL CELL TECHNOLOGY

(9)

Fuel cells for automotive applications - Technology advances in fuel cell vehicle systems - Onboard hydrogen storage - Liquid hydrogen and compressed hydrogen - Metal hydrides, Fuel cell control system - Alkaline fuel cell - Road map to market.

TOTAL(L:45) = 45 PERIODS

TEXT BOOKS:

- 1. Mehrdad Ehsani, Yimi Gao, Sebastian E. Gay, Ali Emadi, Modern Electric, Hybrid Electric and Fuel Cell Vehicles: Fundamentals, Theory and Design, CRC Press, 2004
- 2. Rakesh Kumar Maurya, Characteristics and Control of Low Temperature Combustion Engines. ISBN 978-3-319-68507-6, SPRINGER

- 1. Iqbal Hussein, Electric and Hybrid Vehicles: Design Fundamentals, CRC Press, 2003.
- 2. James Larminie, John Lowry, Electric Vehicle Technology Explained, Wiley, 2003
- 3. Rand D.A.J, Woods, R & Dell RM Batteries for Electric vehicles, John Wiley & Sons, 1998
- 4. Iqbal Hussein, Electric and Hybrid Vehicles: Design Fundamentals, CRC Press, 2003.
- 5. James Larminie, John Lowry, Electric Vehicle Technology Explained, Wiley, 2003

	Mapping of COs with POs / PSOs														
	POs													PSOs	
COs	1	2	3	4	5	6	7	8	9	10	11	12	1	2	
1	3												3		
2	3	3											3		
3	3												3		
4	3	3											3		
5							3								
CO (W.A)	3	3					3						3		



22MEX13 -RENEWABLE POWERED OFF HIGHWAY VEHICLES AND EMISSION CONTROL TECHNOLOGY

L	Т	Р	С
3	0	0	3

PREREQUISITE: Nil

• To study the low and zero carbon fuels suitability and methods of use in off-road vehicles

• To learn and understand the green energy production methodologies and its use in off-road vehicle categories

- To learn various fuel cell types and its suitability in off-highway vehicles applications
- To illustrate the impact of in-cylinder technologies on engine out emissions control
- To study the existing after-treatment technologies used in off-highway vehicle applications

	Course Outcomes The Student will be able to	Cognitive Level	Weightage of COs in End Semester Examination
CO1	Analyze the suitability and technologies of low and zero carbon fuels for powering off-road vehicles.	An	20%
CO2	Apply solar and hydrogen technologies to develop green energy solutions for off-highway vehicles.	Ар	30%
CO3	Evaluate the design and application of fuel cells for off-highway vehicle power systems.	E	30%
CO4	Analyze the effectiveness of in-cylinder treatment technologies in reducing engine emissions.	An	20%
CO5	Demonstrate the principles and applications of after- treatment technologies in emission control for off- highway vehicles.	U	Internal Assessment

UNIT - I LOW AND ZERO CARBON FUELS POWERED OFF-HIGHWAY VEHICLES (9)

Ethanol, Methanol, Butanol, Biodiesel, Compressed natural gas, liquefied natural gas, Dimethyl ether, Polyoxymethylene Dimethyl Ether, Ammonia and Hydrogen Fuels suitability, methods, and technologies for powering off-road vehicles.

UNIT – II GREEN ENERGY POWERED OFF-HIGHWAY VEHICLES (9)

Solar Technology for Green Electricity, Green Electricity for Hydrogen Production, Hydrogen Smart Grid Technologies, Hydrogen to ICE powered vehicles, Hydrogen to Fuel Cell Powered Vehicles.

UNIT – III FUEL CELL POWERED OFF-HIGHWAY VEHICLES (9)

Fuel Cell, Types, Applications, Fuel Cell Requirement, Sizing and Design for Off-Highway applications, Merits and Demerits, Pathway to overcome the limitations. Scope of the fuel cell research on Off-road vehicle applications.

UNIT – IV IN-CYLINDER TREATMENT TECHNOLOGIES (9)

Low temperature Combustion Modes - Homogeneous Charge Compression Ignition, Premixed- Charge Compression Ignition, Reactivity Controlled Compression Ignition, Gasoline Direct Injection Compression Ignition, Water Injection Technologies.

Course Objective:

UNIT - V AFTER TREATMENT TECHNOLOGIES

(9)

Diesel Oxidation Catalyst, Diesel Particulate Filter, Selective Catalytic Reduction, Ammonia slip / clean up catalyst. CO2 absorption techniques, Waste Heat Recovery and Organic Rankine Cycle.

TOTAL(L:45) = 45 PERIODS

TEXT BOOKS:

- 1. John Twidell, and Tony Weir. Renewable Energy Sources 3rd Edition 2015
- 2. Rakesh Kumar Maurya, Characteristics and Control of Low Temperature Combustion Engines.

- 1. Daniel J Holt. Fuel Cell Powered Vehicles: Automotive Technology of the Future. Society of Automotive Engineers, 2001 Technology & Engineering,
- 2. W. Addy Majewski, Magdi K. Khair. Diesel Emissions and Their Control.
- 3. Toward Zero Carbon: The Chicago Central Area DeCarbonization Plan by Adrian Smith and Gordon Gill | 1 June 2011
- 4. Transportation in a Net Zero World: Transitioning Towards Low Carbon Public Transport (Green Energy and Technology) by Kathryn G. Logan, Astley Hastings, et al. | 7 April 2022
- 5. The Political Economy of Low Carbon Transformation: Breaking the habits of capitalism (Routledge Studies in Low Carbon Development) by Harold Wilhite | 21 December 2017

	Mapping of COs with POs / PSOs														
COs	POs													PSOs	
	1	2	3	4	5	6	7	8	9	10	11	12	1	2	
1	3	3											3		
2	3												3		
3	3	3											3		
4	3	3											3		
5							3								
CO (W.A)	3	3					3						3		



22MEX14 - VEHICLE HEALTH MONITORING, MAINTENANCE AND SAFETY L T P C 3 0 0 3

PREREQUISITE: Nil

To learn the fundamentals of vehicle maintenance, including diagnostics, service intervals, and international safety standards

• To acquire knowledge on vehicle maintenance principles and advanced diagnostic technologies to service power train and vehicle systems.

Course Objective: • To analyze the stresses acting on the temporary and permanent joints

- To apply machine learning techniques to improve electronic fuel injection and engine management systems
- To study and understand the simulation of safety concepts

	Course Outcomes The Student will be able to	Cognitive Level	Weightage of COs in End Semester Examination			
CO1	Apply knowledge of vehicle maintenance principles and advanced diagnostic technologies to service power train and vehicle systems	Ар	40%			
CO2	Analyze and implement maintenance strategies for vehicle systems, including power train components and vehicle systems					
CO3	Analyze safety concepts, including active and passive safety systems, collision warning systems, and object detection mechanisms	An	20%			
CO4	Apply machine learning techniques to enhance electronic fuel injection and engine management services	Ар	20%			
CO5	Implement maintenance practices for ensuring optimal vehicle handling and safety	U/Ap	Internal Assessment			

UNIT - I INTRODUCTION

Need for maintenance – importance, classification of maintenance work-basic problem diagnosis. maintenance of vehicle systems – power pack, tyres, safety systems. scheduled maintenance services – service intervals – on-board diagnostics, computerized engine analyzer study and practice- obd and scan tools; Importance of advanced diagnostic technologies, Overview of international vehicle safety standards and regulations

UNIT – II POWERTRAIN MAINTENANCE (9)

Exhaust emission test of petrol and diesel engine; - Electronic fuel injection and engine management service - fault diagnosis- OBD-III and scan tool, identifying DTC and servicing emission controls, Maintenance of Batteries, Starting System, Charging System and Body Electrical - Application of Machine Learning in Electronic Fuel Injection and Engine Management Service.

UNIT – III VEHICLE SYSTEM MAINTENANCE (9)

Clutch- adjustment and service, Maintenance and Service of Hydraulic brake, Bleeding of brakes, Checking ABS and components. Maintenance and Service of McPherson strut, coil spring. tyre wear, measurement of read depth and tyre rotation, Smart tyre wear monitoring and management systems Computerized wheel balancing & wheel alignment, Maintenance and Service of steering linkage, steering column, Rack and pinion steering

(9)

UNIT - IV VEHICLE SAFETY

(9)

Concepts of vehicle safety -Seat belt, regulations, automatic seat belt tightener system, collapsible steering column, air bags, electronic system for activating air bags, bumper design for safety, Active Safety - ABS, EBD, CSC, Traction control system, Modern electronic features in vehicles like tyre pressure monitoring, Automatic headlamp ON, Rain sensing wipers. Cybersecurity measures for vehicle safety and data protection

UNIT - V SIMULATION OF SAFETY CONCEPTS

(9)

Active safety: driving safety, conditional safety, perceptibility safety, operating safety passive safety: exterior safety, interior safety, deformation behavior of vehicle body, speed and acceleration characteristics of passenger compartment on impact. Collision warning system, causes of rear end collision, frontal object detection, rear vehicle object detection system, object detection system with braking system Interactions.

TOTAL 45 PERIODS

TEXT BOOK:

- 1. 5th Edition, "Advanced Automotive Fault Diagnosis Automotive Technology: Vehicle Maintenance and Repair" By Tom Denton
- 2. Safety Management System and Documentation Training Programme Handbook by S. V. Paul ISBN: 9788123923444

- 1. Ed May, "Automotive Mechanics Volume One" and Two, Mc Graw Hill Publications, Tenth edition, 2018
- 2. Bosch Automotive Handbook, Tenth Edition, 2018
- 3. Jack Erjavek, "A systems approach to Automotive Technology", Cengage Learning, 5th Edition, 2012
- 4. William H. Crouse and Donald L. Anglin, "Automotive Mechanics", Tata McGraw Hill, 10thEdition, 2004.
- 5. Vehicle Service Manuals of Reputed Indian Manufacturers

	Mapping of COs with POs / PSOs														
Cos	POs													PSOs	
	1	2	3	4	5	6	7	8	9	10	11	12	1	2	
1	3												2		
2		2											3		
3		2											3		
4	3														
5						2		2				2		2	
CO (W.A)	3	2	2			2		2				2	3	2	



22MEX15 - CAE AND CFD APPROACH IN FUT	URE MOBILI	ΓΥ		
	L	Т	Р	С
	3	0	0	3

PREREQUISITE: NIL

Course Objective:

- To study the use of computer in mobility software or mobility.
- To study the concepts computer aided design and rapid prototyping
- To introduce the basic concepts of the finite elements methods.
- To introduce basics and fundamental of the computational fluid dynamics
- To introduce Turbulence Modeling and various simulation techniques

	Course Outcomes The Student will be able to	Cognitive Level	Weightage of COs in End Semester Examination
CO1	Apply the concepts of computational fluid dynamics in mobility engineering.	Ар	30%
CO2	Apply the modeling and discretization technique in various mechanical elements.	Ар	30%
CO3	Analyze the durability, reliability and crash analysis	An	20%
CO4	Analyze the basic concept of the Computer Aided Engineering / Computational Fluid Dynamics	An	20%
CO5	Develop the computer aided design and model in rapid prototyping.	Ар	Internal Assessment

UNIT I - COMPUTER AIDED ENGINEERING AND COMPUTATIONAL FLUID DYNAMICS

(9)

Introduction to use of computer in Mobility Product Life Cycle, Software for mobility. Introduction to design process and role of computers in the design process, use of modern computational tools used for design and analysis, Concept of modeling and simulation. CFD as a design and research tool, Applications of CFD in mobility engineering

UNIT II - APPLICATIONS OF COMPUTER AIDED ENGINEERING

(9)

Computational Fluid Dynamics – Introduction three dimensional of fluid dynamics, equilibrium equation for a fluid conversation. Injection moulding of plastics simplification of mould geometry for FEA material model. Simulation for manufacturing process like casting and sheet metal applications. Durability analysis, reliability, crash analysis. Noise vibration and hardness NVH analysis.

UNIT III - FINITE ELEMENT ANALYSIS

(9)

Basic Concept of Finite Element Method, Ritz and Rayleigh Ritz methods, Method of weighed residuals, Galerkin method. Governing differential equations of one and two dimensional problems, One Dimensional Second Order Equations – Discretization – Linear and Higher order Elements – Interpolation and shape functions, Derivation of Shape functions and Stiffness matrices and force vectors-Assembly of Matrices - Solution of static problems and case studies in stress analysis of mechanical components using 2D and 3D elements

UNIT IV - COMPUTATIONAL FLUID DYNAMICS

(9)

CFD vs. experimentation; continuity, Navier-stokes and energy equations; modeling and discretization techniques; basic steps in CFD computation various simplifications, Dimensionless equations and parameters, Incompressible inviscid flows, Source panel method, and Vortex panel method. Conservation form of the equations, shock fitting and shock capturing, Time marching and space marching. 3-D structured and unstructured grid generation, mesh smoothing and sensitivity checks. Different types of codes and grids used for CFD calculations.

UNIT V - PROBLEM SOLVING USING CFD

(9)

Turbulence Modeling, different turbulent modeling scheme. Incompressible Viscous Flows, Applications to internal flows and boundary layer flows. Eddy viscosity and non-eddy viscosity models; Vehicle Aerodynamic Simulation Wind tunnel and on-road simulation of vehicles; Simulation of Ahmed and Windsor bodies; Vorticity based grid-free simulation technique; simulation in climatic and acoustic wind tunnels; velocity vector and pressure contour simulation

TOTAL (L:45) = 45 PERIODS

TEXT BOOKS:

- 1. Computational Fluid Dynamics: A Practical Approach by Jiyuan Tu, Guan Heng Yeoh, Chaoqun Liu, Butterworth Heinemann Ltd, Second Edition, 2012.
- Applied Computational Fluid Dynamics by S. C. Gupta, Wiley publisher, 2019

- 1. Ibrahim Zeid "Mastering CAD CAM" Tata McGraw-Hill Publishing Co.2007
- 2. Groover, M. P., CAD/CAM: Computer-Aided Design and Manufacturing, Pearson Education,
- 3. 2008
- 4. TirupathiR.Chandrupatla and Ashok D.Belegundu, "Introduction to Finite Elements in
- 5. Engineering", International Edition, Pearson Education Limited, 2014.
- 6. Dhanaraj. R and Prabhakaran Nair. K, "Finite Element Analysis", Oxford Publications, 2015.
- 7. Versteeg, H.K., and Malalasekera, W.,"An Introduction to Computational Fluid Dynamics": The finite volume Method, Pearson Education, 2014

	Mapping of COs with POs / PSOs														
		POs												Os	
COs	1	2	3	4	5	6	7	8	9	10	11	12	1	2	
1	2														
2	2														
3		1												1	
4		1												1	
5						1									
CO (W.A)	2	1				1								1	



22MEX16 -HYBRID AND ELECTRIC VEHICLE TECHNOLOGY L T P C 3 0 0 3

PREREQUISITE:Nil

Course Objective:

- To introduce the concept of hybrid and electric drive trains.
- To elaborate on the types and utilization of hybrid and electric drive trains.
- To expose on different types of AC and DC drives for electric vehicles.
- To learn and utilize different types of energy storage systems
- To introduce concept of energy management strategies and drive sizing

	Course Outcomes The Student will be able to	Cognitive Level	Weightage of COs in End Semester Examination
CO1	Analyze the performance and power source characterization of hybrid and electric vehicles in relation to their impact on energy supplies.	An	20%
CO2	Apply power flow control techniques to optimize fuel efficiency in hybrid and electric drive-train topologies.	Ар	20%
CO3	Implement and control AC and DC motor drives in hybrid and electric vehicles to enhance drive system efficiency.	Ар	40%
CO4	Analyze the performance and hybridization of different energy storage devices in hybrid and electric vehicles.	An	20%
CO5	Explain the historical development, social, and environmental significance of hybrid and electric vehicles.	U	Internal Assessment

UNIT I: INTRODUCTION TO HYBRID AND ELECTRIC VEHICLES

(9)

Basics of vehicle performance, vehicle power source characterization, transmission characteristics, History of hybrid and electric vehicles, social and environmental importance of hybrid and electric vehicles, impact of modern drive-trains on energy supplies.

UNIT II: HYBRID ELECTRIC DRIVE TRAINS

(9)

Basic concept of hybrid traction, introduction to various hybrid drive-train topologies, power flow control in hybrid drive-train topologies, fuel efficiency analysis. Electric Drive-trains: Basic concept of electric traction, introduction to various electric drive-train topologies, power flow control in electric drive-train topologies, fuel efficiency analysis.

UNIT III: CONTROL OF AC & DC DRIVES

(9)

Introduction to electric components used in hybrid and electric vehicles, Configuration, and control - DC Motor drives, Induction Motor drives, Permanent Magnet Motor drive, and Switch Reluctance Motor drives, drive system efficiency.

UNIT IV: ENERGY STORAGE

(9)

Introduction to Energy Storage Requirements in Hybrid and Electric Vehicles, Energy storage and its analysis - Battery based, Fuel Cell based, and Super Capacitor based, Hybridization of different energy storage devices

UNIT V: DRIVE SIZING AND ENERGY MANAGEMENT STRATEGIES

(9)

Sizing the drive system: Matching the electric machine and the internal combustion engine (ICE), Sizing the propulsion motor, sizing the power electronics, selection of appropriate energy storage technology, Energy Management Strategies: Introduction to energy management strategies used in hybrid and electric vehicles, classification, and comparison of energy management strategies, Implementation issues.

TOTAL(L:45) = 45 PERIODS

TEXT BOOKS:

- 1. Iqbal Husain, Electric and Hybrid Vehicles: Design Fundamentalsll, Third Edition, 2021
- 2. James Larminie, John Lowry, Electric Vehicle Technology Explained, Wiley, 2003

- 1. Mehrdad Ehsani, Yimi Gao, Sebastian E. Gay, Ali Emadi, Modern Electric, Hybrid Electric and Fuel Cell Vehicles: Fundamentals, Theory and Design, CRC Press, 2004.
- 2. R and D.A.J, Woods, R & Dell RM Batteries for Electric vehicles, John Wiley & Dell RM Batteries for Electric vehicles, Marchael Wiley & Dell RM Batteries for Electric vehicles, Marchael Wiley & Dell RM Batte
- 3. Sons, 1998
- 4. Hybrid, Electric and Fuel-Cell Vehicles, International Edition by Jack Erjavec June 2012
- 5. Energy Management in Hybrid Electric Vehicles using Co-Simulation by Christian Paar11 February 2011
- 6. Hybrid Electric Vehicle Design and Control: Intelligent Omnidirectional Hybrids (MECHANICAL ENGINEERING) by YangshengXu , Jingyu Yan, et al. 16 December 2013

	Mapping of COs with POs / PSOs														
	POs													PSOs	
COs	1	2	3	4	5	6	7	8	9	10	11	12	1	2	
1	3	3											3		
2	3												3		
3	3												3		
4	3	3											3		
5							3								
CO (W.A)	3	3					3						3		



22MEX17 - THERMAL MANAGEMENT OF BATTERIES AND FUEL CELLS L T P C 3 0 0 3

PREREQUISITE:

Course Objective:

- To study the working principle of Li-ion Batteries and Battery Packs.
- To learn the thermal management system in Battery modules.
- To develop the different case studies in Battery Thermal Management System.
- To learn the working principle of Fuel Cells and cooling methods.
- To learn the inside components of Thermal Management Systems in various famous Electric and Fuel Cell Electric Vehicles.

	Course Outcomes The Student will be able to	Cognitive Level	Weightage of COs in End Semester Examination
CO1	Apply knowledge of Li-ion battery chemistry, formats, and management systems to optimize battery performance and longevity.	Ар	20%
CO2	Apply thermal management techniques to optimize battery performance in electric vehicles.	Ар	20%
CO3	Evaluate the effectiveness of different cooling methods in battery thermal management systems.	E	30%
CO4	Analyze the thermal management requirements and solutions for fuel cell systems in electric vehicles.	An	30%
CO5	Demonstrate the configuration and characteristics of battery management systems in advanced batteries.	U	Internal Assessment

UNIT I: ADVANCED BATTERIES

(9)

Li-ion Batteries- chemistry, different formats, operating areas, efficiency, aging. Battery Management System- Configuration, Characteristics. Tesla Model S-18650 Cell specifications, P85 Battery Pack mechanical structure, Texas Instruments BMS. Super capacitors Vs batteries. Diamond battery concepts.

UNIT II: THERMAL MANAGEMENT IN BATTERIES

(9)

Thermal Management Systems- impact, Types- Air, Liquid, Direct refrigerant, Heat pipe, Thermo Electric, Phase Change Material (PCM) Cooling methods. Solid-liquid PCM Types- Organic, Inorganic, Eutectics. PCM Thermal properties and applications. Tesla Model-S Battery Module- bonding techniques, thermal management.

UNIT III: BATTERY THERMAL MANAGEMENT CASE STUDIES

(9)

EV Battery Cooling- challenges and solutions. Heat Exchanger Design and Optimization Model for EV Batteries using PCMs- system set up, selection of PCMs. Chevrolet Volt Model Battery Thermal Management System- Case study. Modeling Liquid Cooling of a Li-lon Battery Pack with COMSOL Multi physics- simulation concepts

UNIT IV: THERMAL MANAGEMENT IN FUEL CELLS

(9)

Fuel Cells- operating principle, hydrogen-air fuel cell system characteristics, other fuel cell technologies, polarization curves, applications. Fuel cell thermal management- basic model, energy balance, governing equations, characteristic curve, sizing, cooling methods, advantages, restrictions.

UNIT V: FUEL CELL THERMAL MANAGEMENT CASE STUDIES

(9)

Fuel cell system- balance of plant- components required. Fuel cell power plant sizing problems- Fuel Cell Electric Vehicle Fuel economy calculations-Battery EVs Vs Fuel Cell EVs. Toyota Mirai FCV- Operating principle, High pressure hydrogen tank, Boost convertor, NiMH Battery, Internal circulation system, Hydrogen refueling- Case studies.

TOTAL(L:45) = 45 PERIODS

TEXT BOOKS:

- 1. Ibrahim Dinçer, Halil S. Hamut, and Nader Javani, "Thermal Management of Electric Vehicle Battery Systems", Wiley, 2017.
- 2. Jiuchun Jiang and Caiping Zhang, "Fundamentals and applications of Lithium-Ion batteries in Electric Drive Vehicles", Wiley, 2015.
- 3. Mehrdad Ehsani, Yimin Gao, Sebastien E. Gay and Ali Emadi, "Modern Electric, Hybrid Electric, and Fuel Cell Vehicles-Fundamentals, Theory, and Design", CRC Press, 2005.
- 4. John G. Hayes and G. Abas Goodarzi, "Electric Powertrain", Wiley, 2018
- 5. Davide Andrea, "Battery Management Systems for Large Lithium-Ion Battery Packs" ARTECH House, 2010.

REFERENCES:

- Nag.P.K, "Engineering Thermodynamics", 5th Edition, Tata McGraw Hill Education, New Delhi, 2013.
- 2. "Vehicle thermal Management Systems Conference Proceedings", 1st Edition; 2013, Coventry Techno centre, UK
- 3. Younes Shabany," Heat Transfer: Thermal Management of Electronics Hardcover" 2010, CRC Press
- 4. T. Yomi Obidi, "Thermal Management in Automotive applications", 2015, SAE International.
- 5. Jerry Sergent, Al Krum, "Thermal Management Handbook: For Electronic Assemblies Hardcover", 1998, Mc Graw-Hill

	Mapping of COs with POs / PSOs													
	POs						PSOs							
COs	1	2	3	4	5	6	7	8	9	10	11	12	1	2
1	3												3	
2	3												3	
3	3	3											3	
4	3	3											3	
5							3							
CO (W.A)	3	3					3						3	

gn

22MEX18 SMART MOBILITY AND INTELLIGENT VEHICLES L T P C 3 0 0 3

PREREQUISITE: Nil

- To introduce students to the various technologies and systems used to implement smart mobility and intelligent vehicles
- To learn basics of radar technology and systems, ultrasonic sonar systems, LIDAR sensor technology and systems and other sensors for automobile vision system

Course Objective:

- To learn basic control system theory applied to autonomous automobiles
- To produce overall impact of automating like various driving functions, connecting the automobile to sources of information that assist with a task
- To allow the automobile to make autonomous intelligent decisions concerning future actions of the vehicle that potentially impact the safety of the occupants through connected car & autonomous vehicle technology

	Course Outcomes The Student will be able to	Cognitive Level	Weightage of COs in End Semester Examination
CO1	Apply the concept of cyber-physical control systems and their application to collision avoidance and autonomous vehicles	Ар	20%
CO2	Apply the concept of remote sensing and the types of sensor technology needed to implement remote sensing	An	30%
CO3	Apply the concept of fully autonomous vehicles.	Ар	30%
CO4	Apply basic concepts of wireless communications and wireless data networks	Ар	20%
CO5	Integrate the connected vehicle and its role in automated vehicles	С	Internal assessment

UNIT I- INTRODUCTION TO AUTOMATED, CONNECTED, AND INTELLIGENT (9) VEHICLES

Concept of automotive electronics, electronics overview, history & evolution, infotainment, body, chassis, and powertrain electronics, introduction to automated, connected, and intelligent vehicles. case studies: automated, connected, and intelligent vehicles.

UNIT II - SENSOR TECHNOLOGY FOR SMART MOBILITY

Basics of radar technology and systems, ultrasonic sonar systems, lidar sensor technology and systems, camera technology, night vision technology, other sensors, use of sensor data fusion, integration of sensor data to onboard control systems.

UNIT III - CONNECTED AUTONOMOUS VEHICLE

(9)

Concepts of autonomous vehicles, basic control system theory applied to automobiles, overview of the operation of ECUs, basic cyber-physical system theory and autonomous vehicles, role of surroundings sensing systems and autonomy, role of wireless data networks and autonomy.

UNIT IV - VEHICLE WIRELESS TECHNOLOGY & NETWORKING

(9

Wireless system block diagram and overview of components, transmission systems – modulation/encoding, receiver system concepts– demodulation/decoding, wireless networking and applications to vehicle autonomy, basics of computer networking – the internet of things, wireless networking fundamentals, integration of wireless networking and on-board vehicle networks.

UNIT V - CONNECTED CAR & AUTONOMOUS VEHICLE TECHNOLOGY

(9)

Connectivity fundamentals, navigation and other applications, vehicle-to-vehicle technology and applications, vehicle-to-roadside and vehicle-to-infrastructure applications, autonomous vehicles - driverless car technology, moral, legal, roadblock issues, technical issues, security issues.

TEXT BOOKS

- 1. "Intelligent transportation systems and connected and automated vehicles", 2016, transportation research board
- 2. Radovan miucic, "connected vehicles: intelligent transportation systems", 2019, springer

REFERENCES:

1. Tom denton, "automobile electrical and electronic systems, roultedge", taylor & francis group,5th edition,2018.

	Mapping of COs with POs / PSOs													
	POs						PSOs							
COs	1	2	3	4	5	6	7	8	9	10	11	12	1	2
1	3													
2		3											1	
3	3													
4	3												1	
5										2		2		
CO (W.A)	3	3								2		2	1	



22MEX21-TURBO MACHINES L T P C 3 0 0 3

PREREQUISITE: Nil

Course Objective:

- To study the energy transfer in rotor and stator parts of the turbo machines.
- To study the function of various elements of centrifugal fans and blowers.
- To evaluating the working and performance of centrifugal compressor
- To analyzing flow behavior and flow losses in axial flow compressor.
- To study the types and working of axial and radial flow turbines.

	Course Outcomes The Student will be able to	Cognitive Level	Weightage of COs in End Semester Examination
CO1	Apply the principles of energy transfer in rotor and stator parts of turbo machines.	Ар	30 %
CO2	Analyze the flow behavior and flow losses in axial flow compressors.	An	20 %
CO3	Evaluate the working and performance of centrifugal compressors.	Ар	30 %
CO4	Justify the functions of various elements in centrifugal fans and blowers.	Ap/C	20 %
CO5	Develop teamwork and collaboration skills through group-based on the turbo machines assignments and peer reviews.	Ap/An	Internal Assessment

UNIT I - WORKING PRINCIPLES

(9)

Classification of Turbo machines. Energy transfer between fluid and rotor - Euler equation and its interpretation. Velocity triangles. Efficiencies in Compressor and Turbine stages. Degree of reaction. Dimensionless parameters for Turbo machines.

UNIT II - CENTRIFUGAL FANS AND BLOWERS

(9)

Types – components – working. Flow analysis in impeller blades-volute and diffusers. Velocity triangles - h-s diagram. Stage parameters in fans and blowers. Performance characteristic curves – various losses. Fan – bearings, drives and noise.

UNIT III - CENTRIFUGAL COMPRESSOR

(9)

Components - blade types. Velocity triangles - h-s diagram, stage work. Slip factor and Degree of Reaction. Performance characteristics and various losses. Geometry and performance calculation.

UNIT IV - AXIAL FLOW COMPRESSOR

(9)

Construction details. Work done factor. Velocity triangles - h-s diagram, stage work. Work done factor. Performance characteristics, efficiency and stage losses – Stalling and Surging. Free and Forced vortex flow.

UNIT V - AXIAL AND RADIAL FLOW TURBINES

(9,

Axial flow turbines - Types – Elements - Stage velocity diagrams - h-s diagram, stage work - impulse and reaction stages. Compounding of turbines. Performance coefficients and losses. Radial flow turbines: Types - Elements - Stage velocity diagrams - h-s diagram, stage work Performance coefficients and losses.

TOTAL(L:45) = 45 PERIODS

TEXT BOOKS:

- 1. Ganesan, V., "Gas Turbines", 3rd Edition, Tata McGraw Hill, 2011. .
- 2. Yahya, S.M., "Turbines, Compressor and Fans", 4th Edition, Tata McGraw Hill, 2011.

- 1. Dixon, S.L., "Fluid Mechanics and Thermodynamics of Turbomachinery", 7th Edition, ButterworthHeinemann, 2014.
- 2. Gopalakrishnan. G and Prithvi Raj. D," A Treatise on Turbomachines", Scitech Publications (India) Pvt. Ltd., 2nd Edition, 2008.
- 3. Lewis, R.I., "Turbomachinery Performance Analysis" 1st Edition, Arnold Publisher, 1996.
- 4. Saravanamutto, Rogers, Cohen, Straznicky., "Gas Turbine Theory" 6th Edition, Pearson Education Ltd, 2009.
- 5. Venkanna, B.K., "Fundamentals of Turbomachinery", PHI Learning Pvt. Ltd., 2009.

	Mapping of COs with POs / PSOs													
	POs					PSOs								
COs	1	2	3	4	5	6	7	8	9	10	11	12	1	2
1	3												3	
2		3											3	
3	3												3	
4	3												3	
5	3								1	1			3	
CO (W.A)	3	3							1	1			3	



22MEX22 - ADVANCED INTERNAL COMBUSTION ENGINEERING L T P C 3 0 0 3

PREREQUISITE: NIL

- To study the working of Gasoline fuel `injection systems and SI combustion.
- To study the working of Diesel fuel injection systems and CI combustion

Course Objective:

- To Identifying the source and measure it; explain the mechanism of emission formation and control methods.
- To study the Selecting alternative fuel resources and its utilization techniques in IC engines.
- To study the advanced combustion modes and future power train systems.

	Course Outcomes The Student will be able to	Cognitive Level	Weightage of COs in End Semester Examination
CO1	Apply the working concept of Gasoline fuel injection systems in SI combustion.	Ар	30%
CO2	Apply the working concept of Diesel fuel injection systems diesel cycle.	Ар	30%
CO3	Analyze the performance of alternative fuels and utilization techniques in IC engines.	An	20%
CO4	Analyze the characteristics of Fuel Cells in automobiles	An	20%
CO5	Formulate the different advanced combustion modes and future power train systems.	U	Internal Assessment

UNIT I - SPARK IGNITION ENGINES

(9)

Mixture requirements – Fuel injection systems – Mono-point, Multipoint & Direct injection -Stages of combustion – Normal and Abnormal combustion, Spark Knock, Factors affecting knock, Combustion chambers.

UNIT II - COMPRESSION IGNITION ENGINES

(9)

Diesel Fuel Injection Systems – Mechanical and Common Rail Direct Injection Systems - Stages of combustion – Knocking – Factors affecting knock –Direct and Indirect injection systems –Fuel Spray behaviour – Spray structure and spray penetration – Air motion - Combustion chambers – Turbo charging – Waste Gate, Variable Geometry turbochargers.

UNIT III - EMISSION FORMATION AND CONTROL

(9)

Sources – Formation of Carbon Monoxide, Unburnt hydrocarbon, Oxides of Nitrogen, Smoke and Particulate matter – Methods of controlling emissions – In-cylinder treatments – After treatment systems – Three Way Catalytic converter, Selective Catalytic Reduction, De-NOx Catalyst, Diesel Oxidation Catalyst and Particulate Traps – Methods of emission measurement – Emission norms and Driving cycles.

UNIT IV - ALTERNATIVE FUELS

(9)

Alcohol Fuels, Hydrogen – production, storage - Compressed Natural Gas, Liquefied Petroleum Gas and Bio Diesel - Properties, Suitability, Merits and Demerits – Utilization Methods - Engine Modifications.

UNIT V - ALTERNATE COMBUSTION AND POWER TRAIN SYSTEM

(9)

Low Temperature Combustion - Homogeneous charge compression ignition (HCCI) - Reactivity Controlled Compression Ignition (RCCI) - Gasoline Compression Ignition - Spark Assisted HCCI - Hybrid Electric and Electric Vehicles -- Fuel Cells.

TOTAL (L:45) = 45 PERIODS

TEXT BOOKS:

- 1. V. Ganesan, "Internal Combustion Engines", V Edition, Tata McGraw Hill, 2012.
- 2. John B. Heywood, "Internal Combustion Engines Fundamentals", McGraw-Hill, 2009.

- 1. B.P. Pundir, "IC Engines Combustion & Emission", Narosa Publishing House, 2014.
- 2. Duffy Smith, "Auto Fuel Systems", The Good Heart Wilcox Company, Inc., 2003.
- 3. EranSher, Handbook of Air Pollution from Internal Combustion Engines: Pollutant Formation and Control, Academic Press, 1998.
- 4. K.K. Ramalingam, "Internal Combustion Engine Fundamentals", SciTech Publications, 2011.
- 5. R.B. Mathur and R.P. Sharma, "Internal Combustion Engines", Dhanpat Rai& Sons, 2007

	Mapping of COs with POs / PSOs													
	POs						PSOs							
COs	1	2	3	4	5	6	7	8	9	10	11	12	1	2
1	2												1	
2	2												1	
3		1												
4		1												
5								1						
CO (W.A)	2	1						1					1	



22MEX23- GAS DYNAMICS AND JET PROPULSION L T P C 3 0 0 3

PREREQUISITE: NIL

Course Objective:

- To study the fundamentals of compressible flow concepts and the use of gas tables.
- To learn the compressible flow behaviour in constant area ducts
- To study the development of shock waves and its effects
- To study the types of jet engines and their performance parameters
- To learn the types of rocket engines and their performance parameters.

	Course Outcomes The Student will be able to	Cognitive Level	Weightage of COs in End Semester Examination
CO1	Apply the fundamentals of compressible flow concepts and the use of gas tables	Ар	20%
CO2	Analyze the compressible flow behaviour in constant area ducts	An	20%
CO3	Evaluate the development of shock waves and its effects	An	20%
CO4	Analyze the ethical implications and responsibilities associated with the design, development, and operation of compressible fluid flow systems and propulsion technologies.	An	20%
CO5	Classify the rocket engines and their performance parameters.	Ар	20%

UNIT I - BASIC CONCEPTS AND ISENTROPIC FLOWS

(9)

Energy and momentum equations of compressible fluid flows, Concepts of compressible flow – Mach waves and Mach cone. Flow regimes, effect of Mach number on compressibility. Stagnation, static, critical properties and their interrelationship. Isentropic flow and its relations. Isentropic flow through variable area ducts – nozzles and diffusers. Use of Gas tables.

UNIT II - COMPRESSIBLE FLOW THROUGH DUCTS

(9)

Flows through constant area ducts with heat transfer (Rayleigh flow) and Friction (Fanno flow) – variation of flow properties. Choking. Isothermal flow with friction. Use of Gas tables.

UNIT III - NORMAL AND OBLIQUE SHOCKS

(9)

Governing equations – Rankine - Hugoniot Relation. Variation of flow parameters across the normal and oblique shocks. Prandtl – Meyer expansion and relation. Use of Gas tables.

UNIT IV - JET PROPULSION

(9)

Theory of jet propulsion – thrust equation – Performance parameters - thrust, power and efficiency. Operation, cycle analysis and performance of ram jet, turbojet, turbojan, turbo prop and pulse jet engines.

UNIT V - SPACE PROPULSION

(9)

Types of rocket engines and propellants. Characteristic velocity – thrust equation. Theory of single and multistage rocket propulsion. Liquid fuel feeding systems. Solid propellant geometries. Orbital and escape velocity. Rocket performance calculations.

TOTAL (L:45) = 45 PERIODS

TEXT BOOKS:

- 1. Anderson, J.D., "Modern Compressible flow", Third Edition, McGraw Hill, 2003.
- 2. S.M.Yahya, "Fundamentals of Compressible Flow with Aircraft and Rocket propulsion", New Age International (P) Limited, 4th Edition, 2012.

- 1. R. D. Zucker and O Biblarz, "Fundamentals of Gas Dynamics", 2nd edition, Wiley, 2011. .
- 2. Balachandran. P., "Fundamentals of Compressible Fluid Dynamics", Prentice-Hall of India, 2007.
- 3. Radhakrishnan. E., "Gas Dynamics", Printice Hall of India, 2006.
- 4. Hill and Peterson, "Mechanics and Thermodynamics of Propulsion", Addison Wesley, 1965.
- 5. Babu, V., "Fundamentals of Compressible Flow", CRC Press, 1st Edition, 2008

	Mapping of COs with POs / PSOs													
	POs					PSOs								
COs	1	2	3	4	5	6	7	8	9	10	11	12	1	2
1	3												2	1
2		3	3										2	1
3													2	1
4								3					2	1
5												3	2	1
CO (W.A)	3	3	3				3						3	3



22MEX24 REFRIGERATION AND AIR CONDITION	IING			
	L	Т	Р	С
	3	0	0	3

PREREQUISITE: NIL

- To introduce the refrigerants and refrigeration cycles
- To know the working principles of vapour compression and vapour absorption refrigeration systems.

Course Objective:

- To acquire knowledge on non-conventional refrigeration systems.
- To acquire knowledge on Air conditioning systems and their components
- To get exposure on load estimation in
- Refrigeration and air conditioning systems

	Course Outcomes The Student will be able to	Cognitive Level	Weightage of COs in End Semester Examination
CO1	Calculate the performance and efficiency of simple vapor compression, absorption system and other non-conventional refrigeration systems.	Ар	20%
CO2	Analyze the different types of refrigeration cycles and determine the most suitable refrigerant for each application.	An	40%
CO3	Analyze the working principle of various air conditioning systems and select the most appropriate systems for specific applications, incorporating noise control methods.	An	20%
CO4	Estimate cooling and heating loads for various applications, including the design and maintenance of cold storage and domestic refrigerators.	An	20%
CO5	Involve in an independent study as a team and make effective oral presentation on Refrigeration and Air Conditioning Systems.	U	Internal Assessment

UNIT I: AIR REFRIGERATION CYCLES AND REFRIGERANTS

(9

Refrigeration - systems, Coefficient of Performance - Reversed Carnot cycle - reversed Brayton cycle - Refrigerants - introduction, classification - primary refrigerants - designation - properties and uses of commonly used refrigerants - comparison and application of refrigerants - Leak detection.

UNIT II - VAPOUR COMPRESSION AND ABSORPTION REFRIGERATION SYSTEMS

(9)

Simple vapour compression system - T-s diagrams - P-h chart - factors affecting the performance - actual vapour compression cycle - volumetric efficiency - methods of improving simple saturation cycle - Simple vapour absorption system - practical vapour absorption system - COP - Lithium Bromide system.

UNIT III - NON CONVENTIONAL REFRIGERATION SYSTEMS

(9)

Thermoelectric refrigeration system - thermoelectric effects, comparison between thermoelectric and vapour compression refrigeration- vortex tube and pulse tube refrigeration.

UNIT IV - AIR CONDITIONING SYSTEMS AND EQUIPMENTS

(9)

Air conditioning cycle - classification of air conditioning systems - central system - zoned system - unitary system - unitary central system - VRF/VRV system- selection of system - RSHF - GSHF - applications of air conditioning - air conditioning equipment - package units, central units - noise and noise control.

UNIT V - LOAD ESTIMATION, APPLICATIONS OF REFRIGERATION AND AIR CONDITIONING

(9)

Cooling and heating load - Thermal resistance value (U) for wall, roof, glass, solar radiation and heat gain - thermal barriers - infiltration - internal heat gains - Design of a cold storage - domestic refrigerator - electrical circuit, maintenance - year round air conditioner - year round absorption air conditioner - air conditioning of theatres - manufacture of ice.

TEXT BOOKS

- 1. Rajput.R.K, "A textbook of Refrigeration and Air conditioning", S.K.Kataria and Sons, 3rd ed., Reprint 2015
- 2. Arora, C.P., "Refrigeration and Air Conditioning", 4th ed., McGraw Hill, New Delhi, 2021

- 1. Ananthanarayanan P.N, "Basic Refrigeration and Air Conditioning",4th ed.,McGraw Hill, New Delhi, 2013
- 2. Paul Lang V, "Principles of Air conditioning", 3rd ed., CBS Publishers and Distributors Pvt Ltd, New Delhi 2003
- 3. Khurmi.R.S and Gupta.J.K, "A Textbook of Refrigeration and Air Conditioning", 1st ed., S. Chand Publications, 2011
- 4. Roy.J.Dossat, "Principles of Refrigeration", 4th ed., Pearson education inc, New Delhi, 2012

	Mapping of COs with POs / PSOs													
COs	POs										PSOs			
COS	1	2	3	4	5	6	7	8	9	10	11	12	1	2
1	3												2	
2		3											2	
3		3											2	
4		3											2	
5										2				
CO (W.A)	3	3								2			2	



22MEX25 THERMAL POWER ENGINEERING							
	L	Т	Р	С			
	3	0	0	3			

PREREQUISITE: NIL

- To study the fuel properties and arrive at proximate and ultimate analysis of fuels.
- To study the different types of boilers and compute their performance parameters.

Course Objective:

- To study the performance parameters of an air compressor.
- To study the working principles of various refrigeration systems and perform COP calculations.
- To study the psychrometric properties and how they are utilized in arriving at calculations to determine heating loads.

	Course Outcomes The Student will be able to	Cognitive Level	Weightage of COs in End Semester Examination
CO1	Analyze the properties of different fuels and conduct proximate and ultimate analysis to determine their composition and characteristics.		20%
CO2	Explore the various types of boilers and analyze their performance through boiler trials, including calculations and evaluations of efficiency.	Λ	40%
CO3	Calculate the performance of air compressors and different refrigeration cycles, such as vapor compression, air cycle, and thermoelectric refrigeration systems for the given condition.	Ap	20%
CO4	Use the psychrometric chart to analyze psychrometric processes and support the design of air conditioning systems tailored to different climatic conditions.		20%
CO5	Participate in an independent team study and deliver an effective oral presentation on boilers, refrigeration, and air conditioning systems.		Internal Assessment

UNIT I: FUELS AND COMBUSTION

(9)

Fuels - Types and Characteristics of Fuels - Determination of Properties of Fuels - Fuels Analysis - Proximate and Ultimate Analysis - Moisture Determination - Calorific Value - Gross & Net Calorific Values

UNIT II - BOILERS (9)

Types of boilers and comparison, Mountings and Accessories. Performance calculations, Boiler trial. Next generation boiler design

UNIT III - AIR COMPRESSORS

(9)

Classification of air compressors, working principle, work of compression - with and without clearance, Volumetric efficiency, Isothermal efficiency. Multistage air compressor with Intercooling. Working principle and comparison of Rotary compressors with reciprocating air compressors

UNIT IV - REFRIGERATION SYSTEMS

(9)

Vapour compression refrigeration cycle, Effect of Superheat and Sub-cooling, Performance calculations, Working principle of air cycle, vapour absorption system, and Thermoelectric refrigeration. Advanced refrigeration and Cryogenics

UNIT V - PSYCHROMETRY AND AIR-CONDITIONING

(9)

Psychrometric properties – Property calculations using Psychrometric chart and expressions. Psychrometric processes – adiabatic saturation, sensible heating and cooling, humidification, dehumidification, evaporative cooling and adiabatic mixing Air conditioning systems, concept of RSHF, GSHF and ESHF, Cooling load calculations. Cooling towers – concept and types.

TEXT BOOKS

- 1. Mahesh. M. Rathore, "Thermal Engineering", 4th Edition, Tata McGraw Hill, 2023.
- 2. Ballaney. P, "Thermal Engineering", 25th Edition, Khanna Publishers, 2017

- 1. Ananthanarayanan P.N, "Basic Refrigeration and Air-Conditioning", 4th Edition, Tata McGraw Hill, 2013.
- 2. Arora, "Refrigeration and Air-Conditioning", 4th ed., McGraw Hill, New Delhi, 2021.
- 3. Mathur M.L and Mehta F.S., "Thermal Science and Engineering", 3rd Edition, Jain Brothers Pvt. Ltd, 2017.
- 4. Nag P.K, "Basic and Applied Thermodynamics", 4th Edition, Tata McGraw Hill, 2017
- 5. Soman. K, "Thermal Engineering", 2nd Edition, Prentice Hall of India, 2011

	Mapping of COs with POs / PSOs													
COs	POs												PSOs	
COS	1	2	3	4	5	6	7	8	9	10	11	12	1	2
1	3												2	
2	3												2	
3		3											2	
4	3												2	
5									2	2				
CO (W.A)	3	3							2	2			2	



22MEX26 RENEWABLE ENERGY TECHNOLOGIES							
	L	Т	Р	С			
	3	0	0	3			

PREREQUISITE:

Course Objective:

- To analyze the global energy status and potential of various renewable energy sources.
- To understand the different types of bio-resources and their conversion technologies

Course Outcomes The Student will be able to	Cognitive Level	Weightage of COs in End Semester Examination
Describe the energy consumption and CO1 various sectors like domestic, industrial, agriculture and transportation in India.		20%
Calculate wind energy potential using CO2 considering factors like the Betz limit and s for wind farms.		20%
Analyze and Design the biomass gasifiers, b CO3 biodiesel production plants and ethanol systems.	.	20%
Define the methods of hydrogen proc CO4 storage and their potential applications in sector	the energy U	20%
Evaluate applications and design the so collectors, including flat plate and collectors, and.		20%

UNIT I: ENERGY SCENARIO

(9)

Indian energy scenario in various sectors – domestic, industrial, commercial, agriculture, transportation and others – Present conventional energy status – Present renewable energy status- Potential of various renewable energy sources-Global energy status-Per capita energy consumption - Future energy plans

UNITII:SOLAR ENERGY

(9)

Solar radiation – Measurements of solar radiation and sunshine – Solar spectrum - Solar thermal collectors Flat plate and concentrating collectors – Solar thermal applications – Solar thermal energy storage Fundamentals of solar photo voltaic conversion – Solar cells – Solar PV Systems – Solar PV applications.

UNITIII:WIND ENERGY

(9)

Wind data and energy estimation – Betz limit - Site selection for windfarms – characteristics - Wind resource assessment - Horizontal axis wind turbine – components - Vertical axis wind turbine – Wind turbine generators and its performance – Hybrid systems – Environmental issues - Applications.

UNITIV:BIO-ENERGY

(9)

Bio resources – Biomass direct combustion – thermochemical conversion - biochemical conversionmechanical conversion - Biomass gasifier - Types of biomass gasifiers - Cogeneration -- Carbonisation – Pyrolysis - Biogas plants – Digesters –Biodiesel production – Ethanol production - Applications.

UNITY:OTHER ENERGY SOURCES

(9)

Geothermal energy, magneto hydrodynamic system (MHD), thermionic and thermos- electric generator, micro-hydel systems, hybrid systems and applications; Fuel cells: Classification, reactions and performance; Hydrogen production and storage methods.

TOTAL=45PERIODS

TEXT BOOKS:

- 1. Fundamentals and Applications of Renewable Energy | Indian Edition, by Mehmet Kanoglu, Yunus A. Cengel, John M. Cimbala, cGraw Hill; First edition (10 December 2020), ISBN-10: 9390385636
- 2. Renewable Energy Sources and Emerging Technologies, by Kothari, Prentice Hall India Learning Private Limited; 2nd edition (1 January 2011), ISBN-10: 8120344707

- 1. Godfrey Boyle, "Renewable Energy, Power for a Sustainable Future", Oxford University Press, U.K., 2012.
- 2. Rai.G.D., "Non-Conventional Energy Sources", Khanna Publishers, New Delhi, 2014.
- 3. Sukhatme.S.P., "Solar Energy: Principles of Thermal Collection and Storage", Tata McGraw Hill Publishing Company Ltd., New Delhi, 2009.
- 4. Tiwari G.N., "Solar Energy Fundamentals Design, Modelling and applications", Alpha Science Intl Ltd, 2015.
- 5. Twidell, J.W. & Weir A., "Renewable Energy Resources", EFNSpon Ltd., UK, 2015.

	Mapping of COs with POs / PSOs													
POs												PSOs		
COs	1	2	3	4	5	6	7	8	9	10	11	12	1	2
1		2	2				3						3	
2	3	2	2				3							
3	3	2	2				3						3	
4	3	2	2	3			3							
5	3 2 2 3 3 3												3	
CO (W.A)	3 2 2 3 3 3										3			



22MEX27 - ADVANCED VEHICLE ENGINEERING	j			
	L	Т	Р	С
	3	0	0	3

PREREQUISITE: NIL

- To introduce the basic concepts of electric vehicle and their characteristics
- To introduce different types of motors and the selection of motor for vehicle applications.

Course Objective:

- To acquaint the student with different sensors and systems used in autonomous and connected vehicles.
- To give an overview of networking with sensors and systems.
- To introduce the modern methods of diagnosing on-board the vehicle troubles.

	Course Outcomes	Cognitive	Weightage of COs in End Semester
	The Student will be able to	Level	Examination
CO1	Apply the concept of electric vehicles and their importance in automotive.	Ар	30%
CO2	Analyze the performance, characteristics and configuration of electric vehicle motors.	Ар	30%
CO3	Analyze the characteristics of networking and Diagnostic Interfaces.	An	20%
CO4	Analyze the on-board diagnostics systems	An	20%
CO5	Seminar presentation in the autonomous vehicle and connected vehicles	U	Internal Assessment

UNIT I - ELECTRIC VEHICLES

(9)

EV architectures, advantages and disadvantages, Electrical and mechanical energy storage technologies, battery management. Performance of Electric Vehicles, Electric Power Steering. Tractive effort and Transmission requirement, Vehicle performance, Tractive effort in normal driving.

UNIT II - ELECTRIC VEHICLE MOTORS

(9)

Electric Propulsion basics, motor capacity determination, Induction motor, DC motor, Permanent Magnet Motor, Switch Reluctance Motor, Configuration, Characteristics, Performance and control of Drives.

UNIT III - AUTONOMOUS AND CONNECTED VEHICLES

(9)

Vehicle-to-Vehicle Technology, Vehicle to Road and Vehicle to Vehicle Infrastructure, Basic Control System, Surroundings Sensing Systems, Role of Wireless Data Networks, Advanced Driver Assistance Systems, Basics of Radar System, Ultrasonic Sonar Systems, Lidar System, Camera Technology, Basics of Wireless Technology, Receiver System.

UNIT IV - AUTOMOTIVE NETWORKING

(9)

Bus Systems – Classification, Applications in the vehicle, Coupling of networks, networked vehicles, Buses - CAN Bus, LIN Bus, MOST Bus, Bluetooth, Flex Ray, Diagnostic Interfaces.

UNIT V - ON-BOARD TESTING

(9)

Integration of Sensor Data to On-Board Control Systems (OBD), OBD requirements, certification, enforcement, systems, testing, Introduction to Cyber-physical system.

TOTAL (L:45) = 45 PERIODS

TEXT BOOKS:

- John G Hayes and G AbaasGoodarzi, Electric Powertrain -, 1st Edition, John Wiley & Sons Ltd., 2018
- 2. Hussain T Mouftah, Melike Erol-kantarci and Samesh Sorour, Connected and Autonomous Vehicles in Smart Cities, CRC Press, 1st Edition, 2020.

- 1. Dominique Paret, Multiplexed Networks for Embedded Systems, John Wiley & Sons Ltd., 2007.
- 2. Hong Cheng, Autonomous Intelligent Vehicles: Theory, Algorithms & amp; Implementation||, Springer, 2011
- 3. Advanced Technology Vehicles Manufacturing (ATVM) Loan Program (Energy Science, Engineering and Technology: Congressional Policies, Practices and Procedures) by Andrew M Wright and Harrison R Scott | 5 September 2012
- 4. Advanced Vehicle Technology by Heinz Heisler MSc BSc FIMI MIRTE MCIT | 17 July 2002
- 5. Advanced Motorsport Engineering: Units for Study at Level 3by Andrew Livesey | 1 September 2011

	Mapping of COs with POs / PSOs													
		POs											PSOs	
COs	1	2	3	4	5	6	7	8	9	10	11	12	1	2
1	2												1	
2	2												1	
3		1												
4		1												
5		1												
CO (W.A)	2	1								1			1	



22MEX27 - POWER PLANT ENGINEERING								
	L	Т	Р	С				
	3	0	0	3				

PRE REQUISITE: NIL

Course Objectives

- To acquire knowledge on working principle of steam power plant
- To understand the working principle of gas turbine power plant
- To introduce the principles and operation of nuclear power plant and its economics
- To introduce the principles and operation of a power plant and its economics.
- To introduce the principles and its economics.

	e Outcomes dent will be able to	Cognitive Level	Weightage of COs in End Semester Examination
CO1	Describe the fundamental principles of various types of power plants, including fossil fuel, nuclear, hydroelectric, and renewable energy plants.	Ар	20%
CO2	Explain the processes involved in converting different forms of energy into electrical power.	An	30%
CO3	Identify and explain the functions of key components and systems in power plants, such as boilers, turbines, generators, condensers, and cooling towers.	Ар	30%
CO4	Explore current innovations and emerging technologies in power generation, including advancements in renewable energy.	An	20%
CO5	Analysis of the power generation in various power plants in india.	An	Internal Assessment

UNIT I: STEAM POWER PLANT

(9)

. Essentials of steam power plant equipment - coal handling - fuel burning furnaces - methods of fuel firing - pulverizing mills - ball mill, ball and race mill, shaft mill - pulverized coal firing - steam condensers - surface condensers, jet condensers, cooling tower- ash disposal - handling equipment - smoke and dust removal - dust collectors - fluidized bed combustion - types - boiler - classification, working principles of Cochran boiler and La Mont boiler

UNIT II: DIESEL AND GAS TURBINE POWER PLANT

(9)

Diesel engines - heavy oil engines - dual fuel engines - high compression gas engines - general layout of diesel power plant - performance of characteristics diesel engine - fuel system - common rail injection, individual pump injection, distributor system - diesel plant operation, efficiency - heat balance of a diesel engine power plant - Gas Turbine power plants. Combined Cycle Power Plants

UNIT III: NUCLEAR POWER PLANT

(9)

Nuclear energy concepts and terms - energy from nuclear fission - radioactivity - nuclear reactor - parts, nuclear fuel, moderator, moderating ratio, reflector, reactor vessel, biological shielding, coolant, nuclear reactor, classification of nuclear reactors, Pressurized Water Reactor (PWR), Boiling Water Reactor (BWR), CANDU Reactor - Safety measures for Nuclear Power plants.

UNIT IV: RENEWABLE ENERGY SOURCES

(9)

Classification of energy - construction and working principles of solar energy, flat plate collectors, focusing collector, solar pond technology, low temperature thermal power generation, medium temperature systems using focusing collectors, high temperature systems – solar farm and solar power plant - wind, ocean thermal and geothermal power plant - Fuel Cell power systems, Recent developments in the area of renewable energy systems

UNIT V: HYDROELECTRIC POWER PLANT AND POWER PLANT ECONOMICS

(9)

Hydroelectric power plant - run-off - selection of site - essential features -pumped storage plants, economics - terms and factors - factors affecting power plant design - effect of power plant type - costs, rates, fixed elements, customer elements - plant selection, power generation - load curves - ideal and realized load curves - Waste Heat Recovery Boilers in Cement, Sugar and Steel Plants.

TEXT BOOKS

- 1. El.Wakil. M. M, "Power Plant Technology", McGraw-Hill Higher Education, 2017
- 2. Raja.A.K, Amit Prakash Srivastava, Manish Dwivedi, "Power Plant Engineering", New Age International (P) Limited, 1st ed., Reprint 2010

- 1. Rajput .R.K, "A Textbook of Power Plant Engineering", 5th ed., Laxmi Publications, New Delhi, 2016
- 2. Nag.P.K, "Power Plant Engineering", 4th ed., Tata McGraw Hill Publishing Company Ltd, 2014
- 3. Arora .S.C, Domkundwar, "Power Plant Engineering", 6th ed., DhanpatRai& Co, 2013
- 4. Manoj Kumar Gupta, "Power Plant Engineering", 1st ed., Prentice Hall India, 2010
- 5. Black, Veatch, "Power Plant Engineering", 1st ed., CBS Publishers, 2005

	Mapping of COs with POs / PSOs														
COs		PSOs													
COS	1	2	3	4	5	6	7	8	9	10	11	12	1	2	
1	3												2		
2		2											2		
3			2												
4					2									2	
5	2													2	
CO (W.A)	2.5	2	2		2								2	2	



22MEX31-COMPUTATIONAL SOLID MECHANICS L T P C 3 0 0 3

PREREQUISITE: Nil

Course Objective:

- To study the definition and basics on theory of elasticity
- To learn finite element method and procedure for static linear elasticity
- To study the Non Linear and History depend problems
- To study time dependent and dynamic problems of Small and large strain visco-plasticity
- To study Structural Elements & Interfaces and contact using penalty method

	Course Outcomes The Student will be able to	Cognitive Level	Weightage of COs in End Semester Examination
CO1	Utilize the theory of elasticity to solve basic problems in structural analysis.	Ар	40%
CO2	Differentiate between non-linear problems and history-dependent problems in the context of structural mechanics.	An	20%
CO3	Evaluate methods for solving structural elements, interfaces, and contact problems.	Ар	20%
CO4	Derive the finite element method for static linear elasticity from first principles.	Ap/C	20%
CO5	Develop teamwork and collaboration skills through group-based on the solid mechanics assignments and peer reviews.	Ap/An	Internal Assessment

UNIT I - BASIC ON THEORY OF ELASTICITY

(9)

Definitions- notations and sign conventions for stress and strain, Equations of equilibrium. Strain – displacement relations, Stress – strain relations, Lame's constant –cubical dilation, Compressibility of material, bulk modulus, Shear modulus, Compatibility equations for stresses and strains, Principal stresses and principal strains, Mohr's circle, Saint Venant's principle.

UNIT II - FINITE ELEMENT METHOD FOR STATIC LINEAR ELASTICITY

(9)

Derivation and implementation of a basic 2D FE code with triangular constant strain elements. Generalization of finite element procedures for linear elasticity: interpolation and numerical integration in 1D, 2D and 3D. Deriving finite element equations - constructing variational forms; mixed methods. Accuracy and convergence; the Patch test.

UNIT III - NON LINEAR AND HISTORY DEPEND PROBLEMS

(9)

Small strain hypo-elastic materials - Small strain visco-plasticity - Large strain elasticity - Large strain visco-plasticity

UNIT IV - TIME DEPENDENT AND DYNAMIC PROBLEMS

(9)

First-order systems - the diffusion equation - Explicit time integration - the Newmark method - Implicit time integration - Modal analysis and modal time integration.

UNIT V - AXISYMMETRIC CONTINUUM AND PLANE TRUSS

(9)

Axisymmetric formulation - Element stiffness matrix and force vector - Body forces and temperature effects - Stress calculations - Boundary conditions - 2D axis symmetric elements.

TOTAL(L:45) = 45 PERIODS

TEXT BOOKS:

- 1. L.S.Srinath, Advanced Mechanics Of Solids, 3rd Edition 2008. (0070139881 · 9780070139886).
- 2. J.N.Reddy, Introduction To Finite Element Method, 4th Edition 2020. (939038527X · 9789390385270).
- 3. R.D.Cook, Concepts and Applications of Finite Element Analysis, 4th Edition 2001 (978- 0-471- 35605-9).
- 4. S.Timoshenko, Theory of Elasticity, McGraw-Hill Education (India) Pvt Limited, 2010.(9780070701229-0070701229)
- 5. G. Ramamurty, Applied Finite Element Analysis, I.K. International Publishing House Pvt. Limited, 2013. (9789380578453-9380578458)

- 1. The Mechanics of Solids and Structures Hierarchical Modeling and the Finite Element Solution (Computational Fluid and Solid Mechanics) by Miguel Luiz Bucalem and KlausJurgen Bathe | 25 February 2013
- 2. The Finite Element Analysis of Shells Fundamentals (Computational Fluid and Solid Mechanics) by Dominique Chapelle and Klaus-Jurgen Bathe | 27 January 2013
- 3. Inelastic Analysis of Solids and Structures (Computational Fluid and Solid Mechanics) by M. Kojic and Klaus-Jurgen Bathe | 22 October 2010
- 4. High-Resolution Methods for Incompressible and Low-Speed Flows (Computational Fluid and Solid Mechanics) by D. Drikakis and W. Rider | 22 October 2010
- 5. Discontinuous Finite Elements in Fluid Dynamics and Heat Transfer (Computational Fluid and Solid Mechanics) by Ben Q. Li | 22 October 2010

	Mapping of COs with POs / PSOs														
		PSOs													
COs	1	2	3	4	5	6	7	8	9	10	11	12	1	2	
1	3												3		
2		3											3		
3	3												3		
4	3												3		
5	3								1	1			3		
CO (W.A)	3	3							1	1			3		



22MEX32 - COMPUTATIONAL FLUID DYNAMICS AND HEAT TRANSFER C 3 3 0 0

PREREQUISITE: NIL

Course Objective:

- To study the fluid flow simulation techniques and its mathematical behaviour
- To learn the discretise 1D and 2D systems using finite difference and finite volume techniques
- To Formulate diffusion convection problems using finite volume method
- To study the flow field for different types of grids
- To learn the need for turbulence models and its types

	Course Outcomes The Student will be able to	Cognitive Level	Weightage of COs in End Semester Examination
CO1	Apply the fundamentals of CFD, and develop specific governing equations	Ар	30%
CO2	Apply the various discretization methods, solution procedure and the concept of turbulence modeling.	Ар	30%
CO3	Analyze the fluid flow and heat transfer process	An	20%
CO4	Analyze various mathematical schemes under finite volume method for convention diffusion	An	20%
CO5	Design a different environmental friendly model by using the software tools and relate to the course.	Ар	Internal Assessment

UNIT I - COMPUTATIONAL FLUID DYNAMICS

(9)

Basics of Computational Fluid Dynamics - Governing equations- Continuity, Momentum and Energy equations – Boundary conditions & Types– Time-averaged equations for Turbulent Flow – Classification and Mathematical behavior of PDEs on CFD - Elliptic, Parabolic and Hyperbolic equations, comparison between Analytical, Experimental and Numerical techniques, Techniques of Discretisation and Numerical errors. Post processing techniques.

UNIT II - FINITE DIFFERENCE AND FINITE VOLUME METHODS FOR (9) **DIFFUSION**

Derivation of finite difference equations- General Methods for first and second order accuracy - Finite volume formulation for steady and transient diffusion 1D and 2D problems – Use of Finite Difference and Finite Volume methods, Accuracy of solution, optimum step-size, Euler, Crank-Nickolson methods, stability of schemes.

UNIT III - FINITE VOLUME METHOD FOR CONVECTION DIFFUSION

(9)

Steady one-dimensional convection and diffusion – Central, upwind differencing schemes, properties of discretization schemes, Hybrid, Power-law, Quick Schemes, Computation of Boundary layer flow, von Neumann stability analysis.

UNIT IV - FLOW FIELD ANALYSIS

(9)

Stream function and vorticity, Representation of the pressure gradient term, Staggered grid – Momentum equations, Pressure and Velocity corrections - Pressure Correction equation, Simple algorithm and its variants – PISO Algorithms, Computation of internal and external thermal boundary layer.

UNIT V - TURBULENCE MODELLING

Turbulence model requirement and types, mixing length model, Two equation (k-€) models – High and low Reynolds number models, LES, DNS, Mesh Generation and refinement Techniques-software tools, Stability of solver, Courant Fredrick Levy number, relaxation factor, and grid independence test.

TOTAL (L:45) = 45 PERIODS

TEXT BOOKS:

- Versteeg, H.K., and Malalasekera, W., "An Introduction to Computational Fluid Dynamics": The finite volume Method, Pearson Education, 2014.
- Ghoshdastidar, P.S., "Computational Fluid Dynamics and Heat Transfer", Cengage Learning, 2017.

- 1. John. F. Wendt, "Computational Fluid Dynamics An Introduction", Springer, 2013.
- 2. K. Muralidhar & T.Sundararajan, Computational Fluid Flow and Heat Transfer, Narora Publishing House, 1994.
- Suhas V, Patankar, "Numerical Heat transfer and Fluid flow", Taylor & Francis, 2009. Uriel Frisch, Turbulence, Cambridge University Press, 1999.
- Yogesh Jaluria & Kenneth E. Torrance, "Computational Heat Transfer", CRC press, 2002.

	Mapping of COs with POs / PSOs														
POs													PSOs		
COs	1	2	3	4	5	6	7	8	9	10	11	12	1	2	
1	2														
2	2														
3		2			1								1	1	
4		2											1	1	
5							1								
CO (W.A)	2	2			1		1						1	1	



22MEX33 THEORY ON COMPUTATION AND VISUALIZATION L T P C 3 0 0 3

PREREQUISITE: Nil

To study the concepts and techniques of discrete mathematics for theoretical computer science.

Course Objective:

- To learn different formal languages and their relationship.
- To classify and construct grammars for different languages and vice-versa
- To study visualization, graphical and quantitative information
- To learn Visualization design and data Ink

	Course Outcomes The Student will be able to	Cognitive Level	Weightage of COs in End Semester Examination
CO1	Apply the concepts and techniques of discrete mathematics for theoretical computer science	Ар	30%
CO2	Analyze the different formal languages and their relationship	An	20%
CO3	Classify and construct grammars for different languages and vice-versa	Ар	30%
CO4	Evaluate the visualization, graphical and quantitative information	E	20%
CO5	Create visualization design and data ink	U	Internal Assessment

UNIT I- REVIEW OF MATHEMATICAL THEORY

(9)

Sets, functions, logical statements, proofs, relations, languages, principal of mathematical induction, strong principle, recursive definitions, structural induction.

UNIT II - REGULAR LANGUAGES AND FINITE AUTOMATA

(9)

Regular expressions, regular languages, application of finite automata, automata with output –mealy machine, finite automata, definitions, union- intersection and complement of regular languages, non deterministic finite automata, conversion from NFA to FA, - non deterministic finite automata, conversion of NFA- to NFA, kleene's theorem, minimization of finite automata, regular and non regular languages – pumping lemma.

UNIT III - CONTEXT FREE GRAMMAR (CFG) AND PUSHDOWN AUTOMATA

(9)

Definitions and examples, unions concatenations and kleene's of context free language, regular grammar for regular language, derivations and ambiguity , unambiguous CFG and algebraic expressions, bacosnaur form (BNF), normal form – CNF. Definitions, deterministic PDA, equivalence of CFG and PDA conversion, pumping lemma for CFL, intersections and complements of CFL, non-CFL.

UNIT IV - VALUE OF VISUALIZATION

(9)

Information visualization, in readings in information visualization, graphical excellence, graphical integrity, sources of graphical integrity in the visual display of quantitative information.

UNIT V - VISUALIZATION DESIGN

(9)

The power of representation, data-ink and graphical redesign, data-ink maximization and graphical design, data density and small multiples.

TEXT BOOKS:

- 1. Introduction to the theory of computation by michael sipser.
- 2. Automata theory, languages, and computation by john hopcroft, rajeev motowani, and jeffrey ullman.

- 1. Introduction to languages and the theory of computation, 4th by john martin, tata mc graw hill
- 2. An introduction to automata theory and formal languages by adesh k. pandey, publisher: s.k. kataria&sons
- 3. Introduction to computer theory by deniel i. cohen , joh wiley & amp; amp; sons, inc
- 4. Computation: finite and infinite by marvin I. minsky prentice-hall.

	Mapping of COs with POs / PSOs														
		PSOs													
COs	1	2	3	4	5	6	7	8	9	10	11	12	1	2	
1	3												1		
2		3											1		
3			2										1		
4				2									1		
5												2			
CO (W.A)	3	3	2	2								2	1		



22MEX34-COMPUTATIONAL BIO-MECHANICS L T P C 3 0 0 3

PREREQUISITE: Nil

Course Objective:

- To Introduction of principles and concepts of bio-mechanics.
- Focuses on the studies of tissues and structure of musculoskeletal system.
- To study the mechanics of joints and human motion.
- To explain the computational approaches in biomechanics
- To learn the quantification of forces and motion.

	Course Outcomes The Student will be able to	Cognitive Level	Weightage of COs in End Semester Examination
CO1	Utilize the principles of mechanics to analyze various biomechanical systems	Ар	40%
CO2	Investigate the tissues and structures of the musculoskeletal system in detail.	An	20%
CO3	Assess the effectiveness of different computational mathematical models applied in biomechanics.	Ар	30%
CO4	Formulate new techniques for analyzing and understanding human motion.	Ap/C	10%
CO5	Develop teamwork and collaboration skills through group- based biomechanics assignments and peer reviews.	Ap/An	Internal Assessment

UNIT I - INTRODUCTION TO BIOMECHANICS

(9)

Perspective of biomechanics, Terminologies, Kinematic and kinetic concepts for analyzing human motion, Kinetic concepts for analyzing human motion, Linear kinetics of human movement, Equilibrium, Angular kinetics of human Movement, Mechanical properties of soft tissues, bones, and muscles

UNIT II - BIOMECHANICS OF TISSUES AND STRUCTURES OF THE MUSCULOSKELETAL SYSTEM

(9)

Biomechanics of Bone, Biomechanics of Articular Cartilage, Tendons and Ligaments, Peripheral Nerves and Spinal Nerve Roots, Skeletal Muscle

UNIT III - BIOMECHANICS OF JOINTS AND HUMAN MOTION

(4)

Knee, Hip, Foot and Ankle, Lumbar Spine, Cervical Spine, Shoulder, Elbow Wrist, and Hand, Linear kinematic and kinetic aspects of human movement, angular kinematic and kinetic aspects of human movement, equilibrium and human moment.

UNIT IV - COMPUTATIONAL APPROACHES IN BIOMECHANICS

(9)

Finite Element Analysis in Biomechanics, Computational modelling of Vancouver Periprosthetic Fracture in Femur, Scaffolds, artificial hip and knee joints, Aortic Valve.

UNIT V - GAIT ANALYSIS

(9)

Exoskeleton design, Ergonomics, Sports mechanics, Performance Analysis, Biomechanical analysis, 3D printing.

TOTAL(L:45) = 45 PERIODS

TEXT BOOKS:

- 1. Susan J Hall, —Basic Biomechanics, 6th Edition, The McGraw-Hill Companies Inc., 2011
- 2. Jay D Humphrey and Sherry L Delange, —An Introduction to Biomechanics: Solids and Fluids, Analysis and Design, 1st edition, Springer-Verlag, 2010

- 1. Margareta Nordin and Victor H Frankel, —Basic Biomechanics of the Musculoskeletal System, 3rd Edition, Lippincott Williams and Wilkins, 2001.
- 2. Ozkaya, Nihat, Nordin, and Margareta, —Fundamentals of Biomechanics: Equilibrium, Motion, and Deformation, 2nd Edition, Springer, 2009.
- 3. Pritam Pain, Sreerup Banerjee, Goutam Kumar Bose , Advances in Computational Approaches in Biomechanics, 2022
- 4. Kinetics and Dynamics: From Nano- to Bio-Scale: 12 (Challenges and Advances in Computational Chemistry and Physics) by Piotr Paneth and Agnieszka Dybala-Defratyka | 12 August 2010
- 5. Computational Approaches to Biochemical Reactivity: 19 (Understanding Chemical Reactivity) by Gábor Náray-Szabó and Arieh Warshel | 31 March 2002

	Mapping of COs with POs / PSOs														
	POs												PS	PSOs	
COs	1	2	3	4	5	6	7	8	9	10	11	12	1	2	
1	3												3		
2		3											3		
3	3												3		
4	3												3		
5	3								1	1			3		
CO (W.A)	3	3							1	1			3		



22MEX35 - DESIGN OF PRESSURE VESSELS				
	L	Т	Р	С
	3	0	0	3

PREREQUISITE: Nil

Course Objective:

- To introduce the Mathematical knowledge to design pressure vessels and piping
- To learn the ability to carry of stress analysis in pressure vessels and piping
- To study the design of vessels and theory of reinforcement.
- To study buckling and fracture analysis in vessels.
- To learn piping layout and flow diagram.

	11 0 3	0	
	Course Outcomes The Student will be able to	Cognitive Level	Weightage of COs in End Semester Examination
CO1	Apply the various method to determine stress in pressure vessels.	Ар	20%
CO2	Apply the stress concept in pressure vessels.	Ар	20%
CO3	Analysis of stresses in pressure, buckling and fracture analysis in vessels.	An	30%
CO4	Design and analysis of vessels, piping layout and piping.	An	30%
CO5	Engage independent study as a member of team and make effective oral presentation on the application of PLM		Internal Assessment

[(0)
UNIT I - INTRODUCTION	(9)
Methods for determining stresses – Terminology and Ligament Efficiency – Applications	
UNIT II - STRESSES IN PRESSURE VESSELS	(9)
Introduction – Stresses in a circular ring, cylinder – Dilation of pressure vessels, Membrane stress	
Analysis of Vessel – Cylindrical, spherical and, conical heads – Thermal Stresses – Discontinuity	
stresses in pressure vessels.	
UNIT III - DESIGN OF VESSELS	(9)
Design of Tall cylindrical self-supporting process columns – Supports for short vertical vessels –	
Stress concentration at a variable Thickness transition section in a cylindrical vessel, about a circular	
hole, elliptical openings. Theory of Reinforcement – Pressure Vessel Design	
UNIT IV - BUCKLING AND FRACTURE ANALYSIS IN VESSELS	(9)
Buckling phenomenon – Elastic Buckling of circular ring and cylinders under external pressure –	
collapse of thick walled cylinders or tubes under external pressure – Effect of supports on Elastic	
Buckling of Cylinders – Buckling under combined External pressure and axial loading.	
UNIT V - PIPING	(9)
Introduction – Flow diagram – piping layout and piping stress Analysis.	
TOTAL : 45 PE	RIODS

TEXT BOOKS:

- 1. John F. Harvey, "Theory and Design of Pressure Vessels", CBS Publishers and Distributors,1987.
- 2. Theory And Design Of Pressure Vessels (Pb 2001) by HARVEY J.F. | 1 January 2001

- Henry H. Bedner, "Pressure Vessels, Design Hand Book", CBS publishers and Distributors, 1987.
- 2. Stanley, M. Wales, "Chemical process equipment, selection and Design". Buterworths series in Chemical Engineering, 1988.
- 3. William. J., Bees, "Approximate Methods in the Design and Analysis of Pressure Vessels and Piping", Pre ASME Pressure Vessels and Piping Conference, 1997.
- 4. Sam Kannapan, "Introduction to Pipe Stress Analysis". John Wiley and Sons, 1985.
- 5. Theory and design of Pressure Vessels (Pb 2001) by HARVEY J.F. | 1 January 2001

	Mapping of COs with POs / PSOs														
POs													PS	PSOs	
COs	1	2	3	4	5	6	7	8	9	10	11	12	1	2	
1													1		
2	3												1		
3		3											1		
4			1										1		
5										1			1		
CO (W.A)	3	3	1							1			1		



22MEX35 - CAD and CAE				
	L	Т	Р	С
	3	0	0	3

PREREQUISITE: Nil

Applying the fundamental concepts of computer graphics and its tools in a generic framework.

 Creating and manipulating geometric models using curves, surfaces, and solids.

Course Objective:

- Applying concept of 3D modeling, visual realism, and CAD standard practices in engineering design
- Developing mathematical models for Boundary Value Problems and their numerical solution.
- Formulating solution techniques to solve non-linear problems.

	Course Outcomes The Student will be able to	Cognitive Level	Weightage of COs in End Semester Examination
CO1	Utilize fundamental concepts of computer graphics and its tools within a generic framework.	Ар	30%
CO2	Investigate the concepts of 3D modeling, visual realism, and standard CAD practices in engineering design.	An	20%
CO3	Assess various solution techniques for solving non-linear problems in engineering and design contexts.	Ар	30%
CO4	Develop innovative geometric models using advanced curves, surfaces, and solid manipulation techniques.	Ар	20%
CO5	Develop teamwork and collaboration skills through group-based CAD and CAE assignments and peer reviews.	Ap/An	Internal Assessment

UNIT I - FUNDAMENTALS OF COMPUTER GRAPHICS

(6)

Design process - Computer Aided Design - Computer graphics - co-ordinate systems- 2D and 3D transformations - Graphic primitives (point, line, circle drawing algorithms) - Clipping- viewing transformation. Standards for computer graphics

UNIT II - GEOMETRIC MODELING

(6)

Representation of curves - Hermite cubic spline curve, Bezier curve, B-spline curves, Surface Modeling – Surface Entities, Representation of Surface, Bezier Surface, B-Spline Surface and Coons Surface. SolidModeling - Solid Entities, Solid Representation, Boundary Representation (B-Rep), Sweeps Representation, Constructive Solid Geometry (CSG).

UNIT III - VISUAL REALISM and CAD STANDARDS

(6)

Need for hidden surface removal, The Depth - Buffer Algorithm, Properties that help in reducing efforts, Scan Line coherence algorithm, Span - Coherence algorithm, Area-Coherence Algorithms, Warnock's Algorithm, Priority Algorithms— shading — coloring — computer animation.Standards for computer graphics- Graphical Kernel System (GKS) - standards for exchange imagesOpen Graphics Library (OpenGL) - Data exchange standards - IGES, STEP, CALS etc.

UNIT IV - FINITE ELEMENT ANALYSIS

(6)

Introduction to Finite Element Analysis- Historical Background – Weighted Residual Methods - Basic Concept of FEM – Variational Formulation of Boundary Value Problems – Ritz Method – Finite Element Modelling -Procedure to solving any Analytical or Numerical Problem.

UNIT V - NON-LINEAR ANALYSIS

(6)

Introduction to Non-linear problems - some solution techniques- computational procedure- material nonlinearity-Plasticity and visco-plasticity, stress stiffening, contact interfaces- problems of gaps and contact - geometric non-linearity - modeling considerations - Free and Mapped meshing -Mesh quality-Error estimate- Introduction to Analysis Software.

CAD & CAE LABORATORY

(15)

Experiments

- 1. Design and animate Piston Cylinder assembly and motion study using CAD software.
- 2. Design and simulate Connecting rod and crank shaft using CAD software.
- 3. Design and simulate Two Cylinder Engine assembly using CAD software.
- 4. Coupled Simulation of structural /thermal analysis
- 5. Harmonic, Transient and spectrum analysis of simple systems.
- 6. Buckling analysis

TOTAL(L:30+P:15) = 45 PERIODS

TEXT BOOKS:

- 1. Ibrahim Zeid "Mastering CAD CAM" Tata McGraw-Hill Publishing Co.2007
- 2. Seshu.P, "Textbook of Finite Element Analysis", PHI Learning Pvt. Ltd., NewDelhi, 2012.

- 1. William M Neumann and Robert F.Sproul "Principles of Computer Graphics", McGraw Hill Book Co. Singapore, 1989.
- 2. Donald Hearn and M. Pauline Baker "Computer Graphics". Prentice Hall, Inc, 1992.
- 3. Foley, Wan Dam, Feiner and Hughes "Computer graphics principles & practice", Pearson Education 2003
- 4. Rao, S.S., "The Finite Element Method in Engineering", 6th Edition, ButterworthHeinemann,2018.
- 5. Reddy,J.N. "Introduction to the Finite Element Method", 4thEdition, Tata McGrawHill,2018.Nitin S.Gokhale, Sanjay S Deshpande, Sanjeev V Bedekar and Anand N Thite "Practical Finite Element Analysis", Finite to Infinite; 2008.

	Mapping of COs with POs / PSOs														
	POs													PSOs	
COs	1	2	3	4	5	6	7	8	9	10	11	12	1	2	
1	3												3		
2		3											3		
3	3												3		
4	3												3		
5					3				1	1			3		
CO (W.A)	3	3			3				1	1			3		



22MEX37 FAILURE ANALYSIS AND NDT TECHNIQUES											
	L	T	P	C							
	3	0	0	3							

PREREQUISITE:

Course Objective:

- To gain knowledge on the need, scope, and methodologies of failure analysis
- To learn the principles and applications of visual and penetrant testing
- To Understand the principles, techniques, and advanced methods of magnetic particle testing
- To learn the principles and techniques of radiographic inspection using X-ray and gamma radiography
- To teach various safety standards and precautions in nondestructive testing methods.

	Course Outcomes The Student will be able to	Cognitive Level	Weightage of COs in End Semester Examination
CO1	Apply the principles, methods, and applications of various non- destructive testing techniques	Ар	40%
CO2	Apply the failure analysis strategies in engineering.	Ар	20%
CO3	Analyze non-destructive testing methods for suitable application and interpret failure modes	An	20%
CO4	Analyze failure analysis, including FMEA and RCA, to investigate and prevent engineering failures	An	20%
CO5	Implement safety protocols in non-destructive testing methods.	U/Ap	Internal Assessment

UNIT I - FAILURE ANALYSIS

(9)

Introduction and need and scope of failure analysis. Engineering Disasters and understanding failure analysis. Fundamental sources of failures. Failure modes and effects analysis (FMEA) in industry. Role of root cause analysis (RCA) in failure investigation. failure prevention strategies: Design optimization, material selection, quality control

UNIT II - VISUAL INSPECTION AND PENETRANT TESTING

(9

Non destructive testing - advantages- comparison between destructive and non destructive testing -visual inspection - basic terms, equipments used - machine vision Health and safety considerations in NDT: Personal protective equipment (PPE), exposure limits-Principle of penetrant testing - test stations - accessories - applications - types of penetrants - characteristics of good penetrants - developer and its types - quality and process control - health and safety precautions in Liquid penetrant Inspection.

UNIT III: MAGNETIC PARTICLE TESTING

(9)

Principle of Magnetic particle testing - scope - basic terms associated with magnetic materials, classification of magnetic materials - magnetic field orientation - direct magnetization, indirect magnetization - DC and AC magnetization - skineffect - equipments - lights - magnetic field indicator - Advanced magnetic particle testing methods: Multi-directional magnetization, rotational magnetization, automated magnetic particle inspection systems: Robotics, Computer vision Integration, Emerging trends in magnetic particle inspection: Nano-particle enhanced testing.

UNIT IV: RADIOGRAPHIC INSPECTION

(9)

Types of radiations - X-Ray radiography principle - X ray tube generator - gamma radiation sources - advantages of gamma rays over X ray radiography - X-Ray film and accessories - film interpretation - digital radiography - precautions against radiation hazards and health - Real-time radiography and tomography techniques. Radiographic image interpretation: Defect detection and sizing

UNIT V: ULTRASONIC AND EDDY CURRENT TESTING

(9)

Principle of ultrasonic testing - equipments used in ultrasonic testing -Ultrasonic inspection techniques – transmission method, pulse echo method, immersion technique, angle beam technique- applications – cathode ray oscilloscope – Ultrasonic testing for composite materials and additive manufacturing parts-Introduction to Phased Array Ultrasonic Testing (PAUT). Eddy current testing - working principle - basic terms -factors affecting eddycurrents - eddy current flow characteristics - applications

TOTAL=45PERIODS

TEXTBOOKS:

- 1. Osama Lari, Rajeev Kumar, "Basics of Non-Destructive testing", 1st ed., S.K.Kataria and Sons, 2013
- 2. Baldev Raj, T.Jayakumar, M.Thavasimuthu Practical Non-Destructive Testing, Narosa Publishing House, 2014.

- 1. ASM International, "ASM Handbook: Nondestructive Evaluation and Quality Control Volume 17", 9th Revised edition, 1989
- 2. Charles, J. Hellier, Handbook of Non destructive evaluation, McGraw Hill, New York 2001.
- 3. Ravi Prakash, "Non-Destructive Testing Techniques", First Revised edition, New Age International (P) Limited, 2010
- 4. Prasad.J and Nair.C.G.K, "Non-Destructive Test and Evaluation of Materials", 2nd ed., Tata McGraw-Hill Publishing company Limited, 2011
- 5. Yoshida Kenichi and Laodeno Rem N, "Non-Destructive Testing Technique", LAP Lambert Academic Publishing, 2013

	Mapping of COs with POs / PSOs														
Cos	POs												PS	PSOs	
	1	2	3	4	5	6	7	8	9	10	11	12	1	2	
1	3												3	2	
2	3												3	2	
3		2											2		
4		2													
5						2		2				2			
CO (W.A)	3	2				2		2				2	3	2	



22MEX38 MACHINE LEARNING FOR INTELLIGENT SYSTEMS L T P C 3 0 0 3

PREREQUISITE: Nil

Course Objective:

- To introduce basic machine learning techniques such as regression classification
- To learn about introduction of clustering, types and segmentation methods
- To learn about fuzzy logic, fuzzification and defuzzification
- To learn about basics of neural networks and neuro fuzzy networks
- To learn about recurrent neural networks and reinforcement learning

	Course Outcomes The Student will be able to	Cognitive Level	Weightage of COs in End Semester Examination
CO1	Apply basic machine learning techniques such as regression, classification	Ар	20%
CO2	Develop and analyze clustering and segmentation methods	An	20%
CO3	Applying a fuzzy logic system with fuzzification and defuzzification.	Ар	40%
CO4	Apply the concepts of neural networks and neuro fuzzy networks	Ар	20%
CO5	Improve knowledge on reinforcement learning	U	Internal Assessment

UNIT I- INTRODUCTION TO MACHINE LEARNING

(9)

Philosophy of learning in computers, overview of different forms of learning, classifications vs. regression, evaluation metrics and loss functions in classification, evaluation metrics and loss functions in regression, applications of ai in robotics.

UNIT II - CLUSTERING AND SEGMENTATION METHODS

(9)

Introduction to clustering, types of clustering, agglomerative clustering, K-means clustering, mean shift clustering, K-means clustering application study, Introduction to recognition, K-nearest neighbor algorithm, KNN application case study, principal component analysis (PCA), PCA application case study in feature selection for robot guidance.

UNIT III - FUZZY LOGIC

(9)

Introduction to fuzzy sets, classical and fuzzy sets, overview of classical sets, membership function, fuzzy rule generation, fuzzy rule generation, operations on fuzzy sets, numerical examples, fuzzy arithmetic, numerical examples, fuzzy logic, fuzzification, fuzzy sets, defuzzification, application case study of fuzzy logic for robotics application.

UNIT IV - NEURAL NETWORKS

(9)

Mathematical models of neurons, ANN architecture, learning rules, multi-layer perceptrons, back propagation, introduction of neuro-fuzzy systems, architecture of neuro fuzzy networks, application case study of neural networks in robotics.

UNIT V - RNN AND REINFORCEMENT LEARNING

(9)

Unfolding computational graphs, recurrent neural networks, application case study of recurrent networks in robotics, reinforcement learning, examples for reinforcement learning, markov decision process, major components of RL, Q-learning. application case study of reinforcement learning in robotics.

TOTAL (L:45) = 45 PERIODS

TEXT BOOKS:

- 1. Micheal negnevitsky, artificial intelligence: a guide to intelligent systems, 3rd edition, addision wesley, england, 2011.
- 2. The Elements of Statistical Learning, by Trevor Hastie, Robert Tibshirani, Jerome H. Friedman (freely available online)
- 3. Pattern Recognition and Machine Learning, by Christopher Bishop.

- 1. Bruno siciliano, oussama khatib, "handbook of robotics", 2016 2nd edition, springer
- 2. Simon haykin, "neural networks and learning machines: a comprehensive foundation", third edition, pearson, delhi 2016.
- 3. Timothy j ross, "fuzzy logic with engineering applications", 4th edition, chichester, 2011, sussex wiley.

	Mapping of COs with POs / PSOs													
	POs													Os
COs	1	2	3	4	5	6	7	8	9	10	11	12	1	2
1	3												1	
2		3												
3	3													
4					3								1	
5												2		
CO (W.A)	3	3			3							2	1	



PREREQUISITE:

• To study the various aspects of digital manufacturing.

• To inculcate the importance of DM in Product Lifecycle Management and Supply chain Management.

Course Objective:

- To formulate of smart manufacturing systems in the digital work environment.
- To interpret IoT to support the digital manufacturing.
- To elaborate the significance of digital twin.

	Course Outcomes The Student will be able to	Cognitive Level	Weightage of COs in End Semester Examination
CO1	Apply and Impart knowledge to use various elements in the digital manufacturing.	Ар	20%
CO2	Differentiate the concepts involved in digital product development life cycle process and supply chain management in digital environment.	An	20%
CO3	Develop the proper procedure of validating practical work through digital validation in Factories.	An	40%
CO4	Explore and Implement the concepts of IoT and its role in digital manufacturing.	Ар	20%
CO5	Evaluate and optimize various practical manufacturing process through digital twin.	Ар	Internal Assessment

UNIT I - INTRODUCTION TO DIGITAL MANUFACTURING AND IoT

(9

Introduction – Need – Overview of Digital Manufacturing and the Past – Aspects of Digital Manufacturing: Product life cycle, Smart factory, and value chain management – Practical Benefits of Digital Manufacturing – The Future of Digital Manufacturing. IoT Sensors – Temperature, Pressure, Gyroscope, Motion detection and proximity.

UNIT II - DIGITAL LIFE CYCLE & SUPPLY CHAIN MANAGEMENT

(9)

Collaborative Product Development, Mapping Requirements to specifications – Part Numbering, Engineering Vaulting, and Product reuse – Engineering Change Management, Bill of Material and Process Consistency – Digital Mock up and Prototype development – Virtual testing and collateral. Overview of Digital Supply Chain - Scope& Challenges in Digital SC - Effective Digital Transformation - Future Practices in SCM, New Product Development (NPD) process, stages, test marketing & product launch

UNIT III - SMART FACTORY

(9)

Smart Factory – Levels of Smart Factories – Benefits – Technologies used in Smart Factory – Smart Factory in IoT- Key Principles of a Smart Factory – Creating a Smart Factory – Smart Factories and Cyber security – Advanced Simulation Tool – Solid works, MATLAB, SIMUL8, Logisim.

UNIT IV - INDUSTRY 4.0

(9)

Introduction – Industry 4.0 –Internet of Things – Industrial Internet of Things – Framework: Connectivity devices and services – Intelligent networks of manufacturing – Cloud computing – Data analytics –Cyber physical systems (CPS) –Machine to Machine communication – Case Studies. IoT Applications in Agriculture, Healthcare, Transportation, Hospitality, Smart Grid and Energy saving.

UNIT V - STUDY OF DIGITAL TWIN

(9)

Basic Concepts – Features and Implementation – Digital Twin: Digital Thread and Digital Shadow- Building Blocks – Types – Characteristics of a Good Digital Twin Platform – Benefits, Impact & Challenges – Future of Digital Twins.

TOTAL (L:45) = 45 PERIODS

TEXT BOOKS:

- 1. Zude Zhou, Shane (Shengquan) Xie and Dejun Chen, Fundamentals of Digital Manufacturing Science, Springer-Verlag London Limited, 2012.
- 2. Alasdair Gilchrist, "Industry 4.0: The Industrial Internet of Things", A press, 2016.

REFERENCES:

- 1. Lihui Wang and Andrew YehChing Nee, Collaborative Design and Planning for Digital Manufacturing, Springer-Verlag London Limited, 2009.
- 2. Andrew Yeh Chris Nee, Fei Tao, and Meng Zhang, "Digital Twin Driven Smart Manufacturing", Elsevier Science., United States, 2019.
- 3. Alp Ustundag and Emre Cevikcan, "Industry 4.0: Managing The Digital Transformation", Springer Series in Advanced Manufacturing., Switzerland, 2017
- 4. Ronald R. Yager and Jordan Pascual Espada, "New Advances in the Internet of Things", Springer., Switzerland, 2018.

	Mapping of COs with POs / PSOs													
	POs													
COs	1	2	3	4	5	6	7	8	9	10	11	12	1	2
1	3												3	
2					3							3		
3			3			3								
4														
5														
CO (W.A)	3		3		3	3						3	3	

gn

22MEX42 ADDITIVE MANUFACTURING				
	L	Т	Р	С
	3	0	0	3

PREREQUISITE: NIL

Course Objective:

- To introduce the fundamental concepts of Additive Manufacturing (AM) technology and to identify the business opportunities and future directions in AM
- To understand the role of CAD modeling in AM and the post-processing techniques.

	Course Outcomes The Student will be able to	Cognitive Level	Weightage of COs in End Semester Examination
CO1	Evaluate the benefits and diverse applications of AM in the areas of building, bio, food, and electronics.	Ev	20%
CO2	Describe the processes, materials, advantages, and limitations of stereolithography (SLA), digital light processing (DLP), and continuous liquid interface production (CLIP).	U	20%
CO3	Generate accurate STL files and address errors through CAD software for AM.	Ар	20%
CO4	Identify the current and potential business opportunities in the AM industry and predict future trends.	An	20%
CO5	Analyze the suitable process for different AM techniques for specific applications.	An	20%

UNITI: FUNDAMENTALS OFADDITIVE MANUFACTURING AND BUSINESS OPPORTUNITIES

Need - Development of Additive Manufacturing (AM) Technology: Rapid Prototyping- Rapid Tooling-Rapid Manufacturing - Additive Manufacturing. AM Process Chain- ASTM/ISO 52900 Classification - Benefits. Applications: Building Printing - Bio Printing - Food Printing- Electronics Printing. Business Opportunities and Future Directions –

UNITII:DESIGN FOR ADDITIVE MANUFACTURING

(9)

(9)

Concepts and Objectives - AM Unique Capabilities - Part Consolidation – Topology Optimization- Generative design - Lattice Structures - Multi-Material Parts and Graded Materials - AMF Design for Part Quality Improvement: Part Orientation - Support Structure - Slicing - Tool Path Generation – Design rules for Extrusion based AM.

UNITIII:VAT POLYMERIZATION AND DIRECTED ENERGY DEPOSITION

(9)

Photo polymerization: Stereolithography Apparatus (SLA)- Materials -Process – top down and bottom up approach - Advantages - Limitations - Applications. Digital Light Processing (DLP) - Process - Advantages - Applications. Continuous Liquid Interface Production (CLIP) Technology. Directed Energy Deposition: Laser Engineered Net Shaping (LENS)- Process - Material Delivery - Materials -Benefits -Applications.

UNITIV:POWDER BED FUSION AND MATERIAL EXTRUSION

(9)

Powder Bed Fusion: Selective Laser Sintering (SLS): Process - Powder Fusion Mechanism - Materials and Application. Selective Laser Melting (SLM), Electron Beam Melting (EBM): Materials - Process - Advantages and Applications. Material Extrusion: Fused Deposition Modeling (FDM)- Process-Materials -Applications and Limitations.

UNITY:CAD MODELLING AND POST-PROCESSING

(9)

CAD Software for AM: AM file format, STL file generation, accuracy of STL files, errors and repairs in STL files, direct and adaptive slicing; Design for additive manufacturing - design for minimum material usage. Post-processing: Support material removal, surface texture improvements, aesthetic improvements, property enhancement using thermal and non-thermal techniques.

TOTAL= 45PERIODS

TEXT BOOKS:

- 1. Ian Gibson, David Rosen, Brent Stucker, MahyarKhorasani "Additive manufacturing technologies". 3rd edition Springer Cham, Switzerland. (2021). ISBN: 978-3-030-56126-0
- 2. Andreas Gebhardt and Jan-Steffen Hötter "Additive Manufacturing: 3D Printing for Prototyping and Manufacturing", Hanser publications, United States, 2015, ISBN: 978-1-56990-582-1.

- 1. Andreas Gebhardt, "Understanding Additive Manufacturing: Rapid Prototyping, Rapid Manufacturing", Hanser Gardner Publication, Cincinnati., Ohio, 2011, ISBN :9783446425521.
- 2. Milan Brandt, "Laser Additive Manufacturing: Materials, Design, Technologies, and Applications", Woodhead Publishing., United Kingdom, 2016, ISBN: 9780081004333.
- 3. Amit Bandyopadhyay and Susmita Bose, "Additive Manufacturing", 1st Edition, CRC Press., United States, 2015, ISBN-13: 978-1482223590.
- 4. Kamrani A.K. and Nasr E.A., "Rapid Prototyping: Theory and practice", Springer., United States, 2006, ISBN: 978-1-4614-9842-1.
- 5. Liou, L.W. and Liou, F.W., "Rapid Prototyping and Engineering applications: A tool box for prototype development", CRC Press., United States, 2011, ISBN: 9780849334092.

	Mapping of COs with POs / PSOs													
	POs													Os
COs	1	2	3	4	5	6	7	8	9	10	11	12	1	2
1	3												3	3
2	3	3											2	3
3			3											3
4											3			3
5							3					3	3	3
CO (W.A)	3	3	3				3				3	3	2.6	3



22MEX43 – GREEN MANUFACTURING DESIGN & PRACTICES L T P C 3 0 0 3

PREREQUISITE:

Course Objective:

- To familiarize the concept of environmental design and industrial ecology.
- To impart knowledge of air pollution and its effects on the environment.
- To emphasize knowledge about noise pollution and its control.
- To enlighten the students with knowledge about water pollution and its effects on the environment.
- To emphasize the need of green co-rating and its benefits.

	Course Outcomes The Student will be able to	Cognitive Level	Weightage of COs in End Semester Examination
CO1	Apply knowledge on the environmental design and selection of eco-friendly materials.	Ар	20%
CO2	Analyze the processes plan minimization for preventing air pollution.	An	20%
CO3	Recognize the methods to prevent noise pollution and its hazards	Ар	40%
CO4	Design and develop the impact of water demand and pollutants of water.	Ар	20%
CO5	Evaluate green co-rating and its benefits.	An/ Cr	Internal Assessment

UNIT I - DESIGN FOR ENVIRONMENT AND LIFE CYCLE ASSESSMENT

(9)

Environmental effects of design - Selection of natural friendly material - Eco design - Environmental damage Material flow and cycles – Material recycling – Emission less manufacturing- Industrial Ecology – Pollution prevention – Reduction of toxic emission – design for recycle.

UNIT II - AIR POLLUTION SAMPLING AND MEASUREMENT

(9)

Primary and Secondary Pollutants, Automobile Pollutants, Industrial Pollution, Ambient air quality Standards, Metrological aspects of air Pollution, Temperature lapse Rates and Stability-wind velocity and turbulence-Pump behavior dispersion of air Pollutants-solution to the atmosphere dispersion equation-the Gaussian Plume Model, Air pollution sampling-collection of gaseous air pollutants-collection of particulate pollutants-stock sampling, analysis of air pollutants - sulfur dioxide-nitrogen dioxide, carbon monoxide, oxidants and ozone.

UNIT III - NOISE POLLUTION AND CONTROL

(9)

Frequency and Sound Levels, Units of Noise based power radio, contours of Loudness. Effect of human, Environment and properties, Natural and Anthrogenic Noise Sources, Measuring Instruments for frequency and Noise levels, Masking of sound, Types, Kinetics, Selection of different reactors used for waste treatment, Treatment of noise at source, Path and Reception, Sources of noise, Effects of noise-Occupational Health hazards, thermal Comforts, Heat Island Effects, Radiation Effects.

UNIT IV - WATER DEMAND AND WATER QUALITY

(9)

Factors affecting consumption, Variation, Contaminants in water, Nitrates, Fluorides, Detergents, taste and odour, Radio activity in water, Criteria, for different impurities in water for portable and non-portable use, Point and non-point Source of pollution, Major pollutants of Water, Water Quality Requirement for different uses, Global water crisis issues.

UNIT V - GREEN CO-RATING

(9)

Ecological Footprint - Need For Green Co-Rating - Green Co-Rating System - Intent - System Approach - Weightage - Assessment Process - Types of Rating - Green Co-Benefits - Case Studies of Green Co-Rating

TOTAL (L:45) = 45 PERIODS

TEXT BOOKS:

- 1. Gradel.T.E. and B.R. Allenby Industrial Ecology Prentice Hall 2010
- 2. Rao M.N. and Dutta A.K. "Wastewater treatment", Oxford & IBH publishing Co. Pvt. Ltd., New Delhi, Second Edition, 2006

- 1. Gradel.T.E. and B.R. Allenby Industrial Ecology Prentice Hall 2010
- 2. Frances Cairncross– Costing the Earth: The Challenge for Governments, the Opportunities for Business Harvard Business School Press 1993.
- 3. World Commission on Environment and Development (WCED), Our Common Future, Oxford University Press 2005.
- 4. Rao M.N. and Dutta A.K. "Wastewater treatment", Oxford & IBH publishing Co. Pvt. Ltd., New Delhi, Second Edition, 2006
- 5. Rao CS Environmental Pollution Control Engineering-, Wiley Eastern Ltd., New Delhi, 2006.
- 6. Lewis H Bell and Douglas H Bell, Industrial noise control, Fundamentals and applications, Marcel Decker, 1994.

	Mapping of COs with POs / PSOs													
		POs												
COs	1	2	3	4	5	6	7	8	9	10	11	12	1	2
1			3				3						2	
2	3													
3												3		
4		3												
5														
CO (W.A)	3	3	3				3					3	2	



22MEX44 - CASTING AND WELDING PROCESSES L T P C 3 0 0 3

PREREQUISITE: NIL

Course Objective:

- To study the ferrous casting metallurgy and its applications
- To study the nonferrous casting metallurgy and its applications
- To study the ferrous welding metallurgy and its applications
- To study the welding metallurgy of alloy steels and nonferrous metals and its applications
- To Identifying the causes and remedies of various welding defects; applying welding standards and codes.

	Course Outcomes The Student will be able to	Cognitive Level	Weightage of COs in End Semester Examination
CO1	Apply comprehensive knowledge of ferrous and non- ferrous alloys, to effectively contribute to the field of metallurgical engineering.	Ар	20%
CO2	Analyze the advanced principles of solidification, microstructural analysis, alloy composition, and welding techniques.	An	20%
CO3	Design and develop advanced materials and processes in metallurgical engineering by applied comprehensive knowledge of ferrous and non-ferrous alloy.	Ар	20%
CO4	Apply ethical principles and professional responsibility in the practice and management of metallurgical engineering processes.	Ар	20%
CO5	Continuously update knowledge and skills in metallurgical engineering, including solidification processes, alloy compositions, welding techniques, and defect analysis	Ар	20%

UNIT I- FERROUS CAST ALLOYS

(9)

Solidification of pure metals and alloys and eutectics -Nucleation - Growth Process, Critical nucleus size-Super cooling- Niyama Criterion -G/R ratio- Cell- Dendritic - Random dendritic structure-Segregation and Coring- Eutectics-Compositions and alloys in Cast Irons, FG-CGI- SG structures, Metallic Glass- Mold dilation, Mold metal reactions- Structure and Section sensitivity Cast irons- family & microstructures-Alloying effects- Malleable Iron, ADI, Charge calculations- Effect of normal elements and alloying elements in steels-Compositional aspects and properties of alloy steels- melting procedure and composition control for carbon steels- low alloy steels - stainless steels- composition control- slag-metal reactions-desulphurization-dephosphorization, specifications for carbon steels- low alloy steels and stainless steels.

UNIT II - NON-FERROUS CAST ALLOYS

(9)

Copper- Aluminium- Magnesium- zinc - Nickel base alloys- melting practices - Al alloys, Mg alloys, Nickel alloys, Zinc alloys and copper alloys-modification and grain refinement of Al alloys- problems in composition control- degassing techniques -Heat Treatment of Aluminium alloys - Basics of Solution and Precipitation process. - Applications of Aluminium Alloy castings in various fields. Residual Stresses- defects in castings.

UNIT III - PHYSICAL METALLURGY OF WELDING

(9)

Welding of ferrous materials: Formation of different microstructural zones in welded plain-carbon steels. Welding of C-Mn and low-alloy steels, phase transformations in weld and heat - affected zones, cold cracking, role of hydrogen and carbon equivalent, formation of acicular ferrite and effect on weld metal toughness.

UNIT IV - WELDING OF ALLOY STEELS AND NON-FERROUS METALS

(9

Welding of stainless steels, types of stainless steels, overview of joining ferritic and martensitic types, welding of austenitic stainless steels, Sensitisation, hot cracking, sigma phase and chromium carbide formation, ways of overcoming these difficulties, welding of cast iron. Welding of non-ferrous materials: Joining of aluminium, copper, nickel and titanium alloys, problems encountered and solutions.

UNIT V - DEFECTS, WELDABILITY AND STANDARDS

(9)

Defects in welded joints: Defects such as arc strike, porosity, undercut, slag entrapment and hot cracking, causes and remedies in each case. Joining of dissimilar materials, weldability and testing of weldments. Introduction to International Standards and Codes.

TOTAL (L:45) = 45 PERIODS

TEXT BOOKS:

- 1. Heine R W, Loper C R and Rosenthal P C, "Principles of Metal Castings", Tata McGraw Hill, 2017
- 2. A.K.Chakrabarthi, 'Casting Technology and Cast Alloys, Prentice Hall, 2005.

- 1. Baldev Raj, Shankar V, Bhaduri A K, "Welding Technology for Engineers", Narosa Publications, 2009.
- 2. Beeley P, "Foundry Technology" Butterworth-Heinemann, 2001.
- 3. R.S.Parmar, 'Welding Engineering and Technology', Khanna Publishers, 2010
- 4. John Campbell, "Casting", Butterworth-Heinemann, 2003.

	Mapping of COs with POs / PSOs													
	POs													Os
COs	1	2	3	4	5	6	7	8	9	10	11	12	1	2
1	3												2	1
2		3											2	1
3			3										2	1
4								3					2	1
5												3	2	1
CO (W.A)	3	3	3					3				3	2	1



22MEX45- ENVIRONMENT SUSTANABILITY AND IMPACT A	SSES	SME	ΝT	
	L	Т	Р	С
	3	0	0	3

PREREQUISITE: Nil

Course Objective:

- To understand the concepts of Environmental Sustainability & Impact Assessment
- To familiarize the students in environmental decision making procedure.
- To identify, predict and evaluate the economic, environmental, and social impact of development activities
- To provide information on the environmental consequences for decision making
- To promote environmentally sound and sustainable development through the identification of appropriate alternatives and mitigation measures.

	Course Outcomes The Student will be able to	Cognitive Level	Weightage of COs in End Semester Examination
CO1	Apply the concepts of Environment Sustainability and trained to make decision related to Environment.	Ар	20%
CO2	Implement lifelong learning skills to make a decision that has an effect on our environment	An	20%
CO3	Evaluate the basics of environmental policy, planning and various legislation	An	40%
CO4	Design and optimize the Life cycle assessment of Environmental sustainability.	Ар	20%
CO5	Analyze the suitable sustainable urban economic development.	An/Ap	Internal Assessment

UNIT I - ENVIRONMENTAL IMPACT ASSESMENT

(9)

Environmental impact assessment objectives – rationale and historical development of EIA - Conceptual frameworks for EIA Legislative development – European community directive – Hungarian directive. Case studies on air quality, water quality, noise pollution and ecosystem upset.

UNIT II - ENVIRONMENTAL DECISION MAKING

(9)

Strategic environmental assessment and sustainability appraisal – Mitigation, monitoring and management of environmental impacts- Socio economic impact assessment. Case Studies on use of transport, making consumer decisions, planning new or improved developments and managing natural resources.

UNIT III - ENVIRONMENTAL POLICY, PLANNING AND LEGISLATION

(9)

Regional spatial planning and policy – Cumulative effects assessment – Planning for climate change, uncertainty and risk. Case studies on Strategy for the Chemical BREFs series review cycle, Carbon Monoxide Emissions from Medium Combustion Plants and Assessment of permitting stringency in industrial installations.

UNIT IV - LIFE CYCLE ASSESSMENT

(9)

Life cycle assessment; Triple bottom line approach; Industrial Ecology. Ecological foot printing, Design for Environment, Future role of LCA, Product stewardship, design, durability and justifiability, measurement techniques and reporting. Life cycle inventory analysis (LCI). Social Life Cycle Assessment (SLCA).

UNIT V - SUSTAINABLE URBAN ECONOMIC DEVELOPMENT

(9)

Spatial economics – Knowledge economy and urban regions. Case studies on market forces in the development of cities, land use within cities, urban transportation, urban problems and public policy, housing and public policy, and local government expenditures and taxes.

TOTAL (L:45) = 45 PERIODS

TEXT BOOKS:

- 1. The Application of Science in Environmental Impact Assessment, by Aaron J. MacKinnon, Peter N. Duinker, Tony R. Walker, Routledge; 1st edition (14 May 2019), ISBN-10: 0367340194
- 2. Routledge Handbook of Environmental Impact Assessment, by Kevin Hanna, Routledge; 1st edition (11 April 2022), ISBN-10: 0367244470

- Clive George, C. Collin, H. Kirkpolarice Impact Assessment and sustainable development Edward Elgar Publishing, 2007
- 2. Robort B Gibsan, Sustainability Assessment, Earth Scan publishers, 2005
- 3. Simon Dresner, The principle of sustainability Earth Scan publishers, 2008
- 4. Canter, R.L., "Environmental Impact Assessment", McGraw Hill Inc., New Delhi, 1996.
- 5. Shukla, S.K. And Srivastava, P.R., "Concepts In Environmental Impact Analysis", Common Wealth Publishers, New Delhi, 1992.
- 6. John G. Rau And David C Hooten "Environmental Impact Analysis Handbook", McGraw Hill Book Company, 1990.

	Mapping of COs with POs / PSOs													
	POs										PSOs			
COs	1	2	3	4	5	6	7	8	9	10	11	12	1	2
1	3													
2		2											2	
3			3											
4												3		
5							3							
CO (W.A)	3	2	3				3					3	2	



22MEX46-SURFACE ENGINEERING L T P C 3 0 0 3

PREREQUISITE: Nil

Course Objective:

- To study the fundamentals of surface features and different types of friction associated with metals and non-metals
- To study the different types of wear mechanism and its standard measurement.
- To study the different types of corrosion and its preventive measures
- To study the different types of surface properties and surface modification techniques
- To study the various types of materials used in the friction and wear applications

	Course Outcomes The Student will be able to	Cognitive Level	Weightage of COs in End Semester Examination
CO1	Apply the concepts and terminology of surface engineering	Ар	30%
CO2	Apply the surface engineering methods to the mechanical component	Ар	30%
CO3	Analyze the surface of the mechanical component	Ар	20%
CO4	Design surface treatments for industrial applications.	An	20%
CO5	Engage independent study as a member of team and make effective oral presentation on the surface Engineering techniques		Internal Assessment

UNIT I - SURFACES AND FRICTION

(9)

Basics of surfaces features – Roughness parameters – surface measurement - Cause of friction- Laws of friction – Static friction – Rolling Friction – Stick-slip Phenomenon - Friction properties of metal and nonmetals – Friction in extreme conditions – Thermal considerations in sliding contact.

UNIT II - WEAR (9)

Laws of Wear - Types of Wear mechanism – wear debris analysis - Theoretical wear models - Wear of metals and nonmetals – International standards in friction and wear measurements

UNIT III - CORROSION (9)

Introduction – Types of corrosion – Factors influencing corrosion – Testing of corrosion – In-service monitoring, Simulated service, Laboratory testing – Prevention of Corrosion – Material selection, Alteration of environment, Design, Cathodic and Anodic Protection, Corrosion inhibitors

UNIT IV - SURFACE TREATMENTS

(9)

Surface properties – Hydrophobic – Super hydrophobic – Hydrophilic - surface metallurgy –Surface coating Techniques – PVD – CVD – Physical CVD – Ion implantation – Surface welding – Thermal spraying – Laser surface hardening and alloying - New trends in coating technology – DLC – CNC – Thick coatings – Nanoengineered coatings – Other coatings, Corrosion resistant coatings

UNIT V - ENGINEERING MATERIALS

(9)

Introduction – High and Iow friction materials - Advanced alloys – Super alloys, Titanium alloys, Magnesium alloys, Aluminium alloys, and Nickel based alloys – Ceramics – Polymers – Biomaterials – Bio Tribology -Nano Tribology

TOTAL: 45 PERIODS

TEXT BOOKS:

- 1. G.W .Stachowiak and A.W.Batchelor, "Engineering Tribology", Butterworth-Heinemann, 2005.
- S.K. Basu, S.N.Sengupta and B.B.Ahuja ,"Fundamentals of Tribology", Prentice Hall of India, 2005. 2.

- Fontana G., "Corrosion Engineering", McGraw Hill, 1985.
- 3.
- 4.
- H lling, J. (Editor), "Principles of Tribology", MacMillian, 1984.
 Rabinowicz.E., "Friction and Wear of materials", John Willey &Sons,1995.
 Williams J.A., "Engineering Tribology", Oxford University Press, 1994.
 Joseph R. Davis, Corrosion: Understanding the Basics, ASM International, 2000.

	Mapping of COs with POs / PSOs													
	POs									PS	Os			
COs	1	2	3	4	5	6	7	8	9	10	11	12	1	2
1	3												1	
2	3												1	
3		3											1	
4			1										1	
5										1			1	
CO (W.A)	3	3	1							1			1	



22MEX47 – GREEN SUPPLY CHAIN MANAGEMEN	IT			
	L	Т	Р	С
	3	0	0	3

PREREQUISITE: Nil

- To familiar the various standards and legislation of modern green electronic manufacturing.
- To know the conventional electronic processing and lead-free electronic manufacturing techniques.

Course Objective:

- To recognize the steps involved in assembly process and understand the need of recycle the electronics
- To implement reliability and product life cycle estimation tools in green electronic manufacturing.
- To demonstrate the green electronic manufacturing procedure in real time applications.

	Course Outcomes The Student will be able to	Cognitive Level	Weightage of COs in End Semester Examination
CO1	Apply fundamentals to concise awareness of standards and legislation of modern electronic manufacturing for green environment.	Ар	20%
CO2	Optimize the conventional electronic processing and lead free electronic manufacturing techniques.	An	20%
CO3	Design and realize the assembly process and the need of recycle in electronics.	Ар	40%
CO4	Analyze reliability and product life cycle estimation tools for green electronic manufacturing.	An	20%
CO5	Validate the green electronic manufacturing procedures in real time applications.	An/ Cr	Internal Assessment

UNIT I - INTRODUCTION TO GREEN ELECTRONICS

(9)

Environmental concerns of the modern society- Overview of electronics industry and their relevant regulations in China, European Union and other key countries- global and regional strategy and policy on green electronics industry. Restriction of Hazardous substances (RoHS) - Waste Electrical and electronic equipment (WEEE) - Energy using Product (EuP) and Registration - Evaluation, Authorization and Restriction of Chemical substances (REACH).

UNIT II - GREEN ELECTRONICS MATERIALS AND PRODUCTS

(9)

Basics of IC manufacturing and its process – Electronics with Lead (Pb) – free solder pastes, conductive adhesives, Introduction to green electronic materials and products - halogen-free substrates and components. Substitution of non-recyclable thermosetting polymer based composites with recyclable materials X-Ray Fluorescence (XRF) for identifying hazardous substances in electronic products.

UNIT III - GREEN ELECTRONICS ASSEMBLY AND RECYCLING

(9)

Various processes in assembling electronics components - the life-cycle environmental impacts of the materials used in the processes - substrate interconnects. Components and process equipments - Technology and management on e-waste recycle system construction, global collaboration, and product disassembles technology. Sustainable Electronics Materials in PCB Manufacturing - Restriction of Hazardous Substances Directive in PCB Assembly.

UNIT IV - PRODUCT DESIGN AND SUSTAINABLE ECO-DESIGN

(9)

Stages of product development process in green design: Materials- Manufacturing - Packaging and use - End of Life and disposal - Design for recycling - Life Cycle Assessment (LCA), and Eco-design tools - Environmental management systems, and International standards - Eco-design in electronics industry.

UNIT V - CASE STUDIES

(9)

Reliability of green electronics systems, Reuse and recycle of End-of-Life(EOL) electrical and electronic equipment for effective waste management – Introduction of Green Supply Chain, and Modeling green products from Supply Chain point of view - A life-cycle assessment for eco-design of Cathode Ray Tube Recycling. Case studies on Green Supply Chains and Enabling RFID Technology, Healthcare, Aerospace, GSCM and construction industry.

TOTAL (L:45) = 45 PERIODS

TEXT BOOKS:

- Green Supply Chain Management, by Charisios Achillas , Dionysis D. Bochtis , Dimitrios Aidonis, Routledge; 1st edition (16 November 2018), ISBN-10 : 1138644617
- Sammy G. Shina, Green Electronics Design and Manufacturing, McGraw Hill., 2008.

REFERENCES:

- 1. David Austen, Green Electronic Morning, Ingleby Gallery, 2006.
- 2. John Hu. Mohammed Ismail, CMOS High Efficiency on Chip Power Management, Springer Publications 4th edition, 2011.
- 3. Yuhang yang and Maode Ma, Green Communications and Networks, Springer Publication., 2014.
- 4. Sanka Ganesan, Michael Pecht, Lead free Electronics, John Wiley & Sons, 2006.
- 5. Charles A. Harper, Electronic Materials and Processes Hand book, McGraw-Hill, 2010.
- 6. Sammy G. Shina, Green Electronics Design and Manufacturing, McGraw Hill., 2008.

	Mapping of COs with POs / PSOs													
	POs										PSOs			
COs	1	2	3	4	5	6	7	8	9	10	11	12	1	2
1	3		3										2	
2											3			
3		2					3							
4														
5														
CO (W.A)	3	2	3				3				3		2	

gn

22MEX48 - PRODUCT LIFE CYCLE MANAGEMENT L T P C 3 0 0 3

PREREQUISITE: Nil

Course Objective:

- To study about the history, concepts and terminology in PLM
- To learn the functions and features of PLM/PDM
- To develop different modules offered in commercial PLM/PDM tools
- To demonstrate PLM/PDM approaches for industrial applications
- To use PLM/PDM

	Course Outcomes The Student will be able to	Cognitive Level	Weightage of COs in End Semester Examination
CO1	Summarize the history and apply the concepts and terminology of PLM.	Ар	30%
CO2	Apply the features of PLM/PDM.	Ар	30%
CO3	Analyze the different modules offered in commercial PLM/PDM tools.	Ар	20%
CO4	Design PLM/PDM for industrial applications.	An	20%
CO5	Engage independent study as a member of team and make effective oral presentation on the application of PLM	U	Internal Assessment

UNIT I - INTRODUCTION TO PRODUCT LIFECYCLE MANAGEMENT

(9)

Introduction to PLM, Fundamentals of PLM- Objective of PLM -Activities of PLM -Joined-up and Holistic Approach Generic Product Lifecycle Phases, PLM Grid, Components of PLM Grid, Why PLM, How PLM.

UNIT II - COMPLEX AND CHANGING ENVIRONMENT

(9)

Changes and Interconnections, Macroeconomic and Geopolitical Changes, Environmental and Social Changes Corporate Changes, Technological Changes, Product Changes, The Result and the Requirements

UNIT III - PLM DEPLOYMENT AND BUSINESS BENEFITS

(9)

Deployment Stages of PLM, PLM maturity model, Realization stage of the project, Accomplishing change, Business benefits of a PLIM system -Factors leading to PLM, Benefits of the PLM system, Improving the productivity of labour, Costs of quality, PLM and data warehousing as a tool to support decision-making

UNIT IV - SERVICE INDUSTRY AND PLM

(9)

Introduction to service, Further productization of services, Making a service, PLM in service business - PLM challenges in service business, Services modularization, Making items out of product functions, IT specifically variable product.

UNIT V - PRODUCT AND PRODUCT MANAGEMENT STRATEGY AS A PART OF BUSINESS STRATEGY

(9)

Product lifecycle management as a business strategy tool, From changes in the business environment to product strategy, Making a product strategy, Product management strategy, Time to market, Time to react, Time to volume, Time to service, Electronic business and PLM

TOTAL (L:45) = 45 PERIODS

TEXT BOOKS:

- John Stark, "Product Lifecycle Management: 21st Century Paradigm for Product Realisation", Springer Publisher, 2011 (2nd Edition).
- 2. AnttiSaaksvuori and Anselmilmmonen, "Product Lifecycle Management", Springer Publisher, 2008 (3rd Edition)

- 1. International Journal of Product Lifecycle Management, Inderscience Publishers
- 2. Ivica Cmkovic, Ulf Asklund and Annita Persson Dahlqvist, "Implementing and Integrating ProductData
- 3. Management and Software Configuration Management", Art ech House Publishers, 2003.

	Mapping of COs with POs / PSOs													
POs										PSOs				
COs	1	2	3	4	5	6	7	8	9	10	11	12	1	2
1													1	
2	3												1	
3		3											1	
4			1										1	
5										1			1	
CO (W.A)	3	3	1							1			1	



22MEZ01 VALUE ENGINEERING | L | T | P | C | | 3 | 0 | 0 | 3

PREREQUISITE:

Course Objective:

- To introduce the concept of value engineering for eliminating the unnecessary costs.
- To understand the elements of cost and worth.
- To acquire knowledge on various value engineering techniques.
- To provide awareness about team dynamics and job plan.
- To introduce the financial aspects and human factors of value engineering.

	Course Outcomes The Student will be able to	Cognitive Level	Weightage of COs in End Semester Examination
CO1	Apply knowledge of cost elements by creating a detailed cost-breakdown structure for the product. Categorize costs into direct and calculate the total cost of production.	АР	30
CO2	Explore how each function contributes to the overall purpose and usability of the product, considering both technical and user experience aspects.	AN	30
CO3	Investigate current industrial processes and systems to identify inefficiencies, redundancies, or areas with potential for improvement.	AN	20
CO4	Examine the methods used to review and audit the outcomes of the project. Analyze how well the audit phase identifies areas for improvement and informs future practices.	AN	20
CO5	Analyze the impact of value engineering on ROI by comparing the costs saved versus the initial investment required to implement changes. Consider the payback period and long-term financial benefits.	AN	Internal Assessment

UNIT I - VALUE AND FUNCTION

(9)

Seven types values - economic value - cost, use, esteem and exchange values - mathematical model of value - types and levels of functions - function identification - method of finding functions of a product - case study - vocabulary of verbs and nouns.

UNIT II - COST AND WORTH

(9)

Cost and price - elements of cost - direct material, direct labour, direct expenses, overheads - calculation of cost - case study - method of determining function cost - evaluation of worth - guidelines to find out worth - value gap and value index.

UNIT III - VALUE ENGINEERING TECHNIQUES

(9)

Brainstorming and Gordon techniques - feasibility ranking - morphological analysis technique - ABC analysis - probabilistic approach - make or buy - function-cost-worth analysis - FAST - weighted evaluation method - evaluation matrix - life cycle cost.

UNIT IV - TEAM DYNAMICS AND JOB PLAN

(9)

Team structure - team building - physical, intellectual, spiritual transformations - job plan - orientation phase - information phase - function phase - creative phase - evaluation phase - recommendation phase - implementation phase - audit phase.

UNIT V - FINANCIAL ASPECTS AND HUMAN RELATION

(9)

Break-even point - payback period - return on investment - discounted cash flows - balance sheet and profit and loss account - human aspects in value engineering - individual ego states - techniques of transactions - human interactions - Managerial grid.

TOTAL (L:45) = 45 PERIODS

TEXT BOOKS:

- 1. Mukhophadhyaya A K, "Value Engineering", 1st ed., Sage Publications Pvt. Ltd., New Delhi, 2003.
- 2. Mukhophadhyaya A K, "Value Engineering Mastermind", 1st ed., Sage Publications Pvt. Ltd., New Delhi, 2009.

REFERENCES:

- 1. Richard J Park, "Value Engineering A plan for inventions", St. Lucie Press, London, 1998.
- 2. Iyer. S. S, "Value Engineering: A How to Manual", 3rd ed., New age publishers, 2009.
- 3. Larry W Zimmesman. P E , "Value Engineering : A Practical approach for owners designers and contractors", 1st ed., CBS Publishers, Delhi, 2010.
- 4. Theodore C. Fowler, "Value Analysis in Design", 1st ed., SAVE International, 2001.
- 5. Lawrence D. Miles., "Techniques of Value Analysis and Engineering", Lawrence D. Miles Value Foundation, 3rd Edition, 2015.

СО	POs												PSOs	
	1	2	3	4	5	6	7	8	9	10	11	12	1	2
1	3												2	
2			3										2	
3			3										2	
4			2										2	
5			2										2	
CO (W.A)	3		2.5										2	

gn

22MEZ02 ERGONOMICS IN DESIGN L T P C 3 0 0 3

PREREQUISITE:

- To introduce to industrial design based on ergonomics.
- To consider ergonomics concept in manufacturing.

Course Objective:

- To apply ergonomics in design of controls and display.
- To apply environmental factors in ergonomics design.
- To develop aesthetics applicable to manufacturing and product.

	Course Outcomes The Student will be able to	Cognitive Level	Weightage of COs in End Semester Examination
CO1	Apply the concept of ergonomics in the industrial design.	AP	20
CO2	Analyse the importance of ergonomics in creation of manufacturing system.	АР	40
CO3	Design of controls and display in the working environment.	AN	20
CO4	Examine the significance of ergonomics in preserving an elevated aesthetic appeal within the manufacturing sector.	AN	20
CO5	Engage in an independent study as a team and make effective oral presentation on the practical applications of ergonomics across diverse industrial settings.	AN	Internal Assessment

UNIT I - INTRODUCTION

(9)

An approach to industrial design, Elements of design structure for industrial design in engineering application in modern manufacturing systems- Ergonomics and Industrial Design: Introduction to Ergonomics, Communication system, general approach to the man-machine relationship, Human component of work system, Machine component of work system, Local environment-light, Heat, Sound.

UNIT II - ERGONOMICS AND PRODUCTION

(9

Introduction, Anthropometric data and its applications in ergonomic, working postures, Body Movements, Work Station Design, Chair Design. Visual Effects of Line and Form: The mechanics of seeing, Psychology of seeing, Figure on ground effect, Gestalt's perceptions - Simplicity, Regularity, Proximity, Wholeness. Optical illusions, Influences of line and form.

UNIT III - DESIGN PRINCIPLES FOR DISPLAY AND CONTROLS

(9

Displays: Design Principles of visual Displays, Classification, Quantitative displays, Qualitative displays, check readings, Situational awareness, Representative displays, Design of pointers, Signal and warning lights, colour coding of displays, Design of multiple displays Controls: Design considerations, Controls with little efforts – Push button, Switches, rotating Knobs. Controls with muscular effort – Hand wheel, Crank, Heavy lever, Pedals. Design of controls in automobiles, Machine Tools.

UNIT IV - ENVIRONMENTAL FACTORS

(9)

Colour: Colour and light, Colour and objects, Colour and the eye – after Image, Colour blindness, Colour constancy, Colour terms – Colour circles, Munsel colour notation, reactions to colour and colour combination – colour on engineering equipments, Colour coding, Psychological effects, colour and machine form, colour and style.

UNIT V - AESTHETIC CONCEPTS

(9)

Concept of unity, Concept of order with variety, Concept of purpose, Style and environment, Aesthetic expressions - Symmetry, Balance, Contrast, Continuity, Proportion. Style - The components of style, House style, Style in capital good. Introduction to Ergonomic and plant layout software's, total layout design.

TOTAL (L:45) = 45 PERIODS

TEXT BOOKS:

- 1. Ergonomics in Design: Methods and Techniques (Human Factors and Ergonomics) by Marcelo M. Soares, Francisco Rebelo.
- 2. Ergonomics in Product Design by Sendpoints Publishing Co. Ltd.

- 1. Benjamin W.Niebel, Motion and Time Study, Richard, D. Irwin Inc., 7thEdition, 2002.
- 2. Bridger, R.C., Introduction to Ergonomics, 2ndEdition, 2003, McGraw Hill Publications.
- 3. Martin Helander, A Guide to human factors and Ergonomics, Taylor and Francis, 2006.
- 4. Brain Shakel, "Applied Ergonomics Hand Book", Butterworth Scientific London 1988.
- 5. Mayall W.H. "Industrial design for Engineers", London Hiffee books Ltd., 1988.

СО	POs													PSOs	
	1	2	3	4	5	6	7	8	9	10	11	12	1	2	
1	3												2		
2	3												2		
3			3										2		
4			3										2		
5			2										2		
CO (W.A)	3		2.7										2		



22MEZ03 INDUSTRIAL SAFETY				
	L	Т	Р	С
	3	0	0	3

PREREQUISITE:Nil

- To learn the characteristics of industrial hazards, and demonstrate the ability to assess and mitigate them effectively
- To study the Factories Act 1948 and other relevant regulations for hazard prevention and fire fighting.
- **Course Objective:**
- To analyze maintenance data, optimize maintenance schedules, and minimize downtime.
- To study the decision tree models for various types of industrial equipments.
- To learn the periodic and preventive maintenance plans for different types of industrial equipments.

	Course Outcomes The Student will be able to	Cognitive Level	Weightage of COs in End Semester Examination
CO1	Employ systematic fault tracing methodologies and decision tree analysis for effective diagnostics and fault resolution.	Ар	20%
CO2	Apply safety principles to mitigate industrial hazards and modern fire prevention technologies	Ар	20%
CO3	Analyze the maintenance strategies using engineering principles, data analytics, and machine learning.	An	20%
CO4	Implement wear and corrosion prevention techniques, including appropriate lubrication methods and corrosion control strategies.	Ар	20%
CO5	Apply periodic and preventive maintenance programs using CMMS and EAM systems to enhance equipment reliability.	Ар	20%

UNIT I - INDUSTRIAL SAFETY

(9)

Accident, causes, types, results and control, mechanical and electrical hazards, types, causes and preventive steps/procedure, describe salient points of factories act 1948 for health and safety, wash rooms, drinking water layouts, light, cleanliness, fire, guarding, pressure vessels, etc, Safety color codes. Modern fire prevention technologies and firefighting equipment. Role of automation and robotics in industrial safety

UNIT II - MAINTENANCE ENGINEERING

(9)

Definition and aim of maintenance engineering, Primary and secondary functions and responsibility of maintenance department, Types of maintenance, Types and applications of tools used for maintenance, Maintenance cost & its relation with replacement economy, Service life of equipment. Maintenance Optimization through Data Analytics and Machine Learning.

UNIT III - WEAR AND CORROSION AND THEIR PREVENTION

(9)

Wear- types, causes, effects, wear reduction methods, lubricants-types and applications, Lubrication methods, general sketch, working and applications, i. Screw down grease cup, ii. Pressure grease gun, iii. Splash lubrication, iv. Gravity lubrication, v. Wick feed lubrication vi. Side feed lubrication, vii. Ring lubrication, Definition, principle and factors affecting the corrosion. Types of corrosion, corrosion prevention methods.

UNIT IV - FAULT TRACING

(9)

Fault tracing-concept and importance, decision tree concept, need and applications, Remote monitoring and diagnostics for fault tracing, sequence of fault finding activities, show as decision tree, draw decision tree for problems in machine tools, hydraulic, pneumatic, automotive, thermal and electrical equipment's like, i. Any one machine tool, ii. Pump iii. Air compressor, iv. Internal combustion engine, v. Boiler, vi. Electrical motors, Types of faults in machine tools and their general causes.

UNIT V -PERIODIC AND PREVENTIVE MAINTENANCE

(9)

Periodic inspection-concept and need, degreasing, cleaning and repairing schemes, overhauling of mechanical components, overhauling of electrical motor, common troubles and remedies of electric motor, repair complexities and its use, definition, need, steps and advantages of preventive maintenance. Steps/procedure for periodic and preventive maintenance of: i. Machine tools, ii. Pumps, iii. Air compressors, iv. Diesel generating (DG) sets Program and Advantages of preventive maintenance. Repair cycle concept and importance .Maintenance planning and scheduling optimization using CMMS and EAM systems.

TOTAL=45PERIODS

TEXTBOOKS:

- 1. L M Deshmukh, Industrial Safety Management, Tata McGraw-Hill Education, 2005.
- 2. Charles D. Reese, Occupational Health and Safety Management: A Practical Approach, CRC Press, 2003

- 1. Edward Ghali, V. S. Sastri, M. Elboujdaini, Corrosion Prevention and Protection: Practical Solutions, John Wiley & Sons, 2007.
- 2. Garg, HP, Maintenance Engineering, S. Chand Publishing.
- 3. J Maiti, Pradip Kumar Ray, Industrial Safety Management: 21st Century Perspectives of Asia, Springer, 2017.
- 4. R. Keith Mobley, Maintenance Fundamentals, Elsevier, 2011.
- 5. W. E. Vesely, F. F. Goldberg, Fault Tree Handbook, Create space Independent Pub, 2014

	Mapping of COs with POs / PSOs															
Cos	POs													PSOs		
	1	2	3	4	5	6	7	8	9	10	11	12	1	2		
1		3											2			
2	3					3		2				2	2			
3		3											2			
4	3					3						2	2			
5	2							2				2		2		
CO (W.A)	3	3	3	-	-	3	-	2		-	-	2	2	2		



22MEZ04 PROCESS PLANNING AND COST ESTIMA	OITA	N		
	L	Т	Р	С
	3	0	0	3

PREREQUISITE:

- To introduce the steps involved in Process Planning and computer aided process planning.
- To acquire knowledge on elements of cost and estimation of cost.

Course Objective:

- To know about the procedure for material cost estimation and weight estimation.
- To know about the techniques in estimation of time and cost of machining and forging.
- To introduce the techniques in estimation of time and cost of welding.

	Course Outcomes The Student will be able to	Cognitive Level	Weightage of COs in End Semester Examination
CO1	Apply CAPP systems to automate and enhance process planning by integrating product data and selecting optimal machining strategies.	AP	20
CO2	Utilize cost estimation procedures to formulate a quantitative assessment of quality output.	AP	20
CO3	Apply estimation methodologies in forging and welding processes to determine their respective costs.	AP	20
CO4	Analyse the importance of machining time on quality production in lathe, milling, shaping, planning and grinding.	AN	20
CO5	Collaboratively conduct an independent study and deliver a compelling oral presentation on designing an effective process planning.	AN/C	Internal Assessment

UNIT I - PROCESS PLANNING

(9)

Product design and analysis - process selection, planning, steps involved, responsibilities of process planning engineer - steps involved in product design - process design - steps in process selection - variant and generative process planning.

UNIT II - ELEMENTS OF COST AND COST ESTIMATION

(9)

Classification of costs - Cost estimation - functions of cost estimate - costing - types of estimates - methods of cost estimation - variations in cost estimates - data needed and data sources - estimating procedure - selling price - estimation of labor cost, material cost - allocation of overhead charges.

UNIT III - MATERIAL COST AND WEIGHT ESTIMATION

(7

Steps of estimating material cost - mensuration - area and perimeter, areas of irregular shapes, volume and surface area of solids, centroid, surface areas using centroid, volume of solid of revolution - material weight and cost estimation - steps involved.

UNIT IV - ESTIMATION OF MACHINING TIME

(9)

Estimation of machining time - importance of machine time calculation - calculation of machining time for different lathe operations, drilling and boring - machining time calculation for milling, shaping and planning - machining time calculation for grinding.

UNIT V - ESTIMATION OF FORGING AND WELDING COST

(9

Forging - types of forging - forging operations - losses in forging - estimation of forging cost - Welding - terminologies - types of welding - fusion and pressure welding - types of welded joints - techniques of welding - leftward and rightward welding, estimation of welding cost.

TEXT BOOKS:

- 1. Gideon Halevi, "Process and operation planning", 2nd ed., Springer-Verlag New York, 2003.
- 2. Panneerselvam R, "Process Planning and Cost Estimation", Prentice-Hall of India Pvt.Ltd, 2016.

- 1. Adithan.M, "Process Planning and Cost Estimation", New Age International Publishers, 2015.
- 2. Peter Scallan, "Process planning, The Design/Manufacture interface", Butterworth-Heinemann, 2003.
- 3. G.B.S. Narang, V. Kumar, "Production and Costing", Khanna Publishers, 2000.
- 4. Peter scalon, "Process planning, Design/Manufacture Interface", Elsevier science technology Books, Dec 2002.
- 5. Chitale A.V. and Gupta R.C., "Product Design and Manufacturing", 2nd Edition, PHI, 2002.

СО	POs													PSOs	
	1	2	3	4	5	6	7	8	9	10	11	12	1	2	
1	3	2	2	2					1		1	1	2	1	
2	3	3	2	2					1		1	1	2	1	
3	3	3	2	2					1		1	1	2	1	
4	3	3	2	2					1		1	1	2	1	
5	3	3	2	2					1		1	1	2	1	
CO (W.A)	3	2.8	2	2					1		1	1	2	1	



22MEM01 BASICS OF ELECTRIC VEHICLES L T P C 3 0 0 3

PREREQUISITE:

- To introduce learner about EV and its fundamentals.
- To infer knowledge on electric propulsion technology.

Course Objective:

- To acquire the knowledge on power sources and energy storages.
- To gain knowledge on hybrid electric vehicle.
- To understand the principles of fuel cell hybrid electric drive train.

	Course Outcomes The Student will be able to	Cognitive Level	Weightage of COs in End Semester Examination
CO1	Apply the concepts of electric drives in vehicles	Ар	40
CO2	Implement an induction motor drive system in a practical application	Ар	20
CO3	Analyze the performance of various battery types in terms of energy density, power density, cycle life, and safety	An	20
CO4	Investigate the working principles of series hybrid electric drive trains, where the electric motor is the sole means of propulsion	An	20
CO5	Engage in an independent study as a team and make effective oral presentation on the practical applications of electric vehicles	Ар	Internal Assessment

UNIT I - INTRODUCTION TO ELECTRIC VEHICLES

(9)

Importance of different transportation development strategies to future oil supply - History of EVs - General description of Vehicle movement - Configurations of EVs - Performance of EVs: Traction motor characteristics - Tractive effort and transmission. Requirement - Vehicle performance - Tractive effort in normal driving - Energy consumption, Indian standards for EV.

UNIT II - ELECTRIC PROPULSION SYSTEMS

(9)

Induction motor drives: Types and working principles, Basic operation principles of induction motors - Motor Torque characteristics, Power electronic control - Field orientation control - Voltage source inverter for FOC - Permanent magnetic BLDC motor drives: Basic principles of BLDC motor drives - BLDC machine. Construction and classification - SRM drives: Basic magnetic structure - Modes of operation - Sensor less control, EESM Technology & Applications.

UNIT III - ENERGY STORAGES

(

Electrochemical batteries: Electrochemical reactions - Thermodynamic voltage - Specific energy - Specific power - Energy efficiency. Battery technologies - Lead—acid battery - Nickel-based batteries - Lithium-based batteries - Sodium based batteries - Lithium Ferro Phosphate batteries - Ultra capacitors - Ultra-high-speed flywheels - Hybridization of energy storage. Introduction to BMS.

UNIT IV - HYBRID ELECTRIC VEHICLES

()

Concept of hybrid electric drive trains - Architectures of EV & hybrid electric drive trains: Series hybrid electric drive trains (Electrical coupling) - Parallel hybrid electric drive trains (Mechanical coupling) - Hybrid drive trains with both torque and speed coupling, Comparison of operating cost of EV and ICE vehicles.

UNIT V - SOLAR AND FUEL CELL HYBRID ELECTRIC DRIVE TRAIN

(9)

Solar power technology - Fuel cell technologies - Fuel cell hybrid Electric drive train design: Configuration - Control strategy - Safety aspects in handling EVs &FCEVs, Current challenges in EV adoption.

TOTAL (L:45) = 45 PERIODS

TEXT BOOKS:

1. Mehrded Ehsani, Yimin Gao & Ali Emadi, "Modern Electric, Hybrid Electric, and Fuel Cell Vehicles: Fundamentals, Theory and Design", 2nd ed., CRC Press, USA, 2017.

- 1. Iqbal Hussain, "Electric and Hybrid Vehicles: Design Fundamentals", 2nd ed., CRC Press, USA, 2011.
- 2. Chris Mi, Abul Masrur M & David Wenzhong Gao, "Hybrid Electric Vehicles Principles And Applications With PracticalPerspectives", 1st ed., Wiley Publication, UK, 2011.
- 3. Akash Kumar Bhoi, Jens Bo Holm-Nielsen, Nil Patel, Sanjeevikumar Padmanaban, "Electric Vehicles: Modern Technologies and Trends (Green Energy and Technology)", Springer, 2020.

СО	POs												PSOs	
	1	2	3	4	5	6	7	8	9	10	11	12	1	2
1	3													
2	3													
3		3	2											
4				3										
5						2			1	2		2		
CO (W.A)	3	3	2	3		2			1	2		2		



22MEM02 ELECTRIC VEHICLE ARCHITECTURE AND CONTROL SYSTEM L T P C 3 0 0 3

PREREQUISITE: Nil

- To teach the basics of vehicle architecture
- To introduce the vehicle mechanics

Course Objective:

- To provide knowledge on transmission systems and brakes.
- To impart the knowledge of plug-in HEV
- To introduce the control systems in EV and HEV

	Course Outcomes The Student will be able to	Cognitive Level	Weightage of COs in End Semester Examination
CO1	Apply the correct vehicle architectures for the commercial passenger an sports vehicles	Ар	40%
CO2	Analyze the vehicle mechanics like kinetics and dynamics of vehicle motions along with various components	An	20%
CO3	Select the transmissions systems and braking systems on EV	An	20%
CO4	Analyze the working and constructions of plug-in HEV, PHEV, Solar and FCEV	Ар	20%
CO5	Engage in independent study as a member of team and model the power train components using software	Ар	Internal Assessment

UNIT I - VEHICLE ARCHITECTURE AND SIZING

(9)

Electric Vehicle History and Evolution of Electric Vehicles. Series, Parallel and Series parallel Architecture, Micro and Mild architectures - Mountain Bike - Motorcycle- Electric Cars, Heavy Duty, Sports EVs. - Details and Specifications - Fundamentals of Diode, Bi polar switch, Transistors, Capacitors

UNIT II - VEHICLE MECHANICS

(9)

Vehicle mechanics - Roadway fundamentals, Laws of motion, Vehicle Kinetics, Dynamics of vehicle motion, propulsion power, velocity and acceleration, Tire – Road mechanics, Propulsion System Design

UNIT III - POWER COMPONENTS AND BRAKES

(9)

Power train Component sizing - Gears, Clutches, Differential, Transmission and Vehicle Brakes. EV power train sizing, HEV Powertrain sizing, Examples - Modeling of the components in MATLAB/SIMULINK

UNIT IV - PLUG-IN HYBRID ELECTRIC VEHICLE

(9)

Introduction-History-Comparison with electrical and hybrid electrical vehicle-Construction and working of PHEV- Block diagram and components – Types of charging, Charging mechanisms- Advantages of PHEVs – FCEV architecture

UNIT V - SOLAR AND FUEL CELL HYBRID ELECTRIC DRIVE TRAIN

(9)

Control Design Preliminaries - Introduction - VCU - Transfer Functions - Bode plot analysis, Control of AC machines, Vehicle supervisory control, Mode selection strategy in Hybrid vehicle, Thermal aspects of Electronic components

TOTAL (L:45) = 45 PERIODS

TEXT BOOKS:

- 1. Mehrdad Ehsani, YiminGao, Sebastian E. Gay, Ali Emadi, 'Modern Electric, Hybrid Electric and Fuel Cell Vehicles: Fundamentals, Theory and Design', CRC Press, 2004.
- 2. Advanced Electric Drive Vehicles, Ali Emadi, CRC Press, First ed., 2017.

- 1. Build Your Own Electric Vehicle, Seth Leitman, Bob Brant, McGraw Hill, Third ed., 2013.
- 2. The Electric Vehicle Conversion Handbook: How to Convert Cars, Trucks, Motorcycles, and
- 3. Bicycles -- Includes EV Components, Kits, and Project Vehicles Mark Warner, HP Books, 2011.
- 4. Heavy-duty Electric Vehicles from Concept to Reality, Shashank Arora, Alireza Tashakori Abkenar, Shantha Gamini Jayasinghe, Kari Tammi, Elsevier Science, 2021
- 5. Electric Vehicles Modern Technologies and Trends, Nil Patel, Akash Kumar Bhoi, Sanjeevikumar Padmanaban, Jens Bo Holm-Nielsen Springer, 2020
- 6. Giancarlo Genta, Lorenzo Morello, "The Automotive Chassis: Volume 1: Components Design (Mechanical Engineering Series), Springer, 2nd ed., 2019

	Mapping of COs with POs / PSOs													
POs											PSOs			
COs	1	2	3	4	5	6	7	8	9	10	11	12	1	2
1	3													
2		3												
3	3													
4		3												
5					1	1					1	2		
CO (W.A)	3	3			1	1					1	2		



22MEM03 - MATERIALS FOR ELECTRIC VEHICLES L T P C 3 0 0 3

PREREQUISITE: Nil

Course Objective:

- To provide the knowledge about the chassis types and materials of the vehicle.
- To acquire the knowledge of battery types and materials
- To learn the basic concept of motor, brake and semiconductor materials
- To study the manufacturing process in the batteries.
- To understand the basis of materials and testing

	Course Outcomes The Student will be able to	Cognitive Level	Weightage of COs in End Semester Examination
	Illustrate the different chassis and materials used in electric vehicles (EVs).	Ар	40%
CO2	Distinguish between the various types of batteries used in EVs.	An	20%
CO3	Evaluate the manufacturing processes of EV batteries.	An	20%
CO4	Develop criteria for selecting materials and testing procedures for optimizing EV components performances	An	20%
CO5	Conduct investigation on materials for electric vehicles while working as a member of a team/individual	An	Internal Assessment

UNIT I - CHASSIS TYPES AND MATERIALS

(9)

Overview of materials, Introduction to chassis, types- Conventional chassis, Non-conventional chassis, Full forward chassis, Semi-forward chassis, Bus chassis, Engine at front chassis, Rear chassis and Center chassis. Chassis materials, Weightless composite materials

UNIT II - BATTERIES TYPES AND MATERIALS

(9)

Types of Batteries, materials- Batteries-Lithium-ion battery & Lead acid battery basics, Special characteristics of lead acid batteries, Battery life and maintenance, Battery charging, Summary, Nickel-based Batteries-Introduction, Nickel cadmium, Nickel metal hydride batteries, battery packaging materials, Battery pack encapsulation materials, fire retardant grade materials, other new materials

UNIT III - MATERIALS FOR MOTORS, BRAKES & SEMICONDUCTORS

(9)

Introduction of motor, types, materials for rotor, stator, body, armature, shaft, bearings, Introduction to brake, types, selection of brake materials. Neodymium permanent magnets, Hydrogen compatible Materials – Metals and Polymers, Semiconductor materials

UNIT IV - MANUFACTURING OF BATTERIES

(9)

Introduction to manufacturing of batteries, battery production process-electrode manufacturing, mixing, coating & drying, calendaring, slitting, cell assembly-notching, stacking, pouch assembly - Forming, aging and validation.



(9)

Classification of material testing, Purpose of testing, Selection of material, Development of testing, Testing organizations and its committee, Testing standards, Result Analysis, Advantages of testing.

TOTAL(L:45) = 45 PERIODS

TEXT BOOKS:

- 1. Vladimir Kobelev, "Design and Analysis of Composite Structures for Automotive Applications Chassis and Drivetrain" Wiley, 2019.
- 2. Austin Hughes, William Drury, "Electric Motors and Drives: Fundamentals, Types and Applications", 4th ed., Newnes, 2013.

- 1. Metals Handbook: Mechanical testing, (Volume 8) ASM Handbook Committee, 9th ed., American Society for Metals, 1978.
- 2. Guangjin Zhao, "Reuse and Recycling of Lithium-Ion Power Batteries", John Wiley & Sons, 2017.
- 3. Keisuke Fujisaki, "Magnetic material for motor drive system: fusion technology of electromagnetic fields", Springer, 1st ed., 2019.
- 4. Brian Cantor, P. Grant, C. Johnston, "Automotive engineering: lightweight functional and novel materials", Taylor & Francis, 2008

	Mapping of COs with POs / PSOs													
POs										PS	Os			
COs	1	2	3	4	5	6	7	8	9	10	11	12	1	2
1	3													
2		3												
3		3												
4	2		3											
5				2					1	1		1		
CO (W.A)	2.5	3	3	2					1	1		1		



22MEM04 POWERTRAIN DESIGN FOR ELECTRIC VEHICLES L T P C 3 0 0 3

PREREQUISITE: Nil

To introduce the types of structure, construction details and working principle of EV

Course Objective:

- To learn about the design of different electric motor for drives
- To learn about the various types of transmission systems
- To acquire knowledge on auxiliary system, steering, brakes and suspension
- To know the electric vehicles safety and types of advanced technologies

	Course Outcomes The Student will be able to	Cognitive Level	Weightage of COs in End Semester Examination
CO1	Apply the working principles and functions of electric motors to an electric vehicle.	Ар	40%
CO2	Analyze the various components of an electric vehicles and electric drive systems	An	20%
CO3	Analyze the transmission systems and control systems like steering, braking and suspension systems in electric vehicles	An	20%
CO4	Employ the concept of safety systems and advanced technologies in electric vehicles.	Ар	20%
CO5	Conduct investigation on the power train systems for electric vehicles as a member of a team/individual.	Ар	Internal Assessment

UNIT I - COMPONENTS OF EV

(9)

Vehicle construction - chassis - frame and body - aerodynamics, resistances and Moments – battery – power converter – Electric motor – generator, inverter – Rectifier – coupler – controller – Pure Electric vehicles – Hybrid electric vehicles – Plug in Hybrid Electric vehicle – Vehicle dynamics, Case studies of successful EV models and companies

UNITII - ELECTRIC DRIVE SYSTEM

(9)

Introduction-Transfer function for DC motor / load and converter – Closed loop control with Current and speed feedback–Armature voltage control and field weakening mode - DC Series Motor - Induction motors - Brushless DC Motor - Permanent Magnet Synchronous Motor (PMSM) - Three Phase AC Induction Motors - Switched Reluctance Motors (SRM) - Torque speed curve

UNIT III - TRANSMISSION SYSTEM

(9)

E pedal - Electric power converter – Electric booster - power train controller – Driver type - Drive power Torque converter - Reduction gear-Power split device- driveshaft - differential – axles - Drive wheels

UNIT IV - STEERING, BRAKES AND SUSPENSION SYSTEM

(9)

Principle of steering - steering geometry - steering linkages - steering gear box - power steering - brakes – types and construction - drum brake, disc brake, pneumatic braking system, hydraulic braking system and antilock braking system (ABS) - types of front and rear axle - suspension system - types and construction - coil spring, leaf spring, stabilizer bars - air suspension - shock absorber

UNIT V - SAFETY SYSTEMS & ADVANCED TECHNOLOGY

(9)

Air bags - Electronic Brake Distribution (EBD) - Electronic Stability Program (ESP) - Traction Control System (TCS) - Global Positioning System (GPS) - Collision avoiding system - Tyre pressure monitoring system (TPMS), Cruise controller - driver information system - Advanced driver assistance systems (ADAS), Autonomous vehicles - IoT, Connected cars, Cyber Physical System (CPS) - Safety sensors.

TOTAL (L:45) = 45 PERIODS

TEXT BOOKS:

- William H. Crouse and Donald L Anglin, "Automotive Mechanics", 10th ed., McGraw Hill Education (India) Private Limited, 2006.
- 2. Babu.A.K and Ajit Pal Singh, "Automobile Engineering", 1st ed., S.Chand Publications, 2013...

- Vijayakumar Gali, Luciane Neves Canha, Mariana Resener, Bibiana Ferraz, Madisa V.G. Varaprasad "Advanced Technologies in Electric Vehicles Challenges and Future Research Developments" Academic Press, 1st ed., 2023
- 2. Marco Mileti, Patrick Strobl, Hermann Pflaum, Karsten Stahl, "Design of a Hyper-High-Speed Powertrain for EV to Achieve Maximum Ranges", Springer Berlin Heidelberg, 2023
- 3. Ronald K Jurgen, "Automotive Electronics Handbook", McGraw Hill, Inc, 1999.
- 4. Tom Denton, "Automobile Electrical and Electronic Systems", Edward Arnold publications, 1995
- 5. Kirpal Singh, "Automobile Engineering Vol.1 & 2", Standard Publishers, New Delhi, 2011

	Mapping of COs with POs / PSOs													
POs										PS	Os			
COs	1	2	3	4	5	6	7	8	9	10	11	12	1	2
1	3													
2		3												
3		3												
4	3													
5						1		2	1	2		2		
CO (W.A)	3	3				1		2	1	2		2		



22MEM05 BATTERY MANAGEMENT IN ELECTRIC VEHICLES L T P C 3 0 0 3

PREREQUISITE: Nil

- To introduce learner about batteries and its parameters
- To infer knowledge on operational factors of battery technology
- To acquire the knowledge on lead acid batteries.
- To understand the battery management system and life prediction of batteries
- To gain knowledge on traction batteries and miscellaneous applications of batteries

	Course Outcomes The Student will be able to	Cognitive Level	Weightage of COs in End Semester Examination
CO1	Apply the various parameters of battery and battery pack	Ар	40%
CO2	Analyze the suitable operational factors associated with battery systems.	An	20%
CO3	Analyze the functioning and use of energy storage systems and their charging/discharging.	An	20%
CO4	Analyze battery life management for proper functions and battery technology for traction	An	20%
CO5	Conduct investigation on predicting the battery life for electric vehicles as a member of a team/individual	An	Internal Assessment

UNIT I - INTRODUCTION TO BATTERIES (9)

Types of Batteries - Energy conversion in batteries - Battery components - Principle of operation - Electrode selection - Calculating battery cell voltage - Battery cell voltage and Nernst equation - Cell balancing - Electrolyte for batteries - Gibbs free energy and battery voltage - Theoretical battery capacity - Practical energy of a battery - Specific energy and power, Wireless charging

UNIT II - OPERATIONAL FACTORS OF BATTERY SYSTEMS (9)

Performance parameters - Battery voltage -Secondary battery systems - Battery limiting factors - Battery current modes of discharge - Discharge current effect on voltage - Discharge current effect on capacity – SOC & SOH -The effect of temperature on battery performance - Self discharge - Calendar and Cycle Life - Internal resistance - safety - Battery selection – Battery testing.

UNIT III - LITHIUM-ION BATTERIES (9)

Introduction - Principle of operation-Types of Lithium-Ion batteries - Cell components and fabrication - Basics of Cell and battery pack design - Failure modes -Charge process - Discharge process - Electrolyte - State of charge (SOC) - Capacity - Cycle life - Self discharge. Applications: Telecommunications and UPS, solar and wind energy storage. Physical and Chemical reactions during charging and discharging

UNIT IV - IV BATTERY MANAGEMENT AND LIFE PREDICTION (9)

Definitions: Battery management and battery life prediction – Roll of BMS - Monitoring & measuring, SOH - Battery management functions: Charge management, discharge management, safety management and smart battery system - Battery thermal management – Thermal run away - Life Prediction, Recycling of EV Battery, Current trends in battery safety, Case studies

Course Objective:

UNIT V - TRACTION BATTERIES

(9)

Introduction to electric vehicles and hybrid electric vehicles - Battery technology for traction: Lead Acid, Nickel Cadmium, Nickel Metal Hydride, Lithium Ion, Lithium Polymer Batteries, Sodium Nickel Chloride Battery. Miscellaneous applications of batteries: Tracking Systems, Toll Collection, Oil Drilling, Car Accessories, Oceanography.

TOTAL (L:45) = 45 PERIODS

TEXT BOOKS:

- Davide Andrea , Battery Management Systems for Large Lithium-Ion Battery Packs, Artech House Publishers, London, First ed., 2010.
- M. Broussely, G. Pistoia, Industrial Applications of Batteries From Cars to Aerospace and Energy Storage, Elsevier Publishers, The Netherlands, First ed., 2007.

REFERENCES:

- 1. Vladimir S. Bagotsky, Alexander M. Skundin, Yurij M. Volfkovich, Electrochemical power sources: batteries, fuel cells, and super capacitors, John Wiley & Sons, Inc., Hoboken, New Jersey, First ed., 2015.
- 2. Slobodan Petrovic, Battery Technology Crash Course A Concise Introduction, Springer Nature Switzerland AG, First ed., 2021.
- 3. Kiehne, H.A. Battery Technology Handbook, Dekker Publishers, New York, Second Revised ed., 2007.
- 4. Bruno Scrosati, Jürgen Garche, and Werner Tillmetz, "Advances in Battery Technologies for Electric Vehicles", 1st Edition, Woodhead Publishing, UK, 2015
- Valer Pop , Henk Jan Bergveld , Dmitry Danilov , Paul P. L. Regtien , Peter H. L. Notten, "Battery Management Systems", Springer, 2008

Mapping of COs with POs / PSOs **PSOs POs COs** 1 2 3 5 7 10 11 12 2 4 6 1 3 2 3 3 3 4 3 2 5 1 2 CO 3 2 2 3 1 (W.A)



22MEM06 AI AND IOT FOR EV | L | T | P | C | | 3 | 0 | 0 | 3

PREREQUISITE:

- To introduce the fundamentals of IoT
- To introduce learner about AI and its fundamentals

Course Objective:

- To impart the knowledge on AI and IoT applications in battery
- To gain knowledge on AI in EV design
- To gain knowledge on recent case studies

	Course Outcomes The Student will be able to	Cognitive Level	Weightage of COs in End Semester Examination
CO1	Apply the concepts of IoT in electric vechicle applications	Ар	40
CO2	Develop a basic AI system, to solve a specific problem based on their preferences	Ар	20
CO3	Develop a simple AI-based application, such as a basic chatbot, that can interact with users and perform tasks based on predefined rules or machine learning models	An	20
CO4	Analyze the adaptiveness of Al and IoT technologies for varying power demands, charging speeds, and infrastructure limitations.	An	20
CO5	Engage in an independent study as a member of teams / individual and make effective oral presentation in current EV technology	Ар	Internal Assessment

UNIT I - INTRODUCTION TO INTERNET OF THINGS

(9)

Characteristics of IoT, Physical and logical design of IoT - IoT enabling technologies - Wireless sensor networks - Cloud computing - Big data analytics - Communication protocols - Embedded systems - Functional blocks - Communication models and APIS - IoT levels and deployment templates - Overview of microcontroller, sensors and actuators – ESP and Node MCU.

UNIT II - BASICS OF ARTIFICIAL INTELLIGENCE

(9)

Introduction to AI – Agents and Environments – Concept of rationality – Nature of environments – Structure of agents – Problem solving agents – Search algorithms – Uninformed search strategies – Data management and Data Munging.

UNIT III - AI AND IOT APPLICATIONS IN BATTERY

(9)

Al and IoT-Based Battery Management System for Electric and Hybrid Electric Vehicles- Monitoring of charging in industrial, commercial, and residential scenarios - health and temperature monitoring, monitoring of key parameters: voltage, current, temperature of battery – Monitoring of individual cells/group of cells.

UNIT IV - APPLICATIONS OF AI IN EV DESIGN AND POWER SUPPLY

(9)

Al in EV manufacturing, Al in electric vehicle design, modeling and optimization - Self driving EV Controlled with Al - advantages and limitations - Al in power supply management and life cycle assessment, CRISP - DM Method – EV computing system.

UNIT V - CASE STUDIES

(9)

Bosch – Google (Waymo) - Tesla - Autopilot – Audi - Jaguar - Land Rover - Toyota Guardian – FLIR.

TEXT BOOKS:

- 1. S. Angalaeswari, T. Deepa, L. Ashok Kumar, "Artificial Intelligence Applications in Battery Management Systems and Routing Problems in Electric Vehicles", IGS Global Publisher, 2023.
- 2. A. Chitra, P. Sanjeevikumar, Jens Bo Holm-Nielsen, S. Himavath, "Artificial Intelligent Techniques for Electric and Hybrid Electric Vehicles", Wiley online library, 2020.

- 1. Stuart Russel and Peter Norvig, "Artificial Intelligence: A Modern Approach", 4th ed., Pearson Education, 2020.
- 2. Sudip Misra, Anandarup, Mukherjee, Arijit Roy, "Introduction to IoT", Cambridge University Press, 1st ed., 2022.
- 3. Arun MR, "Fundamentals of IoT", Notion press, 2022.
- 4. https://link.springer.com/book/10.1007/978-981-19-2184-1.
- 5. https://www.researchgate.net/publication/361251263 Al and ML Powered IoT Applications for Energy Management in Electric Vehicles.

СО		POs										PSOs		
	1	2	3	4	5	6	7	8	9	10	11	12	1	2
1	3													
2	3													
3		3	2											
4		3												
5						1			1	2		2		
CO (W.A)	3	3	2			1			1	2		2		



22MEM07 AUTONOMOUS VEHICLES L T P C 3 0 0 3

PREREQUISITE: Nil

Course Objective:

- To introduce the automated driving
- To know about the advanced driver assistance systems
- To learn and understand automated driving technologies
- To impart the knowledge of social and human issues
- To learn and under the various case study

	Course Outcomes The Student will be able to	Cognitive Level	Weightage of COs in End Semester Examination
CO1	Familiarize with the concepts of automated driving and advanced driver assistance systems.	Ар	40%
CO2	Predict practical issues of autonomous vehicles through the analysis of various case studies.	An	20%
CO3	Analyze the effectiveness and challenges of current automated driving technologies and advanced driver assistance systems.	Ар	20%
CO4	Develop innovative automated driving technologies.	An	20%
CO5	Conduct investigation on autonomous vehicles while working as a member of a team/individual	Ар	Internal Assessment

UNIT I - AUTOMATED DRIVING

(9)

Introduction to ADV - Safety - Vehicle and its occupants – IMI TechSafe, Regulation and Safety aspects of AV, Levels of automation

UNIT II - ADVANCED DRIVER ASSISTANCE SYSTEMS

(9)

Introduction to ADAS - Example Systems - Adaptive Cruise control - Obstacle Avoidance Radar - Basic reversing aid - Radar - Stereo Video Camera - Rear Radar - Functional Safety and Risk.

UNIT III - AUTOMATED DRIVING TECHNOLOGIES

(9

Introduction - Road to Autonomy – Perception - Lidar Operation - Sensor Positioning - Automated Driving System – Mapping -Other technologies – Connectivity – Communication for connected vehicles –V2X-Artificial Intelligence - Top-down and Bottom-up AI - Deep learning - End to End Machine Learning.

UNIT IV - SOCIAL AND HUMAN ISSUES

(9)

Introduction - Public reaction to CAVs – Insurance - Mobility as a Service - UK - European union – US – Japan and china, External people and property - Service and repair - Legal implications related to Autonomous vehicles, Challenges

UNIT V - CASE STUDIES

(9)

Nvidia – Bosch - Google (Waymo) - Tesla Autopilot – Nio, Xpeng, Arrival - Audi - Jaguar Land Rover – Toyota Guardian – FLIR - First sensor AG

TOTAL(L:45) = 45 PERIODS

TEXT BOOKS:

1. Tom Denton "Automated Driving and Driver Assistance Systems" 1st ed., Routledge, Taylor & Francis Group, United Kingdom, 2020.

- 1. Maurer, Markus, J. Christian Gerdes, Barbara Lenz, and Hermann Winner., "Autonomous driving: technical, legal and social aspects" Springer Nature, 2016.
- 2. Coppola, Pierluigi, and Domokos Esztergár-Kiss., "Autonomous Vehicles and Future Mobility", Elsevier, 2019.
- 3. Hussain T Mouftah, MelikeErol-kantarci and SameshSorour, "Connected and Autonomous Vehicles in Smart Cities" CRC Press, 1st ed., 2020.
- 4. Markus Maurer, J. Christian Gerdes, Barbara Lenz, Hermann Winner, "Autonomous Driving-Technical, Legal and Social Aspects", Springer, 2016.

	Mapping of COs with POs / PSOs													
	POs											PSOs		
COs	1	2	3	4	5	6	7	8	9	10	11	12	1	2
1	3													
2		3												
3		3	2											
4		2	3											
5						1			2	1		2		
CO (W.A)	3	2.6	2.5			1			2	1		2		



22MEM08 FUEL CELL TECHNOLOGY & SAFETY REGULATIONS L T P C 3 0 0 3

PREREQUISITE: NIL

Course Objective:

- To introduce the working of fuel cells and their types
- To provide knowledge on fuel cell components and their performance
- To impart the knowledge on fuel cell and other competing technologies
- To impart the knowledge of fuel cell applications in automotive field
- To teach the basics of safety regulations of EV

	Course Outcomes The Student will be able to	Cognitive Level	Weightage of COs in End Semester Examination
CO1	Interpret the thermodynamics, electrochemical kinetics and working of various types of fuel cells and their components along with fuels for various applications	Ар	40%
CO2	Analyze the impact of various components and parameters on the performance of fuel cell	An	20%
CO3	Analyze the effects of natural gas and hydrogen on SI engine, fuel cell and hybrid electric vehicle	An	20%
CO4	Employ the safety regulations of EV and FCEV for various applications	Ар	20%
CO5	Engage in independent study as a member of team and perform the simulation of the FCEV model using software	Ар	Internal Assessment

UNIT I - INTRODUCTION TO FUEL CELLS

(9)

Introduction, Introduction – working and types of fuel cell – low, medium and high temperature fuel cell, liquid and methanol types, proton exchange membrane fuel cell - hydrogen types – thermodynamics and electrochemical kinetics of fuel cells.

UNIT II - FUEL CELL COMPONENTS AND THEIR IMPACT ON PERFORMANCE

(9)

Membrane electrode assembly components, bi-polar plates, humidifiers and cooling plates – current collectors - Fuel cell performance characteristics – current/voltage, voltage efficiency and power density, ohmic resistance, kinetic performance, mass transfer effects, Basics of water and thermal managements.

UNIT III - FUEL CELL ANALYSIS

(9)

Introduction - Modelling of FCEV - Applications to fuel cell and other competing technologies on vehicles - SI engine fueled by natural gas and hydrogen and hybrid electric vehicle.

UNIT IV - FUEL CELLS FOR AUTOMOTIVE APPLICATIONS

(9)

Fuel cells for automotive applications – technology advances in fuel cell vehicle systems- onboard hydrogen generation – liquid and compressed hydrogen – metal hydrides, fuel cell control system- road map to market applications.

UNIT V - SAFETY REGULATIONS OF EV AND FCEV

(9)

Introduction - EV Policy measures – ARAI standard and Regulations for EV, Electric Power Train Vehicles-Construction and Functional Safety Requirements, Electric Vehicle Charging Safety Guidelines, Charging Infrastructure for Electric Vehicles (EV), Safety Regulations of FCEV, European regulations.

TOTAL (L:45) = 45 PERIODS

TEXT BOOKS:

- 1. Frano Barbir, "PEM Fuel Cells: Theory and practice", Elsevier Academic Press, USA, 2005
- 2. Matthew M. Mench, "Fuel Cell Engines", John Wiley & Sons, 2008

- 1. Andrew L. Dicks, David A. J. Rand, "Fuel Cell Systems Explained" 3rd Ed., Wiley 2018
- 2. Pasquale Corbo, Fortunato Migliardini, Ottorino Veneri, "Hydrogen Fuel Cells for Road Vehicles Green Energy and Technology (GREEN)", Springer, 2011
- 3. Gregor Hoogers, "Fuel Cell Technology Handbook" CRC Press, 2003
- 4. https://e-vehicleinfo.com/electric-vehicles-in-india-arai-standards-and-regulation/
- 5. https://powermin.gov.in/en/content/electric-vehicle
- 6. Viswanathan B, Aulice Scibioh M, "Fuel Cells Principles and Applications", Universities Press, 2013

Mapping of COs with POs / PSOs														
COs	POs												PSOs	
	1	2	3	4	5	6	7	8	9	10	11	12	1	2
1	3													
2		3												
3		3												
4	2													
5						1			2	1		2		
CO (W.A)	2.5	3				1			2	1		2		

